Volume 9

Pages 1202 - 1384

UNITED STATES DISTRICT COURT

NORTHERN DISTRICT OF CALIFORNIA

)

)
)

) )

)

Before The Honorable Vince Chhabria, Judge

EDWARD HARDEMAN,

Plaintiff,

VS.

NO. C 16-00525 VC

MONSANTO COMPANY,

Defendant.

San Francisco, California Wednesday, March 6, 2019

## TRANSCRIPT OF PROCEEDINGS

## **APPEARANCES**:

For Plaintiff:

ANDRUS WAGSTAFF PC 7171 W. Alaska Drive Lakewood, Colorado 80226 BY: AIMEE H. WAGSTAFF, ATTORNEY AT LAW DAVID J. WOOL, ATTORNEY AT LAW

MOORE LAW GROUP 1473 South 4th Street Louisville, Kentucky 40208 BY: JENNIFER MOORE, ATTORNEY AT LAW

(APPEARANCES CONTINUED ON FOLLOWING PAGE)

REPORTED BY: Marla F. Knox, RPR, CRR Jo Ann Bryce, CSR No. 3321, RMR, CRR, FCRR Official Reporters

1	APPEARANCES :	(CONTIN	UED)
2	For Defendant	:	
3			WILKINSON WALSH ESKOVITZ LLP 2001 M Street, NW - 10th Floor
4 5		BY:	Washington, D.C. 20036 BRIAN L. STEKLOFF, ATTORNEY AT LAW RAKESH N. KILARU, ATTORNEY AT LAW
6			TAMARRA MATTHEWS JOHNSON, ATTORNEY AT LAW JULIE RUBENSTEIN, ATTORNEY AT LAW
7			CALI COPE-KASTEN, ATTORNEY AT LAW
8			
9			
10			
11			
12			
13			
14			
15			
16			
17			
18			
19			
20			
21			
22			
23			
24			
25			

1	INDEX		
2	Wednesday, March 6, 2019 - Volume 9		
3	PLAINTIFF'S WITNESSES	PAGE	VOL.
4	WEISENBURGER, DENNIS (RECALLED)	1005	0
5	Direct Examination resumed by Ms. Moore	1205 1205	
6	Redirect Examination by Ms. Moore	1220 1336	9
7		1369	9
8	<b>REEVES, WILLIAM</b> By Video Testimony (not reported)	1374	9
9			
10			
11			
12			
13			
14			
15			
16			
17			
18			
19			
20			
21			
22			
23			
24			
25			

1	Wednesday - March 6, 2019 8:56 a.m.
2	PROCEEDINGS
3	
4	(Proceedings were heard in the presence of the jury:)
5	THE COURT: Good morning, everyone. We are ready to
6	resume with Dr. Weisenburger.
7	MS. MOORE: Thank you, Your Honor.
8	DENNIS WEISENBURGER,
9	called as a witness for the Plaintiff, having been previously
10	duly sworn, testified further as follows:
11	DIRECT EXAMINATION (resumed)
12	BY MS. MOORE
13	Q. Good morning, Dr. Weisenburger.
14	A. Good morning.
15	Q. I'm going to pick up where we left off yesterday; and I
16	think before we adjourned, we were about to go to the last
17	article that you wanted to highlight to the jury. And if you
18	could, turn to tab 1599 in your binder.
19	MS. MOORE: Permission to publish.
20	MR. STEKLOFF: No objection, Your Honor.
21	THE COURT: Go ahead.
22	MS. MOORE: Thank you.
23	Q. And if you can tell the ladies and gentlemen of the jury,
24	Dr. Weisenburger, what this article is. It is titled "The
25	Effect of Antiviral Therapy on T14;18 Translocation and

1	Immunoglobulin Gene Rearrangement in Patients with Chronic
2	Hep C Virus Infection."
3	A. Yes. So this is a study of patients with chronic
4	hepatitis C infection, some of whom were treated with antiviral
5	therapies and some of them who weren't. So there is a treated
6	group and a non-treated group or a control group, and some
7	patients with chronic active hepatitis C viral infection have
8	abnormal cells B cells in their blood. Some of them are
9	clonal. They have this what we call immunoglobulin gene
10	rearrangement.
11	Q. What is clonal?
12	A. Clonal means they all come from one cell, so they are
13	they are descendants or they are I don't know children of
14	one cell. So they all look the same, okay. And some of them
15	have another abnormality called the T14;18 translocation. So
16	we have known this for a long time. We see the abnormal clonal
17	B cells in the blood of some patients with hepatitis C
18	infection, okay.
19	And it has been postulated that these cells are the ones
20	that are sort of like pre-lymphoma cells; that they are on
21	their way to becoming lymphoma cells, but they are not yet true
22	lymphoma cells. So they have some genetic abnormalities, but
23	they don't have all the abnormalities they need to become
24	malignant, sort of premalignant cells. So they are circulating
25	in the blood of some patients with hepatitis C viral infection.

1 Q. And what about this study that you wanted to point out to 2 the jury? So, yes, in this study they had two groups of patients. 3 Α. They had one group of patients with chronic active hepatitis C 4 5 where they found some of those cells in the blood, okay. And they wanted to see what happened to those cells when they 6 treated the patient with antiviral therapies, did the cells 7 stay there or did they go away. And then they had a control 8 group that weren't treated, so they could see what happened to 9 those cells in the control group. So there is one table which 10 11 shows all of the data very nicely. 12 0. I think we have that blown up. 13 MS. MOORE: Mr. Wolfe, it is table 3 which is on 14 page 1557 of the study. 15 BY MS. MOORE Dr. Weisenburger, if you want to come down, we have got a 16 Q. 17 blowup, if that's helpful. 18 Α. Okay. 19 So this is a table that shows the treated groups. There 20 were 15 people in the treated group, and there were 14 people in the non-treated group. And when they looked at the treated 21 22 group, there were nine patients with this immunoglobulin gene 23 rearrangement, which they call IGH positive. So it had this 24 gene rearrangement. So 9 of the 15 patients had this 25 abnormality, okay.

1 And after treatment, seven of the nine lost the abnormal 2 cells, okay. And six of the seven were ones that had a complete virologic response. So what this says is a complete 3 virologic response, not only does it get rid of the virus; but 4 5 it gets rid of the abnormal cells that are there because of the virus because these cells need the virus to proliferate and 6 exist. So once the virus is gone, the cells die off, okay. 7 Now, there was one patient who had a partial response to 8 the treatment and the cells went away, okay. And then there 9 were the two other patients who had -- who had partial 10 11 responses to the treatment but the cells didn't go away. So the story here is that, you know, if you have a complete 12 13 virologic response like Mr. Hardeman had, if he had these 14 abnormal cells in his blood, they would have gone away, okay. 15 Here is the control group for the same patients. So they 16 had eight patients with the same immunoglobulin gene 17 rearrangement abnormality. And, of course, these patients weren't treated, so it was only lost in one of the patients, 18 19 and that was probably just a spontaneous loss, okay. Sometimes the cells they -- sometimes they increase and sometimes they 20 decrease, and sometimes you can detect them and sometimes you 21 But in the other seven patients they persisted, okay. 22 can't. 23 So what this says is that if you treat, the cells go away. Ιf you don't treat, the cells persist, okay. 24

25

And that's why these people are at increased risk for

1 non-Hodgkin's lymphoma and these people are not, okay. And the 2 story is the same for the cells that had this 14;18 translocation. Again, if they weren't treated, there were six 3 patients, six of the 14 patients who had these cells. If they 4 weren't treated, they only went away on one patient, probably 5 again spontaneously as they go up and down. They couldn't 6 detect them. But the other five continued to have the abnormal 7 cells. 8

But if you look at the group that was treated, seven of 9 the 15 patients had these abnormal cells with this 10 translocation. And actually, it went away in six of the cells, 11 okay -- six of the patients. And here it says five, but 12 13 actually if you look at the data on table 2, all six of the 14 patients who had a complete virologic response, the cells went 15 away, okay. And there was one patient who still had the cells, 16 and that patient didn't have a complete virologic response.

So what the data says in this study -- and there is a 17 second study too -- which I'm not going to show you the data, 18 19 but it shows very similar results -- that if you are treated -if you have chronic active hepatitis C and you are treated with 20 antivirals and you get a complete virologic response, then the 21 virus goes away and you are cured. And not only that, the 22 abnormal cells that were there also go away because they depend 23 on the virus to go and proliferate. So they won't live if the 24 virus isn't there; and this, I think, study shows that very 25

1	nicely.
2	${f Q}$ . Let me ask you how that applies to Mr. Hardeman then.
3	Yesterday we had the flip chart. I guess I should write hep B
4	and hep C up here. I didn't do that yesterday.
5	Okay. So you talked yesterday about the rapid response
6	that Mr. Hardeman had within 12 weeks and then he was cured.
7	Is he still considered cured today of hepatitis C?
8	A. As far as I know, yes. The last time he was tested the
9	virus was negative in the blood.
10	Q. So once he was cured in 2006 of hep C, what happened to
11	any abnormal cells he may have had, based on the data here?
12	A. Well
13	MR. STEKLOFF: Objection, Your Honor.
14	THE COURT: Overruled.
15	THE WITNESS: So they would have disappeared just,
16	like they did in the study, okay. They would be gone because
17	the abnormal cells depend on the presence of the virus. When
18	the virus is not there, the cells are not stimulated. They are
19	not infected and they die off, okay.
20	BY MS. MOORE
21	Q. So when someone has active hepatitis C when it is
22	active, what happens to the cells?
23	A. Well, what happens is the cells develop some genetic
24	damage like these cells, and eventually they get enough genetic
25	damage to where they become a lymphoma cell, a cancer cell.

1	And so and so that didn't happen in Mr. Hardeman, even
2	though he had been exposed to he had had this chronic viral
3	infection for almost 40 years. You know, so if he was going to
4	get the lymphoma, he should have got it while he had that
5	chronic infection, not nine years after he was cured of the
6	infection.
7	${f Q}$ . And so in your opinion, Dr. Weisenburger, based on your
8	experience and your review of the literature, in Mr. Hardeman's
9	case then once he was cured in 2006, if he had any damaged
10	cells or abnormal cells as you called it, then what happened in
11	2006 to those cells?
12	A. Those cells would have died off during the antiviral
13	treatment.
14	Q. I guess I want to go back because you said that he had the
15	active virus, likely he had it for 40 years. Are you saying to
16	the jury that even though he had this active virus for 40
17	years, that any damage to those cells would have just gone away
18	once he had treatment?
19	A. Well, that's what the data shows; that the abnormal
20	cells the genetically abnormal cells which depend on the
21	presence of the virus, they go away. They die off once the
22	virus is gone from the system.
23	<b>Q.</b> All right. Now, are we ready to go to the differential,
24	back to that or is there anything else about
25	A. No. I think we made our point.

1	Q. All right. Let me switch places with you.
2	Let me pull up what you were working on yesterday and go
3	back to your process, Dr. Weisenburger. And when I think
4	you were talking yesterday about you had ruled ruled in four
5	different risk factors for Mr. Hardeman, right?
6	A. Right.
7	Q. And now based on yesterday you spent a lot of time on
8	this data about hepatitis C and hepatitis B. Can you tell the
9	jury then what conclusions that you drew from your review of
10	the literature and review of Mr. Hardeman's medical records in
11	your experience within the field for over 40 years?
12	A. So when you look at the potential risk factors for
13	Mr. Hardeman, we had Roundup, you remember. He had lots of
14	exposure to Roundup. He was overweight, which gives him a risk
15	of maybe 30 percent. And then he had this history of infection
16	with hepatitis C, and he probably had infection with
17	hepatitis B in the past because he was immune to it. We don't
18	know whether it was active infection or whether he just
19	recovered from it without much damage, okay.
20	And based on what I have told you and the studies I showed
21	you yesterday, it's my opinion that after he was cured from the

23 lymphoma, okay. You remember the curves all went back to the24 normal background level after treatment.

hepatitis C, he was no longer at risk for non-Hodgkin's

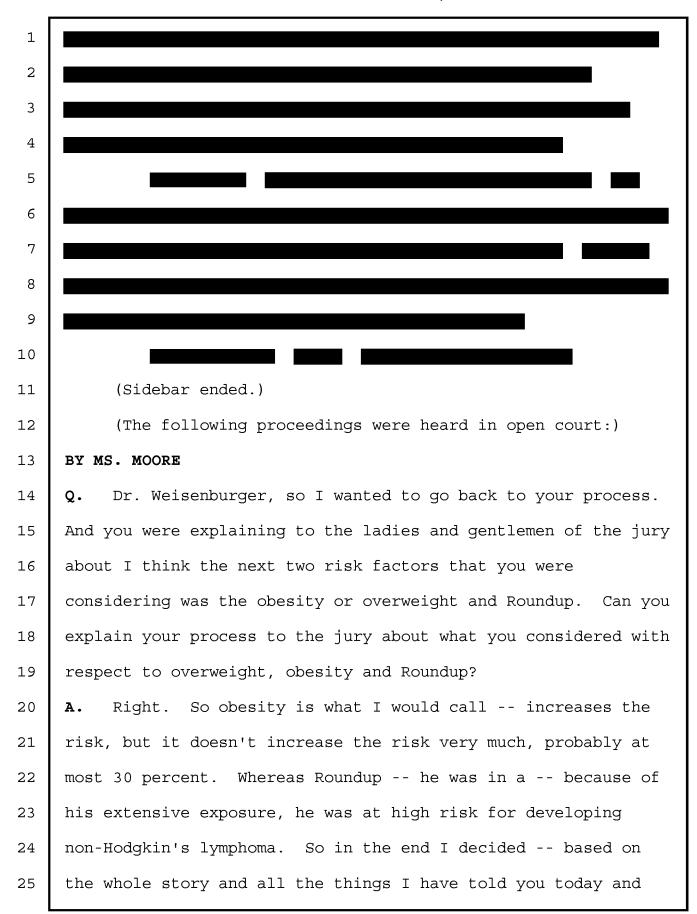
22

25

And the same is true for hepatitis B because he was -- he

S	ΙI	)E]	ЗA	R
---	----	-----	----	---

has been immune to hepatitis B all along throughout his entire 1 2 nine or ten years up to the time he developed lymphoma, and he never had active infection. He was immune to hepatitis B, so 3 the hepatitis B would not cause his non-Hodqkin's lymphoma 4 5 either. So basically I eliminated those two because I don't 6 believe that they could have caused his non-Hodgkin's lymphoma. 7 So then it leaves it between Roundup and obesity, and we know 8 that Roundup gives an -- people with high exposure to Roundup 9 have a significantly increased risk for non-Hodgkin's lymphoma 10 11 of at least twofold, okay. MR. STEKLOFF: Objection, Your Honor. 12 13 THE COURT: Sustained. 14 THE WITNESS: I didn't write that, okay. 15 But they have an increased risk, a significant increased 16 risk. The risk with people who are overweight is a very small 17 risk, okay. Why don't you take that chart down and 18 THE COURT: 19 provide the rest of your analysis from the stand just verbally, 20 okay? 21 MR. STEKLOFF: Your Honor, may we approach? THE COURT: 22 Sure. 23 (The following proceedings were heard at the sidebar:) 24 25



_	
1	all the information I have read and all of my experience
2	that that the obesity or the overweight was a minor risk
3	factor, and the substantial risk factor in the case of
4	Mr. Hardeman was the extensive exposure to Roundup.
5	${\tt Q}$ . And, Dr. Weisenburger, is there any kind of test that one
6	can do to determine the cause of non-Hodgkin's lymphoma, or is
7	this based on your experience and your review of the
8	literature?
9	A. Well, there is no real medical test you can do. I mean,
10	when I look at the slides, I can see the non-Hodgkin's
11	lymphoma, but I can't really say from looking at the slides
12	that it was caused by Roundup or even by any other cause.
13	Q. And as a pathologist, one of the things you do in your
14	role as a pathologist is look at slides, the tissue that is
15	taken from the patient; is that right?
16	A. Yes.
17	Q. And what when a pathologist is looking at tissue
18	slides, what is the main purpose of the pathologist doing that?
19	<b>A.</b> Well, the main purpose is to make a diagnosis so that the
20	clinical doctors know how to treat the patient, okay. So we
21	tell them what the disease is. In this case non-Hodgkin's
22	lymphoma. And then they know how to treat the patient, okay.
23	And sometimes we try to find a cause when there is a
24	possibility. So I mean, one of the things that was done in
25	Mr. Hardeman is that they did a stain for Epstein-Barr virus,

1 which is one of the viruses we know causes non-Hodgkin's 2 lymphoma, and that stain was negative. So they were trying to see is Mr. Hardeman's non-Hodgkin's lymphoma was due to 3 Epstein-Barr virus infection, and in this case the answer was 4 5 no. So sometimes we do -- we have the ability to look for 6 causes, particularly infections, where we can do stains or 7 other tests to determine whether there is a cause; but in most 8 cases we can give the diagnosis but we can't give the cause. 9 And can someone look at Mr. Hardeman's tissue slides and 10 Q.

say whether Roundup caused non-Hodgkin's lymphoma?

12 **A.** No.

11

Q. And did you review the pathologist report in this case?
A. Yes, I did. I reviewed the pathologist report. I read it carefully. I looked at all the different tests and stains that he did. And it seemed to all fit together. And, you know, so I didn't have anything -- any reason to doubt the diagnosis of the pathologist -- Mr. Hardeman's pathologist.

19 Q. At the time you rendered your expert report in this case, 20 had you had an opportunity to review all of the tissue slides 21 for Mr. Hardeman?

A. Well, I did review some slides. So I did review the slides on the bone marrow, which did not show any evidence of lymphoma. And I did review the slides from the first needle aspiration, which just showed necrotic tissue, probably a 1 necrotic tumor; but you couldn't know what kind of tumor it 2 was.

Q. And when you say "necrotic," what does that mean?
A. Well, the tissue was dead. So the tissue was dead. And sometimes when tumors grow fast, some of the tissue just dies because it doesn't have enough blood supply, okay. So that biopsy that I looked at was not diagnostic. It just showed dead tumor cells, probably, okay.

And so then they did a third biopsy, and we tried to get 9 that biopsy before I wrote my report; but it was unavailable. 10 And so, you know, I had a deadline for writing my report. So I 11 wrote my report relying on the information from the original 12 13 pathologists who looked at the case, and we continued to try to 14 get the slides, and eventually we did a few weeks ago. And I 15 reviewed the slides and all the stains. And I agree with the 16 diagnosis of diffuse large B-cell lymphoma, which I don't think is -- is an issue in this case. 17

18 Q. And did reviewing the tissue slides in any way change your 19 opinion in this case?

20 21 22

23

3

4

5

6

7

8

MR. STEKLOFF: Objection, Your Honor.

THE COURT: Overruled.

THE WITNESS: No.

BY MS. MOORE

Q. Now, going back to the differential, I noticed that youdidn't list in that first column on the known risk factors for

1 non-Hodgkin's lymphoma something called "idiopathic." Can you 2 tell the jury what idiopathic is and why you didn't have that on your list? 3 Well, idiopathic is a big word that means we don't know 4 Α. 5 what caused the lymphoma, okay. So it means -- it is -basically what it means, we don't know what caused the 6 So -- and that is true in many cases of lymphoma, we 7 lymphoma. don't know what the cause is. After we go through the complete 8 list of risk factors and known causes, the patient doesn't have 9 any of those. And so we ended up saying, Well, we don't know 10 11 what caused the lymphoma. But that is not the case here in Mr. Hardeman because he 12 13 has one substantial risk factor that I think -- that in the 14 end, when you go through the list, it makes more sense to say, 15 Well, gee, if he has the lymphoma and he has a risk factor and 16 it is a substantial risk factor, that must be the cause more 17 likely than not. 18 I mean, it would be -- it wouldn't be logical to say, 19 Well, we know he has the substantial risk factor, but we really 20 don't know what caused his non-Hodgkin's lymphoma. That wouldn't really make sense, right. It wouldn't really make 21 22 sense.

Q. Well -- and the jury has heard from Monsanto's attorney in opening that, you know, most cases of NHL, the cause is listed as unknown. Why didn't you just say you don't know the cause

1	like in these other cases of NHL here for Mr. Hardeman?
2	A. Because we identified a cause.
3	Q. And that cause?
4	A. The cause is Roundup. More likely than not it is Roundup.
5	<b>Q.</b> And, Dr. Weisenburger, based on your 40 years of
6	investigating and researching the causes of non-Hodgkin's
7	lymphoma, your extensive literature review, your review of all
8	the data, your own publications I think there is over 40
9	about the causes of non-Hodgkin's lymphoma your review of
10	the medical records and your interview of Mr. Hardeman, please
11	tell the jury your opinion within a reasonable degree of
12	medical certainty what is the substantial factor in causing
13	Mr. Hardeman's non-Hodgkin's lymphoma.
14	A. I think it is Roundup.
15	<b>Q.</b> Do you have any doubt as to your opinion that Roundup was
16	a substantial factor in causing Mr. Hardeman's non-Hodgkin's
17	lymphoma?
18	A. No.
19	MS. MOORE: Thank you, Dr. Weisenburger. I pass the
20	witness at this point.
21	THE COURT: Okay.
22	MR. STEKLOFF: I'm going to pass out some materials,
23	Your Honor.
24	
25	

1	CROSS-EXAMINATION
2	BY MR. STEKLOFF
3	Q. Good morning, Dr. Weisenburger.
4	A. Good morning.
5	Q. I want to read something that you told the jury yesterday
6	about this differential that we just finished walking through,
7	okay. You said, So the methodology for doing this is the same
8	methodology we use when we are diagnosing and treating patients
9	in the hospital or the clinic.
10	Do you remember telling the jury that?
11	A. Yes, it's the same methodology.
12	${f Q}$ . Okay. And then right now, I tried to write this down, you
13	said in talking about idiopathic, you said part of what
14	you said was, It is only idiopathic after we go through the
15	complete list of risk factors and known causes.
16	Do you remember just saying that two minutes ago?
17	A. Yes, if you go through all the known causes and you don't
18	find a cause, then by definition you don't know what caused it;
19	and you call it idiopathic.
20	<b>Q.</b> Okay. So you are suggesting to the jury that this
21	differential process that you go through is the same thing that
22	you do at the hospital, at City of Hope and at the University
23	of Nebraska; right?
24	A. Yes.
25	${f Q}$ . Okay. Well, isn't it true, Dr. Weisenburger, that in your

1	40 years of caring for patients for non-Hodgkin's lymphoma, you
2	have never used this differential method to determine the cause
3	of a patient's non-Hodgkin's lymphoma?
4	A. Well, it's true because pathologists don't the job of
5	the pathologist is not to go through this list. The job of the
6	pathologist is to look at the slides and to do stains or other
7	tests that might help, but we don't interview the patients. We
8	don't review all of their laboratory results. So that's the
9	job of the clinician, okay. That's the job of the clinician,
10	not the job of the pathologist.
11	Q. And you are not an oncologist, right?
12	A. I'm not.
13	${f Q}$ . Okay. But you are the expert that is here to testify
14	about the specific cause of Mr. Hardeman's non-Hodgkin's
15	lymphoma; right?
16	A. Yes.
17	${f Q}$ . And you have never used the method that you just used to
18	do that for non-Hodgkin's lymphoma patients in your 40 years of
19	treating patients, right?
20	A. I have not used that precise method. I have used the same
21	method when I was taking care of patients back during my
22	internship. This is the method we would use. A patient comes
23	in with a diagnosis of lymphoma of pneumonia, and you go
24	through all of the known causes of pneumonia and you do tests.
25	You try to find out what the cause is. And if you find a

1	cause, then you treat for that cause. If you don't find a
2	cause, then you do some empiric treatment. This is the
3	methodology that physicians use when they make a diagnosis in
4	patients. It is called differential diagnosis.
5	Q. Right. When they make diagnoses, correct?
6	A. Right.
7	${f Q}$ . Yeah. And my question is not about pneumonia. It is
8	about non-Hodgkin's lymphoma. I just want to be clear. Yes or
9	no, you have never used this method to determine the cause of a
10	non-Hodgkin's lymphoma patient's cancer, correct?
11	A. No, but I have done it in other cases where I have tried
12	to rule out causes. So, you know, I have done it I have
13	done it in other cases.
14	Q. But not to determine the cause of non-Hodgkin's lymphoma,
15	correct?
16	A. No, because it is not part of my practice.
17	Q. Okay. So let's talk about your practice a little bit.
18	You talked you spoke yesterday about the City of Hope
19	Hospital where you currently practice; right?
20	A. Yes.
21	Q. And you said that that's a cancer hospital that is
22	recognized by the National Cancer Institute; right?
23	A. Yes.
24	Q. And we can all agree it is an elite hospital in this
25	country for taking care of cancer patients, correct?

1	Α.	Yes.
2	Q.	Okay. And when you are there I think you said just a
3	few	months ago you stepped down as the chair of the pathology
4	grou	p, right?
5	A.	Yes.
6	Q.	When you were the chair for several years, you were
7	over	seeing 20 to 25 pathologists who work at this elite
8	hosp	ital, City of Hope, right?
9	A.	Yes.
10	Q.	You were also working on a daily basis with elite
11	onco	logists, correct?
12	A.	Yes.
13	Q.	And you were working with other doctors who were taking
14	care	of patients who had non-Hodgkin's lymphoma, right?
15	A.	Yes.
16	Q.	And we can also agree that every single day there are
17	pati	ents with non-Hodgkin's lymphoma at the City of Hope who
18	were	there for care and treatment, right?
19	A.	Yes.
20	Q.	And you and to be clear, you agree that oncologists
21	onco	logists are the ones who are responsible for the treatment
22	of n	on-Hodgkin's lymphoma; right?
23	A.	Yes.
24	Q.	And you agree that oncologists would want to know that
25	glyp	hosate or Roundup caused their patient's cancer if that

1	were true, right?
2	A. Well, I think they would want to know if, in fact, we knew
3	that.
4	Q. If a if a patient came in with non-Hodgkin's lymphoma
5	and it were true that Roundup or glyphosate caused his or her
6	cancer, the oncologist would want to know that, right?
7	A. Yes.
8	Q. Okay. And you, in your how many years have you been at
9	City of Hope, 12?
10	A. A little over six.
11	Q. Okay. A little over six.
12	In those six years you have never gone to a pathologist at
13	City of Hope and told him or her that you think that Roundup or
14	glyphosate causes cancer, correct?
15	A. To a pathologist, no, I have never told it to another
16	pathologist.
17	${f Q}$ . Okay. And you have never gone to an oncologist at City of
18	Hope, who is taking care of patients with NHL every single day,
19	and told him or her that you that think Roundup or glyphosate
20	causes cancer, correct?
21	A. I haven't because it is not part of my practice. I have
22	published on it. You know, I was a coauthor on the De Roos
23	paper, the first De Roos paper, where we found glyphosate to
24	increase risk. And I'm actively involved in the NAPP study
25	where we looked at glyphosate and showed it was increased risk.

So the way academic physicians communicate is through the literature, by publishing so the rest of the world can know, okay.

But in my practice, I don't speak to patients with non-Hodgkin's lymphoma except in rare circumstances. So I wouldn't know which patients with non-Hodgkin's lymphoma might have been exposed to Roundup and which ones haven't, okay.

And frankly, the oncologists, they are more concerned with treating the patient than trying to understand what happened 5 or 10 or 15 years ago that might have caused it. So patients don't often even get asked about questions about pesticide use or Roundup use unless it is volunteered by the patient, okay. Q. And I agree that you have never told a patient, but we will come to patients in a moment. I want to focus on the doctors that you work with every day, okay.

Do you understand that's what I want to focus on right 7 now?

18 A. Yes, I have never told them because I don't interview
19 patients. I don't know which patients I have diagnosed have
20 exposure to Roundup. So how could I tell the doctor?
21 Q. You have never gone to a doctor and said, You should ask
22 your patient if he or she uses Roundup because it might help
23 you treat or care for them. You have never said that to an
24 oncologist, right?

A. I haven't, but I published it in -- I published it.

25

1

2

3

4

5

1	Q. We will talk about <i>De Roos</i> . You published <i>De Roos</i> , right?
2	A. Yes.
3	${f Q}$ . NAPP is not published. We will get to that in a moment,
4	right?
5	A. It will be soon.
6	Q. We will talk about that in a moment.
7	You have never gone to a pathologist and said, We should
8	really consider whether or not our patients are using Roundup
9	or glyphosate because I think it causes cancer?
10	A. No, but it is not part of our practice. It is not what we
11	do, okay. It is not part of my work. It is part of my
12	research.
13	${\tt Q}$ . Well, you agreed earlier that oncologists would want to
14	know what caused their patient's cancer if they could figure it
15	out, right?
16	A. Yes, it's true.
17	${f Q}$ . Now, you also were on something at the City of Hope called
18	the Committee of Chair; is that right?
19	A. Yes.
20	Q. That was all the chairs of different practice groups:
21	Oncology, pathology, radiology, other practice groups, right?
22	A. Yes.
23	Q. And those meetings you would have regular meetings,
24	correct?
25	A. Right.

1	Q. Including administrative meetings but also medical
2	scientific meetings, right?
3	A. No. Those were all administrative meetings. There really
4	wasn't any science presented at those meetings. Those are
5	meetings to manage the medical practice.
6	Q. And you never told any of the other chairs at those
7	meetings that you thought Roundup or glyphosate causes cancer,
8	right?
9	A. No, because it wouldn't have been appropriate. It was
10	they were administrative meetings. They weren't scientific
11	meetings. They weren't meetings about what causes cancer.
12	${f Q}$ . They were the meetings of the leaders of the practices at
13	the City of Hope, right?
14	A. Yes, and chairs.
15	Q. Including Dr. Levine, correct?
16	A. Yes, they organized the meeting.
17	Q. She was the chief medical officer, correct?
18	A. Yes.
19	Q. We will talk more about her later.
20	Now, you also mentioned yesterday that you were part of
21	these research groups, and I think you mentioned something
22	called InterLymph. Do you recall that?
23	A. Yes.
24	Q. And you described InterLymph as a group of epidemiologists
25	and other researchers who are trying to determine the cause of

1 lymphoma, correct? 2 Α. Yes. You have never at a meeting of InterLymph told the other 3 Q. epidemiologists or scientists that you think Roundup or 4 5 glyphosate causes cancer, correct? I probably discussed it with some of them, but the 6 Α. InterLymph -- the people -- the scientists in the InterLymph 7 who have done case control studies for the most part didn't ask 8 questions about pesticides and didn't ask questions about 9 10 So we never, in the InterLymph, did a pooling project Roundup. 11 because all the -- all the pertinent North American studies were put into the NAPP, okay. And there weren't other studies 12 13 from other countries that really focused on pesticides. So the 14 InterLymph hasn't published a paper on pesticides, but there 15 are lots of other papers out there. 16 But InterLymph is trying to determine the causes of Q. 17 lymphoma, right? 18 Α. Yes. 19 And you have never told the other epidemiologists or **Q**. 20 scientists associated with InterLymph that you think that 21 Roundup or glyphosate causes cancer? 22 Probably we have discussed it. I don't remember Α. specifically, but we probably have discussed it because we have 23 discussed multiple times about all the causes, including 24 25 pesticides. But the InterLymph didn't have the right data from

1	the studies that were done to really do an analysis to look at
2	Roundup. And the North American Canadian studies were already
3	analyzed in <i>De Roos</i> and in <i>McDuffie</i> and now in NAPP. So other
4	people were doing it, okay.
5	${f Q}$ . Dr. Weisenburger, you have some binders behind you, so if
6	you can look at the binder on the shelf that is labeled 3 of 3.
7	Do you see that?
8	A. Yes.
9	${f Q}$ . You have a transcript from November 26th, 2018. So it is
10	tab 5, first tab.
11	MR. STEKLOFF: Your Honor, I would like to read
12	page 20, lines 1 through 5.
13	THE COURT: Okay. One moment.
14	Any objection?
15	MS. MOORE: No objection, Your Honor.
16	THE COURT: Go ahead.
17	BY MR. STEKLOFF
18	Q. Dr. Weisenburger, you have previously testified before,
19	right?
20	A. Yes.
21	Q. Under oath, correct?
22	A. Yes.
23	Q. And so you were asked on November 26th, 2018 at page 20,
24	line 1 through 5 and just tell me if I have read this
25	correctly Have you ever gone to the epidemiologists and

1	other doctors associated with InterLymph and told them that you
2	believe that glyphosate is a cause of non-Hodgkin's lymphoma?
3	And your answer was No.
4	Correct?
5	A. I don't remember this case, John Adams versus Monsanto? I
6	never I was never involved in that case.
7	Q. Dr. Weisenburger, I'm just asking you if you if I read
8	that correctly. I mean, you can see on the first page of
9	this
10	A. This is a deposition on a John Adams versus Monsanto. I
11	have never testified in that case, so I don't know whose
12	whose testimony this is. If it's mine, I don't know what case
13	it came from.
14	Q. Have you ever heard of Gordon?
15	A. Gordon case, yes.
16	Q. And that's this deposition, okay.
17	A. Okay.
18	Q. And did I read the answer correctly?
19	Have you ever gone to the epidemiologists and other
20	doctors associated with InterLymph and told them that you
21	believe glyphosate is a cause of non-Hodgkin's lymphoma?
22	And your answer was one word, No.
23	Correct?
24	<b>A.</b> And part of that is because these people are studying in
25	the field. So they know about glyphosate. And if they are

# WEISENBURGER - CROSS / STEKLOFF

1	studying particularly if they are studying pesticides, okay.
2	If they are not studying pesticides, they might not know about
3	it. The only reason for me to do something like that would be
4	if somebody was designing a new study and they wanted to look
5	at pesticide use, then, you know, I would be happy to give them
6	advice and tell them the kinds of things that I would do if I
7	was designing a study, but there wasn't anybody during this
8	period of time that was designing a new study to look at
9	pesticide use. And so, you know, we never really discussed
10	glyphosate or other pesticides because the studies that they
11	had done had already been published and so there wasn't
12	anything more to do.
13	Q. Let's talk about another organization you are a part of.
14	It's called LLMPP. It is the Leukemia and Lymphoma Group
15	Research Group?
16	A. Yes. Leukemia Lymphoma Molecular Profiling Project, yes.
17	Q. And it also involves epidemiologists, other researchers,
18	other clinicians trying to deal with the causes of lymphoma,
19	correct?
20	A. No. That group is basically more of a basic science
21	group, so there are no epidemiologists in that group. We are
22	looking more at the biology of different types of lymphomas.
23	So we would never talk about this in that group.
24	Q. That's my question. You have never gone to that group and
25	told them that you think that Roundup or glyphosate is a cause

<ul> <li>A. There would have been no reason to do so because they are not doing that kind of research.</li> <li>Q. Now, you also attend meetings of doctors that get together, correct?</li> <li>A. Yes.</li> </ul>	re
4 Q. Now, you also attend meetings of doctors that get 5 together, correct?	
5 together, correct?	
6 <b>A.</b> Yes.	
7 Q. There are conferences basically?	
8 <b>A.</b> Yes.	
9 Q. So one of them, you are part of something called The	
10 American Society of Hematology, right?	
11 A. Right.	
12 Q. That brings hematologists, oncologists, pathologists	
13 around the country together to talk about medical and	
14 scientific issues, right?	
15 <b>A.</b> Yes.	
16 <b>Q.</b> And you have never presented at that conference your	
17 opinion that Roundup or glyphosate causes non-Hodgkin's	
18 lymphoma, correct?	
19 A. No. We we presented and published we presented ou	ır
20 research on glyphosate at other meetings. We didn't present	it
21 at this meeting.	
22 Q. You, yourself, have never presented at that meeting your	
23 opinion that Roundup or glyphosate causes non-Hodgkin's	
24 lymphoma, correct?	
25 A. I have not.	

1	
1	Q. You also have never told let's shift away from the
2	research groups you are a part of or meetings. You have never
3	told a patient that you think his or her Roundup was caused
4	by sorry, non-Hodgkin's lymphoma was caused by Roundup or
5	glyphosate, correct
6	A. No, but that's not part of my practice. I don't see
7	patients routinely. It would be a very unusual case where I
8	would go see a patient.
9	${f Q}$ . But it happens occasionally. It happened at the
10	University of Nebraska, right?
11	<b>A.</b> Once in a while, but I was going to ask them other things,
12	not ask them about pesticide use, okay.
13	${f Q}$ . And then you do write, when you look at the slides that
14	you talked about, you do write pathology reports, correct?
15	A. Yes.
16	${f Q}$ . And in a pathology report you have never written that the
17	cause of a patient's NHL was Roundup or glyphosate, correct?
18	A. That's because when you look at the slides, you can't know
19	what the cause is. So why would I it would be nonsensical
20	to try to do that.
21	Q. Well, you never made any effort to determine if a single
22	patient that you were diagnosing with non-Hodgkin's lymphoma
23	ever used Roundup in his or her life, right?
24	<b>A.</b> No, because it is not part of my practice, okay.
25	Q. So just to sum up, you have never told an oncologist that

1	you	believe Roundup or glyphosate causes non-Hodgkin's
2	lymp	homa, correct?
3	A.	That's correct.
4	Q.	You have never told a pathologist, correct?
5	A.	That's correct. There would be no reason to tell another
6	path	ologist.
7	Q.	You have never told the other chairs at the City of Hope,
8	corr	ect?
9	A.	There would be no reason to tell the other chairs, no.
10	Q.	You have never told the other members of InterLymph,
11	corr	ect?
12	A.	I'm sure we have discussed it at InterLymph. But as I
13	told	you, it wasn't a focus of InterLymph so we really
14	didn	't we really didn't spend much time talking about
15	pest	icides at InterLymph because we were looking at other
16	caus	es.
17	Q.	You have never told a patient, correct?
18	A.	It is not part of my practice, no.
19	Q.	And you have never written it down in a pathology report,
20	corr	ect?
21	A.	No, because I wouldn't know to write it down. It is not
22	part	of my practice.
23	Q.	Now, you mentioned the NAPP, the North American Pooled
24	Proj	ect, right?
25	A.	Yes.

1	Q. So I want to talk to you about the NAPP.
2	MR. STEKLOFF: Your Honor, may I just grab the easel?
3	THE COURT: Sure.
4	MR. STEKLOFF: Your Honor, is this okay?
5	THE COURT: Fine with me.
6	MR. STEKLOFF: Am I blocking anybody? Will everyone
7	see if I write on this?
8	BY MR. STEKLOFF
9	Q. Dr. Weisenburger, let's just explain to the jury again
10	what the North American Pooled Project is. That is that is
11	this poster or this abstract that you described yesterday to
12	the jury that combines the data from <i>De Roos</i> 2003 with
13	McDuffie, correct?
14	A. Yes, that's correct.
15	${f Q}$ . Okay. Now, that data that you showed yesterday, do you
16	recall, was from June 2015?
17	A. I think that's correct, yes.
18	MR. STEKLOFF: Actually, can I do you mind if I
19	just show remind the jury of the board that you displayed
20	yesterday about the NAPP?
21	MS. MOORE: That's fine.
22	BY MR. STEKLOFF
23	<b>Q.</b> Dr. Weisenburger, this is what you showed to the jury
24	yesterday about the NAPP, correct?
25	A. Yes.

1	Q. You showed one table about frequency, number of days per
2	year of glyphosate handling and NHL risks, right?
3	A. Yes.
4	Q. And this is from June 2015, correct?
5	A. Yes.
6	Q. And this was part of your explanation for what you
7	called dose response, right?
8	A. Yes.
9	Q. Your argument sorry, your opinion was that this data
10	supports your view that the more Roundup you use, the higher
11	your risk is, right?
12	A. Yes.
13	Q. I'm going to write down June 2015. And that is almost
14	four years ago, right?
15	A. Yes.
16	Q. And to be clear, this data today is still not published in
17	a peer-reviewed journal, correct?
18	A. It's it's not currently published, but hopefully it
19	will be shortly. It has been sent to the journal. It has been
20	reviewed. They have asked for revisions. The revisions are
21	currently being made, and it will be resubmitted and hopefully
22	accepted in the next month or two.
23	Q. Right. And the numbers are actually changing, right?
24	A. The numbers do change some because they do additional
25	analyses. They you know, epidemiologists, when they are

-	deine these studies that to de ell of the edinstructs so that
1	doing these studies, try to do all of the adjustments so that
2	the data that they are presenting is the truest representation
3	of the data, and so numbers do change.
4	Often in abstracts you are giving preliminary numbers, and
5	then you go back and reanalyze the data and the numbers change
6	a little bit. This is very common practice in epidemiology.
7	<b>Q.</b> Okay. So these numbers were preliminary; is that right?
8	A. They were the earliest iteration.
9	<b>Q.</b> And we have heard the jury has heard some testimony
10	about peer review, but the peer review process for an article
11	in a journal is an important one, right?
12	<b>A.</b> Yes, it is important it is important, sure.
13	Q. You just told us that doctors go to peer-reviewed
14	literature to understand medical and scientific issues, right?
15	A. Yes.
16	Q. And let's show the jury this June 2015 presentation beyond
17	what you showed them yesterday, okay?
18	A. Okay.
19	MR. STEKLOFF: Ms. Melen, may I please have the ELMO?
20	I'm going to display Trial Exhibit 899.
21	May I publish, Your Honor?
22	THE COURT: Go ahead.
23	BY MR. STEKLOFF
24	${f Q}_{{f \cdot}}$ So this is that overall presentation. This is the this
25	was this is the unpublished data, correct?

1	Α.	Yes.
2	Q.	When you told the jury yesterday that there is some sort
3	of p	eer-review process to be able to present this at a
4	conf	erence, that is different that is a different process
5	than	peer review for an article in a journal, correct?
6	A.	Well, it is a similar process, but it is probably not as
7	deta	iled and critical.
8	Q.	Exactly.
9		And let's show the jury some of the data that you did not
10	show	them yesterday. So first of all, you did not show them
11	from	June of 2015 this page, correct?
12	Α.	That's correct.
13	Q.	This is glyphosate use and NHL risks, right?
14	A.	Yes, it's ever-never. So it's all it's all cases: Low
15	expo	sure, high exposure.
16	Q.	Right. This is ever-never. So if someone this is
17	demo	nstrating the overall risk if compared to whether someone
18	ever	used Roundup versus never used Roundup, right?
19	Α.	Yes.
20	Q.	And that odds ratio for NHL overall was 1.22, not
21	stat	istically significant, correct?
22	А.	That's correct.
23	Q.	You didn't show that to the jury yesterday, right?
24	A.	Well, I could have, but I was trying to show them I
25	was	trying to keep the time short and show them the things that

1	were really important, okay. There was the same finding in	
2	McDuffie, and I showed that yesterday.	
3	Q. Well, you were you are a part of this NAPP group,	
4	right?	
5	A. Yes.	
6	${f Q}$ . And you agree, you are obviously here to give truthful and	
7	accurate testimony to the jury, right?	
8	A. Yes.	
9	<b>Q.</b> Well, you agree that part of giving truthful and accurate	
10	testimony to the jury is giving them complete information,	
11	right?	
12	A. Well, we discussed it. I discussed it with counsel	
13	whether we should whether we should show the whole NAPP	
14	study, which would have taken me about 15 additional minutes.	
15	I could have done that, but we didn't run through any of the	
16	other studies in great detail. We showed what the most	
17	important message was from the study. And so that's what I did	
18	in this case. But I would have been happy to go through all of	
19	the results with the jury if, you know I just didn't think	
20	it was necessary.	
21	Q. We are going to go through the results with the jury now.	
22	A. Good.	
23	${f Q}$ . Okay. But you were involved in the decisions of what to	
24	present to the jury yesterday, right?	
25	A. I was.	

1	<b>Q.</b> Okay. And you did not present this slide, correct?	
2	A. We decided not to present it, exactly.	
3	<b>Q.</b> Okay. You can also see on this slide it actually breaks	
4	out DLBCL. That is the type of non-Hodgkin's lymphoma that	
5	Mr. Hardeman had, correct?	
6	A. Yes.	
7	<b>Q.</b> And that is also the odds ratio was 1.32, but also	
8	because it is less than 1, not statistically significant,	
9	correct?	
10	A. Yes.	
11	Q. Now, you showed frequency, which was number of days per	
12	year, correct?	
13	A. Right.	
14	Q. Well, there are other ways that the NAPP group measured	
15	dose response, correct?	
16	A. Yes.	
17	${f Q}_{{f \cdot}}$ Okay. So here is another way that the NAPP group in	
18	June 2015 measured dose response, correct?	
19	A. Right. This is another way.	
20	${f Q}$ . And I should point out and I should point out on the	
21	last slide, this data here you can see you described this	
22	yesterday is adjusted for other pesticides, use of 2,4-D,	
23	use of dicamba, use of malathion, right?	
24	A. Yes.	
25	${f Q}_{{f \cdot}}$ Same with this duration slide. It is adjusted for those	

1	other pesticides, correct?	
2	A.	Yes.
3	Q.	And now, what this shows is number of years. So your
4	group broke down users between zero and 3.5 years, right?	
5	A.	Right.
6	Q.	And then greater than 3.5 years, correct?
7	A.	Yes.
8	Q.	And so this is dose response, right?
9	A.	It is one way to look at dose response.
10	Q.	It is one way you and your fellow scientists chose to look
11	at dose response in NAPP, correct?	
12	A.	Yes.
13	Q.	And what it shows is that for users who this is overall
14	non-Hodgkin's lymphoma. For users who used it for less than	
15	thre	e and a half years, the risk ratio was 1.4 and not
16	stat	istically significant, correct?
17	A.	Yes.
18	Q.	But for users who used it for more than three and a half
19	years, the risk went all the way down to 1.02, still not	
20	statistically significant, correct?	
21	A.	Correct.
22	Q.	So this does not show dose response, right?
23	A.	It does not.
24	Q.	And you did not show this to the jury yesterday, correct?
25	A.	I didn't, no.

1	Q. And the same here for DLBCL, Mr. Hardeman's non-Hodgkin's	
2	lymphoma. You can see here if it was less than three and a	
3	half years, it was 1.77 and it actually was statistically	
4	significant, correct?	
5	A. Yes.	
6	<b>Q.</b> But then for more than three and a half years so the	
7	users in this pooled study who were using it for a longer	
8	period of time when measured by number of years, the risk ratio	
9	went all the way down to 1.03, not statistically significant,	
10	correct?	
11	A. Correct.	
12	Q. You did not show this to the jury yesterday, right?	
13	<b>A.</b> No, but I would be happy to explain it if you would let	
14	me.	
15	<b>Q.</b> Well, I would like you to just answer my questions. But	
16	this you did not show this to the jury yesterday, right?	
17	A. I did not.	
18	<b>Q.</b> Okay. Now, let's look at another slide in this	
19	presentation. Lifetime days.	
20	So this is another way that your group chose to assess	
21	dose response, number of years times days per year, correct?	
22	A. Yes.	
23	<b>Q.</b> And if you look again at overall so just to break this	
24	down, this was less than seven. So if you took the number of	
25	years and multiplied it by the days of year, there was a group	

1	that had less than seven and then a group that had more	
2	exposure greater than seven, correct?	
3	A. Yes.	
4	${f Q}$ . And so here the overall risk was 1.00 for the less than	
5	seven but not statistically significant, correct?	
6	A. Correct.	
7	<b>Q.</b> And then it did go up to 1.19, but it was not	
8	statistically significant when greater than seven, correct?	
9	A. That's correct.	
10	${f Q}$ . And then same, look at DLBCL. It was actually below 1 for	
11	less than seven by this formulation, right?	
12	A. Right.	
13	Q. Not statistically significant, correct?	
14	A. Correct.	
15	Q. And then 1.25 but not statistically significant here for	
16	greater than seven, correct?	
17	A. That's correct.	
18	Q. And you didn't show this table to the jury yesterday,	
19	correct?	
20	A. No. The reason I didn't is because I don't think these	
21	measures are as as important in pesticide use as what I	
22	showed. And, you know, in some of my prior testimony	
23	deposition	
24	MR. STEKLOFF: Objection to prior testimony,	
25	Your Honor.	

1	THE COURT: Sustained. You shouldn't be talking about
2	any prior testimony you have given unless you are asked about
3	it.
4	THE WITNESS: Okay. Thank you, Your Honor.
5	BY MR. STEKLOFF
6	${f Q}_{{f \cdot}}$ Dr. Weisenburger, you and your group chose to measure dose
7	response in these different ways in this study, correct?
8	A. Yes, those are the standard ways that epidemiologists do
9	it.
10	Q. Okay. And you showed the one page of the June 2015 deck
11	that supported your dose response opinion, correct?
12	A. That's correct.
13	${f Q}$ . And you did not show the other pages that did not support
14	your opinion, correct?
15	A. That's correct.
16	Q. You also didn't tell the jury that there were subsequent
17	presentations from NAPP, did you?
18	A. There were three presentations, yes.
19	Q. Okay. You didn't show either of the next two
20	presentations, right?
21	A. I didn't, no, because that would have taken an hour.
22	Q. Okay. Well, you were you testified for over three
23	at least three, maybe four, hours, right?
24	A. Yes.
25	Q. And have you read did you review Dr. Ritz's testimony?

1	A. I did not.	
2	<b>Q.</b> You talked a little bit about what Dr. Ritz presented,	
3	right, because you referenced that yesterday?	
4	A. We didn't talk very much about it. I mean, I don't really	
5	know for sure what she said.	
6	${f Q}$ . Okay. But you understand that Dr. Ritz presented some of	
7	the same things that you presented, right?	
8	A. Yeah, she probably did.	
9	${f Q}$ . Okay. And she did not present this NAPP data, that you	
10	are aware of, correct?	
11	A. I don't know.	
12	Q. So this would have been new data for the jury yesterday if	
13	you had shown it, right?	
14	A. It would have, but I didn't know that she didn't show it.	
15	${\tt Q}$ . You didn't ask about that when you were considering	
16	whether to show the NAPP data?	
17	A. I didn't.	
18	Q. So the next presentation was on August 31st, 2015,	
19	correct?	
20	A. I'm not sure. I will trust that you are correct.	
21	Q. Well, if you look at your binder Number 1, Trial	
22	Exhibit 1425.	
23	Are you with me, Dr. Weisenburger?	
24	A. Yes.	
25	Q. You see that this is the next NAPP presentation,	

1	August 31st, 2015?
2	A. Yes.
3	MR. STEKLOFF: Your Honor, permission to publish.
4	THE COURT: Any objection?
5	MS. MOORE: No objection, Your Honor.
6	THE COURT: Go ahead.
7	MR. STEKLOFF: Thank you.
8	Ms. Melen, may I continue to use the ELMO, please.
9	(Whereupon, a brief pause was had.)
10	MR. STEKLOFF: We might be able to do this by the
11	other technology, if it won't work.
12	THE CLERK: This has been known to happen when it just
13	stops working.
14	THE COURT: Should we do our morning break a little
15	bit early to try to get it fixed, or?
16	MR. STEKLOFF: I think, Your Honor I'm happy to
17	take a break or I'm happy to use the other technology.
18	THE COURT: Your preference. It is a little early to
19	take a break. We can keep going for a little while. So if you
20	want to use the other technology, that's fine.
21	MR. STEKLOFF: I'm happy to use the other technology,
22	if we can switch over.
23	Q. Okay. So this the jury can now see on the screen,
24	Exhibit 1425. Do you see that as well as, Dr. Weisenburger?
25	A. Yes.

1	Q. In	n fact, your name is listed here, the second-to-last name
2	among the other scientists, correct?	
3	<b>A.</b> Ye	es.
4	Q. Ar	nd we can see that date below that August 31st, 2015,
5	correct	t?
6	A. Co	orrect.
7	Q. Ar	nd this also presented some of the data that you and your
8	colleag	gues were studying, correct?
9	<b>A.</b> Ye	es.
10		MR. STEKLOFF: And, Mr. Holtzen, if we can turn to the
11	page th	hat is titled "Glyphosate Use and NHL Risks."
12	<b>Q.</b> We	e can see at the bottom of this page this is adjusted for
13	the three other pesticides, correct?	
14	A. Co	orrect.
15	Q. Ar	nd you agree it is important to adjust for other
16	pestic:	ides when possible, right?
17	<b>A.</b> Ye	es.
18	Q. E2	xcuse me. And it is actually so there are two columns
19	here, a	and it is the column on the right with that little B
20	above :	it that shows the adjusted numbers, correct?
21	A. Co	orrect.
22	<b>Q.</b> Th	he column on the left is unadjusted for other
23	pestic	ides, right?
24	A. Co	orrect.
25	<b>Q.</b> A1	nd so if we look again here at the overall risk, it is

1	1.13, not statistically significant, correct?	
2	A. Yes, this is for ever-never.	
3	${f Q}$ . This is for ever-never. And, in fact, those numbers have	
4	actually changed since the June 2000 presentation that we just	
5	looked at, right?	
6	A. Yes, that's what happens when you re-analyze data and you	
7	take other things into consideration. So it is not surprising	
8	the data changed.	
9	Q. It went down. In June of 2015 it was 1.22, not	
10	statistically significant. Now, in August of 2015 it is 1.13,	
11	not statistically significant, correct?	
12	A. Yes.	
13	Q. And when you presented the June 2015 numbers in that one	
14	table yesterday to the jury, you didn't tell the jury the	
15	numbers have been going down and changing since June 2015, did	
16	you?	
17	A. I did not.	
18	${\tt Q}$ . Now, this also shows DLBCL. And in that adjusted column,	
19	it shows 1.23, but it is not statistically significant,	
20	correct?	
21	A. That's correct.	
22	Q. And you did not show that to the jury yesterday, right?	
23	A. I did not.	
24	Q. That number	
25	A. Because I didn't show any data on ever-never yesterday.	

r		
1	Q.	And that number has also been going down since the June
2	one month later or two months later this number is going down	
3	as t	the numbers are re-analyzed, correct?
4	A.	I don't remember what the odds ratio was for DLBCL in the
5	firs	st ever-never number in the first analysis.
6	Q.	Well, if I told you it was 1.32, we can agree it has gone
7	dowr	here, correct?
8	A.	Yes.
9	Q.	Now, at the back of this presentation, there is a slide
10	tit]	led "Proxy Versus Self-Respondents."
11		You see that, Dr. Weisenburger?
12	A.	Going backwards, uh-huh.
13	Q.	It is the second third-to-last slide.
14		And this is where you and your colleagues showed
15	adjusted adjusted dose response information, correct?	
16	A.	On this table?
17	Q.	Yes.
18	Α.	I'm on the wrong table. Let's see.
19	Q.	You can also look on the screen if it helps.
20		Are you with me?
21	A.	Okay. Yeah, I see what it is.
22	Q.	Okay. So let's just walk through for the jury what this
23	is.	Well, let's make one thing clear. If you skim through the
24	rest	t of the presentation in Exhibit 1425, in this presentation
25	wher	n you and your colleagues presented duration, frequency,

1	lifetime days, on earlier slides, it was not adjusted for the
2	other pesticides, right?
3	A. That's correct. That's one of the reasons I didn't show
4	the data.
5	${f Q}$ . Okay. But this data is adjusted for other pesticides,
6	right?
7	A. It is, yes.
8	Q. So you could have shown the jury this data, right?
9	A. We could have. I don't know why we didn't. I don't
10	remember why we didn't.
11	Q. But you were part of that decision?
12	A. I knew about the decision. I didn't make the decision.
13	It was a group decision.
14	Q. Okay. So now you don't you are not taking
15	responsibility for not presenting this data?
16	A. I'm not.
17	<b>Q.</b> Okay. So let's first explain to the jury what it means
18	proxy versus self-respondents because I don't think we have
19	talked too much about that, okay?
20	A. Well, so
21	Q. I'm going to ask questions.
22	Proxy. In some of the studies that were part of <i>De Roos</i>
23	or <i>McDuffie</i> , there were phone calls to family to people who
24	were part of the study to try to determine what pesticides they
25	had used, correct?

1	Α.	Yes.
2	Q.	And in some instances, either because the person with
3	non-	Hodgkin's lymphoma was deceased or they just weren't
4	avai	lable to pick up the phone, the questions were asked to
5	what	is called a proxy, right?
6	A.	Yes.
7	Q.	And that is a family member or other person in the
8	hous	ehold. So you are not getting the information directly
9	from	the person who was using Roundup or other pesticides. You
10	are	getting it from someone else in their household, right?
11	A.	Yes. It is usually the spouse, but that's correct,
12	some	one who lives there and has knowledge of it.
13	Q.	And you agree that is a limitation of these case control
14	stud	ies that you discussed, correct?
15	A.	Well, it can be a limitation. It can be.
16	Q.	Okay. And then self-respondents, that is obviously where
17	you	were able to directly reach the person who was using the
18	othe	r pesticides, right?
19	A.	Correct.
20	Q.	Okay. And so this table breaks down the combination of
21	prox	y and self-respondents and then self-respondents only,
22	corr	ect?
23	A.	Right.
24	Q.	That's the two
25	A.	It gives you the data the entire data and then it gives

1	you the data just for the self-respondents, yes.
2	${f Q}$ . Okay. And all of these numbers in this table are adjusted
3	for the other pesticides, right?
4	A. Yes.
5	Q. So let's look at we already walked through in this
6	August 2015 presentation never-ever but let's look at the
7	three dose response metrics: Duration, frequency and lifetime
8	days. For duration it shows that either whether it is proxy
9	and self-respondents or self-respondents only, the more years
10	that people were using pesticides and using Roundup, the
11	numbers actually went down, correct?
12	A. Yeah. So the data is consistent between the entire group
13	and the self-respondents that the results are pretty much
14	the same.
15	<b>Q.</b> And it shows they are at least, by that metric of
16	duration, there was no dose response, correct?
17	A. Using that metric, that's true.
18	${f Q}$ . And there is none of these numbers in duration, all
19	four, none of them are statistically significant, correct?
20	A. They are not.
21	${f Q}$ . Okay. Now, in frequency, the numbers do go up and number
22	of days per year. If it was more than two days per year, the
23	number on the left is 1.73, statistically significant, correct?
24	A. Yes.
25	<b>Q.</b> And the number on the right is 1.77, barely not

1	statistically significant, correct?
2	A. It is borderline, but it is the same it is the same
3	number, okay. It is the same number.
4	<b>Q.</b> Right. Now, lifetime days, that was the other metric that
5	you and your colleagues chose to use, correct?
6	A. Yes.
7	<b>Q.</b> And that shows that it went up, but from below 1 to above
8	1 on both sides slightly above 1, 1.08 and 1.06, correct?
9	A. Yes.
10	Q. Not statistically significant, correct?
11	A. Correct.
12	Q. And 1 if it is at 1, that means there is no risk,
13	right?
14	A. Correct.
15	Q. And none of this data you didn't present any of this
16	data to the jury yesterday, right?
17	<b>A.</b> I presented data on frequency by number of days. So, you
18	know, I did present some of this data, but the numbers are
19	slightly different. I presented the data for proxy and
20	self-respondents.
21	<b>Q.</b> But not in the August 2015 presentation of these numbers,
22	correct?
23	A. No, but the numbers are still statistically significant,
24	okay.
25	Q. For the one metric?

1	A. For the one metric, yes. Probably the most important
2	metric.
3	<b>Q.</b> Okay. Out of one, two, three, four, five, six out of
4	12 metrics, one metric was statistically significant?
5	A. And one was a borderline significant.
6	${f Q}$ . Okay. And that's the one the one metric that was
7	statistically significant is the metric that you showed the
8	jury yesterday, right?
9	A. Yes, because I think it is the most important one. And I
10	hope, if you don't ask me that, Ms. Moore will ask me in cross,
11	okay, why I think it is the most important.
12	${f Q}$ . Okay. Now, there was a third presentation that we have
13	discussed that you have mentioned existed in June of 2016,
14	correct?
15	A. Again, I don't remember the date. There was a third
16	presentation, yes.
17	<b>Q.</b> Well, in your binder, Dr. Weisenburger, is Trial
18	Exhibit 1424.
19	A. Okay.
20	<b>Q.</b> Do you see that this presentation again, not a
21	published article in a journal, but this poster presentation or
22	abstract presentation occurred in June 2016?
23	A. Yes.
24	Q. And you also didn't present this information to the jury
25	yesterday, correct?

-	T didn't because then it would have taken me an hour to
1	<b>A.</b> I didn't, because then it would have taken me an hour to
2	show all three of these.
3	Q. Okay.
4	A. And it would have been frankly redundant.
5	Q. Okay. The jury will determine that.
6	MR. STEKLOFF: Your Honor, may I publish Exhibit 1424
7	please?
8	THE COURT: Any objection?
9	MS. MOORE: No objection, Your Honor.
10	THE COURT: Go ahead.
11	BY MR. STEKLOFF
12	Q. So we can see here on the front page, again, your name is
13	listed here, Dr. Weisenburger. We can see that?
14	A. Yep.
15	<b>Q.</b> We can see the date, June 2016. So this is a year later,
16	correct?
17	A. Yes.
18	MR. STEKLOFF: And if we can turn, Mr. Holtzen, to the
19	page that is titled "Glyphosate Uses and Risks of NHL Overall."
20	Q. So in this table a year later the information is
21	presented differently, correct, Dr. Weisenburger?
22	A. Yes, it is a different format.
23	Q. It doesn't give the specific numbers. It is just showing
24	the p-trend; is that right?
25	A. Well, it does give the numbers on the left side, but it's

1	hard to know exactly what they are.
2	Q. Right. It is a little
3	A. Whether it has increased or not increased or decreased.
4	Q. It is a little oddly presented, right?
5	A. It is what?
6	Q. A little oddly presented.
7	A. It is a different way of presenting things.
8	Q. You can't tell the exact numbers. I mean, you can see
9	that there is a 1.0, but you can't tell the exact numbers,
10	correct?
11	A. Correct.
12	Q. And you, on the chart yesterday, actually explained
13	briefly p-trend to the jury. Do you remember that?
14	A. Yes.
15	Q. So if we look here, you were emphasizing that there were
16	two p-trends that were statistically significant, correct?
17	A. Correct.
18	Q. And that is because they were at .02, right?
19	A. Yes.
20	Q. So when we are talking about p-trend, which is comparing
21	the two numbers using a statistical method, if it is .05 or
22	lower, it is statistically significant, correct?
23	A. Yes, if you use that as your parameter.
24	Q05 or .04, .03 or .02 or .01, right?
25	A. Yes.

1	Q.	And you actually called out these two numbers here, .02,
2	that	these demonstrated a trend for these two columns that were
3	stat	istically significant that supported your opinion that
4	ther	e is a dose response, right?
5	A.	Yes.
6	Q.	Let's look at what the p-trends are in the data that was
7	pres	ented in June of 2016 that you didn't show to the jury
8	yest	erday.
9		First of all, this has all the same metrics ever used. So
10	that	is ever-never, whether someone ever used it compared to
11	neve	r used it, correct?
12	A.	Correct.
13	Q.	And then it has duration, number of years. So we have now
14	seen	that, right?
15	A.	Correct.
16	Q.	Frequency, number of days per year, correct?
17	A.	Yes.
18	Q.	And lifetime days, number of years times number of days
19	per	year, correct?
20	A.	Yes.
21	Q.	And it is the orange data that is adjusted for other
22	pest	icides. You can see that on the bottom, right? It says
23	ORB,	adjusted for variables and ORA, and the use of 2,4-D,
24	dica	mba and malathion, right?
25	A.	Correct.

1	Q. So let's look at the data that is adjusted for other
2	pesticides, starting with duration per years. That p-trend,
3	.87, is not statistically significant, correct?
4	A. That's correct.
5	Q. The next one, frequency of number of days per year, .23,
6	not statistically significant, correct?
7	A. That's correct.
8	Q. Next one, .92, not statistically significant, correct?
9	A. That's correct.
10	<b>Q.</b> And then if we turn to the next page, frequency of
11	glyphosate use in NHL risks, this is the one that you think is
12	the most important, right? That's what you have told us?
13	A. It's been a long time since I have looked at this, so I'm
14	trying to sort of understand it again.
15	Q. But that's not my question, Dr. Weisenburger. I'm asking
16	of the three dose response ways to measure, you say that
17	frequency is the most important, right?
18	It's frequency, duration and lifetime days are the three
19	ways that dose response is measured, right?
20	A. Right. So frequency would be days per days per year,
21	that's correct.
22	${f Q}$ . Okay. And so in this, all five numbers that are adjusted
23	for other pesticides23, .89, .16, .24 and .38 for the
24	different types of non-Hodgkin's lymphoma are not statistically
25	significant, correct?

1	A. So where are you looking? I'm sorry.
2	Q. You can also look on the screen if it helps,
3	Dr. Weisenburger. I'm looking at the frequency page, and I'm
4	looking at the p-trend where the data is adjusted for other
5	pesticides. All of those numbers are not statistically
6	significant; correct?
7	A. That's correct, although diffuse large B-cell lymphoma
8	again is borderline.
9	Q. Okay. But it's not statistically significant; correct?
10	A. That's true.
11	Q. And if we go to
12	A. But you can see how the numbers change.
13	Q. That's not my question, Dr. Weisenburger. They're not
14	statistically significant; correct?
15	A. Correct, but epidemiologists look at the numbers and look
16	how the numbers change. So sometimes you see important
17	information that isn't statistically significant, and here you
18	see that it does change. The odds ratios do go up with greater
19	number of days per year. In this analysis it's not
20	statistically significant, but it's borderline.
21	Q. Okay. And yesterday when you were emphasizing the
22	importance of that one slide, you emphasized the importance of
23	statistical significance in the p-trend; right?
24	A. Yes.
25	<b>Q.</b> Okay. Now, if you look at duration on the next page,

1 again, all of the adjusted numbers are not statistically 2 significant; correct? That's correct, but they weren't in the previous analyses 3 Α. either. 4 5 Okay. And then if you look at the next one, "Lifetime Q. days of glyphosate use and NHL risks," none of the data 6 adjusted for other pesticides is statistically significant; 7 correct? 8 That's correct. 9 Α. Okay. So in this chart, we actually have 15 measures, 10 Q. 11 depending on whether it's NHL overall, follicular lymphoma, diffuse large B-cell lymphoma, which is the type of lymphoma 12 that Mr. Hardeman had, SLLL or other subtypes, and regardless, 13 across the board, all 15 metrics are not statistically 14 15 significant; correct? 16 Correct, but you can see on frequency of glyphosate use, Α. 17 that in each of the curves, the frequency goes up with a higher 18 dose. Okay? So there's -- you can see -- you can see the 19 trend. It's unmistakable when you look at it. It just 20 doesn't -- it isn't statistically significant. Okay? So it's consistent with what I showed before. 21 22 I mean, you didn't show this, though; right? Q. I didn't. 23 A. And you told us yesterday if something's not statistically 24 **Q**. 25 significant, it could be because of chance or other

1	confounders, other things that might complicate the data;
2	right?
3	A. It's possible.
4	Q. And that's why yesterday you were emphasizing the data
5	that was statistically significant that supported your
6	opinions; right?
7	A. Yes.
8	Q. Now, Dr. Weisenburger, let's actually move away from NAPP.
9	THE COURT: Since we're moving away from NAPP, I think
10	now is probably a good time to take a break.
11	Why don't we take a ten-minute break, and we'll resume at
12	25 after the hour. Thank you.
13	THE CLERK: All rise.
14	(Proceedings were heard out of the presence of the jury:)
15	THE COURT: You can step down, Dr. Weisenburger.
16	THE WITNESS: Thank you.
17	THE COURT: Anything anybody needs to discuss?
18	MS. WAGSTAFF: No, Your Honor.
19	THE COURT: No? Okay. Thank you.
20	THE CLERK: Court is in recess.
21	(Recess taken at 10:15 a.m.)
22	(Proceedings resumed at 10:26 a.m.)
23	(Proceedings were heard out of the presence of the jury:)
24	THE COURT: Okay. Bring the jury back in.
25	(Proceedings were heard in the presence of the jury:)

1	THE COURT: Okay. You can resume.
2	MR. STEKLOFF: Thank you, Your Honor.
3	<b>Q.</b> So, Dr. Weisenburger, I want to talk about a few of the
4	studies that you showed to the jury yesterday.
5	And may we publish, please, 1066.
6	MS. MOORE: No objection.
7	THE COURT: Go ahead.
8	BY MR. STEKLOFF:
9	${f Q}$ . Dr. Weisenburger, do you remember discussing this study by
10	Dr. Bolognesi and others yesterday with the jury?
11	A. Yes, I do.
12	${f Q}$ . And this is one of the studies that you discussed where
13	there was aerial spraying to try to eliminate cocaine in
14	Colombia; is that right?
15	A. Yes.
16	${f Q}$ . Okay. And you discussed this in supporting your opinions
17	on genotoxicity; is that right?
18	A. Yes.
19	${f Q}$ . Okay. If we could turn, please, to page 995. This is one
20	of the studies or this is a page that you did not show to
21	the jury in this; is that correct?
22	A. I didn't show them this page, no.
23	${f Q}$ . Okay. And if we can go in the left-hand column about less
24	than halfway down, there's a sentence that starts "Evidence
25	indicates." Do you see that? It will be on your screen as

1	well	
2	A.	(Witness examines document.)
3	Q.	Are you with me, Dr. Weisenburger?
4	A.	Yes.
5	Q.	And so in this study that you said supports your opinion
6	on g	genotoxicity, the authors wrote (reading):
7		"Evidence indicates that the genotoxic risk
8		potentially associated with exposure to glyphosate in the
9		areas where the herbicide is applied for eradication of
10		coca and poppy is of low biological relevance."
11		Right?
12	A.	That's what they say.
13	Q.	And then if we go to the right-hand column, there's a
14	para	graph that starts "Given the situation." Do you see that?
15	A.	Yes.
16	Q.	And in the second sentence the authors wrote (reading):
17		"Based on the applicable Bradford Hill guidelines"
18		That's something you discussed yesterday with the jury,
19	the	Bradford Hill guidelines; correct?
20	A.	Yes.
21	Q.	And one of the guidelines, one of the criteria is
22	some	ething called causality; right?
23	A.	Yes. That's why you do the Bradford Hill analysis.
24	Q.	And so what the authors wrote based on their review of the
25	data	from this study is (reading):

1		"Based on the applicable <i>Bradford Hill</i> guidelines"
2		then they cite back to 1965 when we've heard about Sir
3		Bradford Hill "it is not possible to assign causality
4		to the increases in frequency of BNMN" those are the
5		chromosomal changes that were happening "observed in
6		our study."
7		Right?
8	A.	Yes, but it doesn't really make any sense, that statement.
9	Q.	Okay.
10	A.	Because you wouldn't take one parameter and apply the
11	Brad	ford Hill analysis. So it doesn't really make any sense.
12	Q.	But that's what the authors wrote; right?
13	A.	That's what they wrote.
14	Q.	And you did not show that to the jury yesterday; correct?
15	A.	No, because it doesn't make any sense.
16	Q.	Okay. So I'd also like to turn to a new study. Do you
17	reme	mber also discussing the Paz-y-Miño study?
18	A.	Yes.
19	Q.	Okay. And you showed the jury a Paz-y-Miño study from
20	2007	, which is Exhibit 1438.
21		MR. STEKLOFF: May I publish, Your Honor?
22		MS. MOORE: No objection, Your Honor.
23		THE COURT: Go ahead.
24	ву м	R. STEKLOFF:
25	Q.	And so this is the study that you discussed in part called

1	"Evaluation of DNA Damage in an Ecuadorian Population Exposed
2	to Glyphosate"; correct?
3	A. Yes.
4	Q. And this is where both of these studies are where you were
5	talking about real human data that proves, in your opinion,
6	genotoxicity; right?
7	A. Yes.
8	${f Q}$ . Not that it was in a petri dish, but these were real
9	people and you emphasized that yesterday; right?
10	A. Yes.
11	Q. Now, what I'd like to show you you're aware that
12	Paz-y-Miño did a follow-up on this same group of people a few
13	years later; right?
14	A. Yes.
15	Q. You did not show that to the jury; correct?
16	A. I didn't.
17	Q. Okay. So let's, please, pull up that exhibit.
18	MR. STEKLOFF: And I apologize, Your Honor. It may
19	take me a moment to figure out what exhibit number that is.
20	(Pause in proceedings.)
21	MR. STEKLOFF: Yes, 1437. And may I publish 1437,
22	Your Honor?
23	THE COURT: Any objection?
24	MS. MOORE: No objection.
25	THE COURT: Go ahead.

Г

1	BY MR. STEKLOFF:
2	${f Q}$ . Okay. So, Dr. Weisenburger, this is 1437. We can see the
3	title "Baseline determination in social, health, and genetic
4	areas in communities affected by glyphosate aerial spraying on
5	the northeastern Ecuadorian border"; correct?
6	A. Yes.
7	Q. You can see the first author is Dr. Paz-y-Miño. You agree
8	the same group of scientists looking at the same group of
9	people; correct?
10	A. Yes.
11	<b>Q.</b> And the last article we looked at was published in 2007;
12	right?
13	A. Yes.
14	${f Q}$ . And this article we can see at the top was published in
15	2011; correct?
16	A. Yes.
17	${f Q}$ . And if we look in the abstract on the first on the
18	front page of this article, the bottom of the abstract, what
19	the authors explained was starting at the bottom "In
20	conclusion" (reading):
21	"In conclusion, the study population did not present
22	significant chromosomal and DNA alterations."
23	Do you see that?
24	A. Yes. That's that's that was the result I think four
25	years later or four years or more later, yes.

1	Q. Right. Four years or more later they went back
2	actually two years later, it just took them they published
3	it four years later, but two years later they went back to see
4	if the participants in this study had undergone chromosomal or
5	DNA alterations; correct?
6	A. Yes.
7	Q. And this was their conclusion; right?
8	<b>A.</b> Yes, but it wouldn't be surprising for the abnormalities
9	to go away because the body fixes the vast majority of genetic
10	abnormalities. And so four years later, if they hadn't been
11	exposed, the abnormalities might go away. So I didn't find
12	it I didn't find it to be really relevant to the point I was
13	trying to make.
14	${f Q}_{{f \cdot}}$ Okay. So when a person stops using Roundup, in your world
15	where it causes abnormalities, you agree, even in your opinion,
16	those abnormalities can go away when a person stops using
17	Roundup?
18	MS. MOORE: Objection.
19	THE WITNESS: They often go away, yes.
20	THE COURT: Overruled.
21	BY MR. STEKLOFF:
22	Q. Now, let's turn to page 50, the last page of this article.
23	At the bottom of the left-hand column there's a paragraph that
24	starts "Several research studies." Do you see that,
25	Dr. Weisenburger? And it says (reading):

1		"Several research studies related to glyphosate
2		exposure have been conducted in Colombia by Bolognesi"
3		That's what we just looked at; right?
4	А.	Yes.
5	Q.	(reading)
6	~ -	"Sanin, and Solomon."
7		
	_	So those are two other studies; correct?
8	A.	Yes.
9	Q.	And what the authors here say is (reading):
10		"Those other research studies state that the studied
11		populations have low genotoxic risk associated with
12		glyphosate."
13		Correct?
14	A.	That's what he that's what these authors say, yes.
15	Q.	And then it goes on to say (reading):
16		"Regarding our study our study "we obtained
17		results showing no chromosomal alterations in the analyzed
18		individuals."
19		Right?
20	A.	Yes. More than two years later.
21	Q.	Okay. You did not show this to the jury yesterday;
22	corr	rect?
23	A.	No, because the point of what I was showing is that if you
24	have	e exposure to the chemical in high doses, you get genotoxic
25	dama	.ge.

1	${\tt Q}$ . Now, Dr. Weisenburger, I want to turn to talk about some
2	of the epidemiology that you discussed with the jury yesterday.
3	MR. STEKLOFF: And, Ms. Melen, may I briefly have the
4	Elmo, please?
5	THE CLERK: Cross your fingers.
6	MR. STEKLOFF: It looks like it's working.
7	Your Honor, may I publish Trial Exhibit 1569, which was
8	used with Dr. Weisenburger?
9	MS. MOORE: No objection.
10	THE COURT: Go ahead.
11	BY MR. STEKLOFF:
12	Q. So, Dr. Weisenburger, this was one of the articles that
13	you discussed yesterday, and it is titled "Lymphoid
14	Malignancies in Nebraska: A Hypothesis"; correct?
15	A. Yes.
16	Q. This is something this is a hypothesis is sort of
17	is like a theory, correct, that needs to be tested?
18	A. Right.
19	Q. And you published this in the Nebraska Medical Journal in
20	August of 1985; right?
21	A. Yes.
22	Q. And you described for us yesterday how when you moved to
23	Nebraska, you were very interested in the increased amount of
24	non-Hodgkin's lymphoma that you were seeing; right?
25	A. Yes.

1	${f Q}$ . Okay. And so I want to show you one of the pages one
2	of the things you wrote in this paper. It might be
3	hopefully my highlighting doesn't make it too hard to read, but
4	this is one of the things you wrote. You said (reading):
5	"The markedly increased risk of leukemia, 80 percent,
6	and lymphoma, 70 percent, in young farmers in Nebraska and
7	Wisconsin respectfully suggests that exposure to one or
8	more agricultural chemicals first introduced and used in
9	significant quantities in the late 1940s and early 1950s
10	may be important in the etiology" that's causation,
11	determining causation "of lymphoid malignancies in
12	farmers."
13	Correct?
14	A. Yes. Yes.
15	Q. And so when you started looking at this issue in 1985, you
16	were focused on what you called "agricultural chemicals" but
17	pesticides that were introduced in the 1940s and 1950s; right?
18	A. Yes, because I was thinking that there has to be a latency
19	in order to really see effects.
20	${f Q}$ . And you previewed my next question, which is that you also
21	discussed yesterday that the average latency for pesticides is
22	20 years; right?
23	A. That's a guess.
24	${\tt Q}$ . Well, it's not a guess. You showed us a blowup yesterday
25	with two curves, and you walked through and you said the

1	average latency is 20 years; right?
2	A. I said it was an idealized curve, and I thought that
3	chronic exposure to pesticides like Roundup would have a curve
4	very similar to what we what we see for low-dose chronic
5	exposure to solvents. Okay?
6	We don't really ask we don't really know what the
7	median latency is for Roundup so, you know, we can only we
8	can only surmise from what we do know what it might be.
9	${f Q}$ . And what you surmised yesterday when you were offering
10	opinions to the jury was 20 years; right?
11	<b>A.</b> 20 to 25 years, yes.
12	<b>Q.</b> 20 to 25 years.
13	And so I mean, earlier you said you used the phrase
14	"more likely than not"; right? Do you remember using that
15	phrase?
16	A. You'd have to tell me how I used it. I don't remember how
17	I used it.
18	Q. All right. We'll come back to that "more likely than not"
19	phrase later.
20	But 20 to 25 years average latency. That's what you think
21	is that's your best opinion about the latency associated
22	with Roundup or glyphosate; right?
23	A. Yes.
24	${f Q}$ . So I want to walk through now the case-control studies
25	that you are relying on to form your opinion. Okay?

1	A. Okay.
2	${f Q}$ . All right. So let's start with McDuffie, which was
3	published in 2001; correct? Well, we can look at the exhibits.
4	This is I'll try to use the version that was used
5	yesterday. And it's in your binder. It's in your it should
6	be in that first binder TX447. Okay?
7	MR. STEKLOFF: And permission to publish the McDuffie
8	study, Your Honor.
9	THE WITNESS: What number is it?
10	MR. STEKLOFF: 447.
11	THE WITNESS: 447.
12	(Witness examines document.) Okay.
13	MS. MOORE: No objection.
14	THE COURT: Go ahead.
15	BY MR. STEKLOFF:
16	${f Q}_{{f \cdot}}$ Okay. So this is McDuffie. And if we turn to McDuffie,
17	and we'll pull this up on the screen for you, but they explain
18	the years of diagnoses of non-Hodgkin's lymphoma for the
19	patients that were studied in this study; correct?
20	A. Yes. You mean when the cases were accrued, when they were
21	diagnosed?
22	${\tt Q}$ . Correct. So that's true in all of the case-control
23	studies, they went and they found people who had non-Hodgkin's
24	lymphoma; right?
25	A. Yes.

1	Q. And then they tried to ask them questions to see whether
2	they had used pesticides in the past or not; right?
3	A. Yes.
4	<b>Q.</b> And so the year that they also recorded the years that
5	the patients were diagnosed with non-Hodgkin's lymphoma;
6	correct?
7	A. Yes.
8	<b>Q.</b> And so what I want to do now is in each of the studies,
9	the four studies that you are relying on to support your
10	opinion, tell the jury the years of the diagnoses. Okay?
11	A. Correct.
12	${f Q}$ . Okay. And so in McDuffie, if we turn to page 1156, it
13	shows us that the patients were diagnosed between
14	September 1st, 1991, and December 31st, 1994; correct?
15	A. Yes.
16	Q. So if we went back 20 let's just say 20 years, not even
17	25 years, we would be talking 1971 to 1974; correct?
18	A. For what?
19	Q. For the average latency of these patients.
20	A. Well, that's not a proper way to look at things. I mean,
21	we should I mean, you can't subtract the latency from when
22	they were diagnosed. It's a median latency.
23	${f Q}_{{f \cdot}}$ Right. You said yesterday and today it's the average
24	latency; right?
25	A. Right.

1	Q. So the average latency for these patients if it's 20 years
2	would take you back to 1971 to 1974; correct?
3	A. Yes, but you can calculate actually how many years
4	potential years they could have been exposed to glyphosate by
5	subtracting 1975 from 1991. So there was a potential for 16
6	years and then it goes to 19 years. Okay?
7	So, as I explained yesterday, you don't have to
8	necessarily in case-control studies you don't necessarily
9	have to meet the median latency because you already have cases.
10	So as I showed yesterday, that people in De Roos and all the
11	other studies had adequate time to be exposed to Roundup and to
12	develop non-Hodgkin's lymphoma. They were on the up slope of
13	the curve; right?
14	Q. You're saying that just conveniently every person in all
15	of these studies, their latency was less than 20 years; right?
16	That's basically what you're telling the jury now; right?
17	A. Well, that's one way to explain it if, in fact, the
18	latency the median latency is 20 years. It could be 15
19	years. I don't know what it is. It's long rather than short.
20	${f Q}$ . Okay. And you, who wrote a paper about this that we saw
21	yesterday in 1992, to the best of your opinion, as someone who
22	has focused on this issue in your research, have told us that
23	your best opinion about the average latency for Roundup use
24	would be 20 to 25 years; right?
25	A. I didn't say that in my paper. Those were idealized

1	curv	es and we just talked about chronic low-dose exposure and
2	high	-dose exposure. The word "Roundup" never appears in that
3	pape	er.
4	Q.	I agree the word "Roundup" never agrees in that paper. I
5	thin	k my question is a little different so I'll try to rephrase
6	it.	Okay?
7		You have written about latency
8	A.	Right.
9	Q.	and you published a paper about latency in 1992;
10	corr	rect?
11	A.	Yes.
12	Q.	And you developed those curves that you showed to the jury
13	yest	erday; right?
14	A.	That is idealized curves to make a point. To make a
15	poin	ut.
16	Q.	Right. And when you were making the point yesterday, you
17	said	l 20 to 25 years; right?
18	A.	That's my best guess, 20 to 25 years, but I but we
19	real	ly don't know what the median latency is for round up.
20	Q.	Okay. But if you're right about 20 to 25 years, if you
21	went	back 20 years, these patients would have been exposed to
22	pest	icides starting between 1971 and 1974; correct?
23	A.	No. They could have been exposed anytime in there.
24	Q.	Including starting between 1971 and 1974; right?
25	A.	Well, they were probably exposed to some pesticides during

1	that time, but they weren't exposed to Roundup during that
2	time.
3	Q. I agree because Roundup didn't even come on the market
4	until 1974; right?
5	A. Right.
6	${f Q}$ . And we've heard from both you and Dr. Ritz that the
7	increase in Roundup use didn't happen until the mid-'90s;
8	right?
9	A. Well, it started it was on the market in 1975 and the
10	marked increase occurred in approximately 1995-'96
11	Q. Right.
12	A right.
13	${\tt Q}$ . Okay. Now, let's talk about the next study, which is the
14	De Roos study. Okay? And that is Exhibit 451.
15	MR. STEKLOFF: Permission to publish, Your Honor.
16	MS. MOORE: No objection, Your Honor.
17	THE COURT: Go ahead.
18	BY MR. STEKLOFF:
19	${f Q}$ . So De Roos is the paper that you were a part of. We can
20	see your name right there on the front; right?
21	A. Yes.
22	Q. And I'll write "De Roos 2003."
23	And De Roos is actually one of the authors that is part of
24	the AHS as well; right?
25	A. Yes.

1	Q.	The Agricultural Health Study; right?
2	A.	Correct.
3	Q.	And in the De Roos paper, you and your colleagues combined
4	data	from three separate studies in different states; right?
5	A.	Yes.
6	Q.	Okay. And so if we turn to page 1 to 2, we can actually
7	see	how that breaks down; right?
8		So it describes here (reading):
9		"The three case-control studies had slightly
10		different methods of subject recruitment."
11		Do you see that?
12	A.	Yes.
13	Q.	And part of that actually goes back to that proxy
14	ques	tion. Some of the studies relied more on proxy responses
15	than	others; right?
16	A.	Yes. Some studies used proxies and some studies didn't.
17	Q.	And then some of the studies out of these three studies
18	also	mailed out questionnaires; correct?
19	A.	I think that's correct.
20	Q.	And actually only received, say in some instances, less
21	than	70 percent of the questionnaires returned; right?
22	A.	I don't I don't remember recall that.
23	Q.	Okay. We can find that.
24		But that is if so, if they were only getting part of
25	the	questionnaires in return, that's a limitation of these

1	studies; right?
2	<b>A.</b> Well, it could be because it could lead to some selection
3	bias, but I'd like to look at the data I have. I don't
4	remember the data and I haven't reviewed those old papers for a
5	long time, the individual papers.
6	${f Q}$ . Okay. Well, let's first talk about the dates here. The
7	first study that we can see was done in Nebraska. That was the
8	one that you were a part of directly; correct?
9	A. Nebraska was the last study actually.
10	Q. Right. But it's the first one referenced here; right?
11	A. Yeah.
12	Q. Okay. So Nebraska was between July 1983 and June 1986;
13	right?
14	A. Right.
15	<b>Q.</b> And if you went back 20 years from that, you'd be in 1963
16	to 1966; correct?
17	A. I would never do such a calculation because it doesn't
18	make any sense.
19	Q. But mathematically that's the correct calculation?
20	A. If you want to do it, fine, but it doesn't make any sense
21	to me.
22	Q. Okay.
23	<b>A.</b> Because, as I explained yesterday, these people in this
24	study also had sufficient time to be exposed on that up slope
25	of the curve.

1	Q.	Right. They were the people who were being studied
2	abou	t their Roundup use did use Roundup sometime after 1963 or
3	1966	; right? They reported using Roundup; right? That's why
4	they	're part of the Roundup analysis
5	A.	Right.
6	Q.	correct?
7	Α.	Right.
8	Q.	So they did use Roundup, but they also if they were
9	usin	ng pesticides back in the '60s, would have been using other
10	pest	cicides; right?
11	A.	Yes.
12	Q.	And that's why it's so important to adjust for other
13	pest	cicides in these studies; correct?
14	A.	That's correct.
15	Q.	Because if you don't adjust for the other pesticides, you
16	migh	nt not be able to identify what the real data is about
17	Roun	ndup or glyphosate; correct?
18	Α.	Yes.
19	Q.	So then after the not in order but part of the Nebraska
20	grou	up there was also a study that was done in Iowa and
21	Minn	esota; is that right?
22	Α.	Yes.
23	Q.	And that was from 1981 to 1983?
24	A.	Yes.
25	Q.	And understanding that you don't like the value of this,

20 years before that is 1961 to 1963; correct?
A. I'll take your word for it.
${f Q}$ . Okay. And then the third study that was combined in the
De Roos study was in Kansas, and that was actually studying
non-Hodgkin's lymphoma diagnoses between 1979 and 1981; right?
A. Yes.
Q. And these were largely farmers being studied; right?
A. Yes.
Q. So they were likely using pesticides for many years;
correct?
A. Yes.
Q. And so these people in this study were clearly using
pesticides before 1979; right?
A. Yes, probably they were.
Q. And the average latency is 20 years; right?
A. Yes.
Q. Okay. So 20 years before this is 1959 to 1961; right? Is
that math correct?
A. I guess it's correct. I don't I don't understand what
you're doing, but I guess it's correct.
<b>Q.</b> Okay. Let's look at the next study, which is the
Hardell study, and that is Exhibit 499.
MR. STEKLOFF: Permission to publish, Your Honor.
THE COURT: Any objection?
MS. MOORE: No, Your Honor.

1		THE COURT: Go ahead.
2	BY M	R. STEKLOFF:
3	Q.	And if you look at page well, first of all, let's just
4	see.	This is the Hardell study. This is the second
5	Hard	ell study; right? Because I think we heard from Dr. Ritz
6	ther	e were two
7	A.	Yes.
8	Q.	because they were both small so they needed to get more
9	numb	ers; right?
10	A.	Correct.
11	Q.	And this was published in 2002; correct?
12	A.	Yes.
13	Q.	And if you look at page 1044 in the bottom left, it shows
14	that	the diagnoses of NHL occurred between 1987 and 1990;
15	righ	t?
16	Α.	Yes.
17	Q.	And the math on that takes you from 20 years before
18	that	is 1967 to 1970; right?
19	A.	Yes.
20	Q.	And then the last study that you rely upon is the Eriksson
21	stud	y; correct?
22	A.	Yes. That's the last I mean, there were a couple other
23	stud	ies too, but that's one of them.
24	Q.	Right. The other studies were Cocco and Orsi. You were
25	much	less focused on those; right?

1	A. Yes, because they're small and they were not and the
2	results were not significant.
3	Q. Right. And you're less I'll stop there.
4	Let's look at the Eriksson paper, which is Exhibit 452.
5	MR. STEKLOFF: And permission to publish, Your Honor.
6	THE COURT: Go ahead.
7	MS. MOORE: No objection.
8	BY MR. STEKLOFF:
9	${f Q}$ . And the Eriksson paper, if we look at page 1657, shows us
10	that the diagnoses there were between 1999 and 2002; correct?
11	A. Yes.
12	Q. And 20 years, just as a pure mathematical statement,
13	20 years before that is 1979 to 1982; right?
14	A. Yes.
15	(Pause in proceedings.)
16	MR. STEKLOFF: One moment, Your Honor.
17	(Pause in proceedings.)
18	BY MR. STEKLOFF:
19	Q. So let's look at can we go back, please, to Hardell,
20	which is Exhibit 499?
21	Permission to publish.
22	And if we look at page 1044 in the Hardell study.
23	Dr. Weisenburger, we talked about this issue of questionnaires,
24	and do you see in the section there's a section called
25	"Assessment of Exposure"?

1	A. Yes.
2	<b>Q.</b> And it talks about that a questionnaire was mailed out to
3	the recipients?
4	A. (Witness examines document.) Yes.
5	Q. And can you look through the study and tell me the
6	percentage oh, if you look on the next page, in this study
7	it shows that 91 percent and 84 percent of the people who were
8	sent the questionnaire returned the questionnaire; correct?
9	A. Yes. That's pretty good.
10	${\tt Q}$ . That is pretty good. In some of the other studies do you
11	recall that it's actually lower?
12	A. I don't recall.
13	Q. Okay.
14	A. I'm sure you're going to show me.
15	Q. If I can find it, I'm going to show you. I know it
16	exists.
17	And in De Roos, that's one of the papers that's the
18	paper that you were an author on, it also breaks down the proxy
19	respondents; is that right? Do you recall that?
20	A. I'm sure it does. I don't have it handy.
21	<b>Q.</b> Okay. So look at Tab 451.
22	MR. STEKLOFF: And permission to publish, Your Honor.
23	THE COURT: Go ahead.
24	MS. MOORE: No objection.
25	

1	BY MR. STEKLOFF:
2	${f Q}$ . At Table 2 it breaks down among the cases and the controls
3	how many proxy respondents there were. Cases, that's the
4	people diagnosed with non-Hodgkin's lymphoma in Table 2 at the
5	bottom. It shows that of the cases, 37 percent the questions
6	had to be answered by proxies; correct?
7	A. (Witness examines document.) So proxies made up, it looks
8	like, 7.5 percent of the cases and 3.2 percent of the controls.
9	Q. Well, if you look on your screen, maybe we're looking at
10	different numbers, do you see it says "Respondent Status,"
11	"Self-Respondent," "Proxy Respondent."
12	A. Oh, I see. I see.
13	Q. So it was 37 percent, 37.4 percent in the cases, and
14	45 percent in the controls; right?
15	A. Yes, that's correct.
16	${f Q}_{{f \cdot}}$ Okay. And you told us before that's the potential
17	limitation of this study; right?
18	A. It is a potential limitation. We looked at it in the
19	NAPP, and it really didn't the numbers didn't change between
20	proxy and self-respondent.
21	Q. Right.
22	A. So, you know, it's always a consideration, but that's why
23	it was adjusted for in the NAPP.
24	${f Q}_{{f \cdot}}$ So I want to talk to you briefly, Dr. Weisenburger, about
25	the Agricultural Health Study. Okay?

1	In the Agricultural ah, thank you.
2	Okay. So before we do that I knew there was another
3	questionnaire let's look at the McDuffie study.
4	MR. STEKLOFF: Before we publish, permission to
5	publish, Your Honor, Exhibit 447.
6	MS. MOORE: No objection.
7	THE COURT: Go ahead.
8	BY MR. STEKLOFF:
9	${f Q}$ . And on that one, if we look at Table 2, it shows the
10	percentage of questionnaires that were returned under sorry,
11	not Table 2 under "Results," and what it told us in this
12	study, McDuffie this is one of the ones that you used in the
13	NAPP combining data; correct?
14	A. Right.
15	${f Q}$ . And it says that data from so this study, McDuffie in
16	Canada, used postal questionnaires; correct?
17	A. Correct.
18	Q. And of the 517 NHL cases, only 67 percent, still okay, but
19	67 percent returned the questionnaires; right?
20	A. Yes.
21	Q. And 48 percent of the control group returned the
22	questionnaires?
23	A. Yes.
24	<b>Q.</b> And that also, you told us earlier, could result in bias;
25	right?

1	Α.	It's possible.	
2	Q.	And do you know you haven't reviewed Dr. Ritz's	
3	test	testimony to know if she told the jury anything about these	
4	limi	tations?	
5	A.	I don't.	
6	Q.	Okay. So let's briefly talk about the Agricultural Health	
7	Stuc	ly. I think we heard some of your criticisms of the	
8	Agri	cultural Health Study yesterday; right?	
9	A.	Yes.	
10	Q.	And the jury has seen the Agricultural Health Study in	
11	2005	5. It reported that there was no association between	
12	glyphosate and non-Hodgkin's lymphoma; correct?		
13	A.	Yes.	
14	Q.	And in 2018, after more years, it reported same thing, no	
15	asso	ociation between glyphosate and non-Hodgkin's lymphoma;	
16	correct?		
17	A.	That's correct.	
18	Q.	And just to be clear, you respect the researchers and	
19	doctors who are associated with the National Cancer Institute;		
20	right?		
21	A.	Yes.	
22	Q.	And even more specifically, you respect the doctors and	
23	researchers that are part of that 2018 Agricultural Health		
24	Study publication; right?		
25	A.	Yes.	

1	Q. Okay. So let's I'm going to shift gears away from the
2	epidemiology and talk a little bit about some of the topics
3	that you finished up with this morning on direct, which is
4	specifically what you do as a pathologist. Okay?
5	THE COURT: Mr. Stekloff, let me ask you, about
6	roughly how much longer do you have? I'm wondering if we
7	should take another quick break this morning.
8	MR. STEKLOFF: Overall, Your Honor?
9	THE COURT: Yes.
10	MR. STEKLOFF: That's such a dangerous question. I
11	have at least
12	THE COURT: I won't hold you to it.
13	MR. STEKLOFF: I have at least 45 minutes to an hour I
14	would say.
15	THE COURT: Okay. Why don't we go ahead and take
16	another five-minute break. People can grab their coffee if
17	they need to or anything like that, and we'll be back in five
18	minutes.
19	THE CLERK: All rise.
20	(Recess taken at 11:03 a.m.)
21	(Proceedings resumed at 11:07 a.m.)
22	(Proceedings were heard out of the presence of the jury:)
23	THE COURT: We'll wait one more minute for plaintiff's
24	counsel to come in.
25	(Pause in proceedings.)

1	THE COURT: Dr. Weisenburger, you can go ahead and	
2	have a seat.	
3	Go ahead and bring in the jury.	
4	(Proceedings were heard in the presence of the jury:)	
5	THE CLERK: Please be seated.	
6	THE COURT: Okay. You can resume.	
7	MR. STEKLOFF: Thank you, Your Honor.	
8	<b>Q.</b> So, Dr. Weisenburger, I want to talk to you a little bit	
9	about pathology. There was very little about it on your	
10	direct, and I just want to follow-up. Okay?	
11	A. Okay.	
12	${f Q}$ . So as a pathologist, in your clinical care, both at the	
13	University of Nebraska and at City of Hope, your focus is on	
14	diagnosing different conditions; correct?	
15	A. Yes.	
16	<b>Q.</b> And so what happens, just so the jury understands, is	
17	that, for example, when a biopsy is taken, you are able to	
18	slice a piece of that biopsy and then review it under a	
19	microscope; correct?	
20	A. Yes.	
21	${f Q}$ . There are different stains so you as a pathologist can	
22	and your colleagues can use different stains to look for	
23	different characteristics; right?	
24	A. Yes.	
25	${f Q}$ . And then based on that, looking through a microscope, you	

1	will be able to make or potentially be able to make a	
2	diagnosis of a condition; right?	
3	A. Yes.	
4	Q. And so when we're talking about non-Hodgkin's lymphoma,	
5	that's what happens? Let's just use Mr. Hardeman. That core	
6	biopsy was sent to a pathologist who stained it and looked	
7	under a slide and diagnosed Mr. Hardeman with non-Hodgkin's	
8	lymphoma; correct?	
9	A. Yes.	
10	Q. And I think you told us earlier that's why typically	
11	you're not involved in speaking to patients; right?	
12	A. Correct. We work our work is mainly in the laboratory	
13	behind the scenes.	
14	${f Q}$ . Yes. And you're also, then, not responsible for treating	
15	patients. So once that diagnosis of non-Hodgkin's lymphoma	
16	happens, the patient is then treated by an oncologist; correct?	
17	A. Yes.	
18	${f Q}$ . Maybe in consultation with other types of doctors	
19	depending on the specifics of the patient; right?	
20	A. But often what we tell them determines how they treat the	
21	patient. So in many ways, they treat the patients based on	
22	what we tell them.	
23	${f Q}$ . Exactly. So you have an important role in the treatment	
24	of patients with non-Hodgkin's lymphoma; right?	
25	A. Yes.	

1	${f Q}_{{f \cdot}}$ Okay. And when you look through any tissue on a slide,	
2	you cannot tell whether someone used Roundup; correct?	
3	A. You cannot, that's correct.	
4	Q. There is no what's called a biomarker, there's no marker	
5	in a slide, in a cell, that says "This person used Roundup as	
6	compared to another person"; correct?	
7	A. Yes.	
8	Q. Yes, correct; right?	
9	A. Yes, that's correct.	
10	Q. Okay. And there's no test that you can use, there's no	
11	stain, there's no other test in any way that you can use to	
12	tell whether a patient used Roundup or not; correct?	
13	A. Yes, that's correct.	
14	Q. And that's all true with respect to Mr. Hardeman as well;	
15	correct?	
16	A. Yes.	
17	Q. There's nothing in any of his in his biopsy sorry	
18	from his biopsy, from that tissue that would tell a pathologist	
19	or anyone else looking at that tissue whether or not he used	
20	Roundup; correct?	
21	A. Yes. And that's the reason why I don't try to tell	
22	oncologists those kind of things because I don't have that	
23	information.	
24	${f Q}$ . Right. But you also don't tell them to seek out that	
25	information; correct?	

1	A. I don't because they it's not important to them.	
2	They're interested in treating the patient, not trying to	
3	figure out what happened 10 or 20 years ago.	
4	Q. I mean, Dr. Weisenburger, I don't want to redo everything	
5	we did this morning, but you told us this morning oncologists	
6	would want to know the cause of their patient's NHL if they	
7	could; right?	
8	A. If it's obvious.	
9	Q. Only if it's obvious?	
10	A. Yeah, because they wouldn't know otherwise.	
11	Q. They would know if they ask; right?	
12	A. They might not even know if they asked.	
13	${f Q}$ . Okay. Now, Dr. Weisenburger, you're not able to look at	
14	anything in Mr. Hardeman's slides all the questions that I'm	
15	asking about non-Hodgkin's lymphoma, they also apply to diffuse	
16	large B-cell lymphoma; correct?	
17	A. Yes.	
18	Q. It doesn't matter I mean, whether you have diffuse	
19	large B-cell lymphoma or any other type of non-Hodgkin's	
20	lymphoma, there's nothing a pathologist can do to see that a	
21	patient used or did not use Roundup; correct?	
22	A. That's correct.	
23	Q. And so if you had two different patients, two different	
24	tumors with diffuse large B-cell lymphoma and I told you one	
25	used Roundup, the other didn't use Roundup, when you're looking	

1	through the slides, you couldn't tell which was which; right?	
2	A. That's correct.	
3	Q. You would have no idea which one used Roundup; right?	
4	A. I wouldn't.	
5	${f Q}$ . Okay. And I think you talked a little bit about this this	
6	morning, but that's, in fact, why you didn't review	
7	Mr. Hardeman's the slides where you were able to make a	
8	diagnoses of non-Hodgkin's lymphoma, you didn't have those and	
9	you didn't review those before completing your opinions in this	
10	case; right?	
11	A. Yes. I try to do that before I complete my opinion, but I	
12	wasn't able in this case.	
13	${f Q}_{{f \cdot}}$ Okay. And you reviewed the pathology report from	
14	Mr. Hardeman's doctor back in 2015; correct?	
15	A. Yes.	
16	Q. You also know that Dr. Arber, an expert for Monsanto,	
17	reviewed those slides; correct?	
18	A. Yes.	
19	Q. And you respect Dr. Arber; right?	
20	A. Yes, I do.	
21	Q. You, I think, know him because I think you run in the same	
22	circles; right?	
23	A. Yes.	
24	Q. And you see him at conferences, for example; correct?	
25	A. Yes.	

1	Q. And he's a well-respected pathologist; right?	
2	A. Yes, he is.	
3	<b>Q.</b> Doctor oh, I also want to ask you while we're on this	
4	topic, Dr. Levine, she's a very well-respected oncologist;	
5	right?	
6	A. Yes, she is.	
7	<b>Q.</b> She, in fact, hired you at City of Hope; right?	
8	A. Yes, she did.	
9	Q. She also until recently was the chief medical officer;	
10	correct?	
11	A. Yes.	
12	${f Q}$ . So she in some ways oversaw all of the oncologists, all of	
13	the pathologists, and all of the elite doctors who practice at	
14	City of Hope; right?	
15	A. That's correct.	
16	Q. And you respect her and her opinions; correct?	
17	A. Yes, for the most part I do.	
18	${\tt Q}$ . You disagree with her on some opinions to be clear, but	
19	you respect her?	
20	A. Yes.	
21	<b>Q.</b> Okay. Now, let's talk about idiopathic. You used that	
22	word toward the end of your direct. Do you recall that?	
23	A. Yes.	
24	${f Q}$ . And before we do that, let's talk about what a risk factor	
25	is as compared to a cause because I don't think that's been	

1	made	very clear. Okay?
2	Α.	Okay.
3	Q.	So on your chart for your differential, you had known risk
4	facto	rs; right?
5	Α.	Yes.
6	Q.	And a risk factor is something that statistically
7	incre	ases a person's likelihood of developing a disease; right?
8	Α.	It predicts it, yes.
9	Q.	Okay. It doesn't mean that it automatically is the cause
10	of th	e disease. It just statistically predicts a greater
11	likel	ihood that the person might develop the disease; right?
12	A.	Yes, that's correct.
13	Q.	Okay. So if I write "increases likelihood of disease," is
14	that	a fair characterization?
15	Α.	Yes.
16	Q.	Now, a cause is something different; right? The way
17	you'r	e using cause in this courtroom; correct?
18	Α.	Yes. I have I consider there are risk there are
19	risk	factors that are noncausative. We talked about that
20	yeste	rday. And then there are risk factors that are actually
21	cause	s of non-Hodgkin's lymphoma.
22	Q.	Well, that's but that's a different question. Let's
23	talk	about that.
24		First of all, you can't point me to any peer-reviewed
25	liter	ature that differentiates between a causative risk factor

1	and a noncausative risk factor; right?	
2	A. Probably not.	
3	${f Q}$ . Okay. But regardless of whether you view something as a	
4	causative risk factor so let's just use an example.	
5	Hepatitis B you agree is, in your words, a causative risk	
6	factor; right?	
7	A. Yes.	
8	Q. For non-Hodgkin's lymphoma	
9	A. Yes.	
10	Q correct?	
11	A. Yes.	
12	Q. If someone had a history of active hepatitis B, it	
13	increases their likelihood of developing non-Hodgkin's	
14	lymphoma; right?	
15	A. No. If they have chronic active hepatitis at the time	
16	they're diagnosed with large B-cell lymphoma, then it's likely	
17	the cause.	
18	Q. Okay.	
19	<b>A.</b> But just having a history of it doesn't really increase	
20	risk.	
21	Q. Okay. You don't think that there are studies that show	
22	that you're at an increased risk if you have a history of	
23	hepatitis B?	
24	A. If you look carefully at the studies, it's the people who	
25	have chronic active hepatitis either B or C that get	

1	non-Hodgkin's lymphoma. If people are immune to the	
2	hepatitis B or hepatitis C and they don't have active chronic	
3	infection, they're not at increased risk for non-Hodgkin's	
4	lymphoma.	
5	<b>Q.</b> We're going to talk about hepatitis B and hepatitis C, so	
6	I'll rephrase my question.	
7	If you have active hepatitis B, it increases your risk of	
8	developing non-Hodgkin's lymphoma; correct?	
9	A. Yes.	
10	Q. If you have active hepatitis B, you still could never	
11	develop non-Hodgkin's lymphoma; right?	
12	A. Yeah. The chances are that you wouldn't.	
13	Q. Exactly.	
14	And if you have active hepatitis B, just because you have	
15	active hepatitis B, it doesn't mean automatically that that is	
16	the cause of your non-Hodgkin's lymphoma; correct?	
17	A. Well, you'd have to look at all the other causes. You'd	
18	have to you'd have to do an analysis like I did.	
19	${f Q}_{f \cdot}$ Okay. Just because you had exposure to a causative risk	
20	factor does not automatically mean that causative risk factor	
21	is, in fact, what caused your non-Hodgkin's lymphoma; right?	
22	A. That's true.	
23	Q. So that's why it's important to distinguish between a risk	
24	factor and a cause because you can be exposed to a causative	
25	risk factor and it still may not be the cause of your	

1	non-Hodgkin's lymphoma; right?	
2	A.	That's possible.
3	Q.	Okay. So a cause is something different, and I want to
4	focu	us on a cause in an individual like Mr. Hardeman.
5		A cause is something you are saying was the thing that
6	actu	ally more likely than not led to the development of
7	non-Hodgkin's lymphoma; right?	
8	A.	Yes.
9	Q.	Without that, in your opinion, he probably wouldn't have
10	deve	eloped non-Hodgkin's lymphoma; right?
11	A.	It would certainly be less likely.
12	Q.	Okay. So cause equals can I write the thing that led
13	to r	non-Hodgkin's lymphoma?
14	A.	Yes.
15	Q.	But you agree with me, Dr. Weisenburger, that there is a
16	difference between a risk factor and the actual cause of a	
17	pers	son's non-Hodgkin's lymphoma; right?
18	A.	Yeah. Well, risk factors I think that increase risk and
19	ther	, you know, usually there's one thing or one thing that
20	caus	ses the non-Hodgkin's lymphoma but sometimes you don't have
21	any risk factors, and in those cases you say, "Well, gee, I	
22	don '	t know what caused it. It's idiopathic."
23	Q.	We're going to talk about that in a moment.
24		And just to be clear, when you're talking about cause
25	usir	ng your differential method that you used in this courtroom,

you're saying to the jury, and you used these words, more likely than not it's Roundup that led to his NHL; right? A. Yes.
A. Yes.
<b>Q.</b> And more likely than not is 50.1 percent; correct?
A. Anything above that.
Q. Yeah. And in your clinical practice well, let's
actually use peer-reviewed journals.
In peer-reviewed journals, the standard is not
50.1 percent; right?
A. No. That's a legal standard, 51 50.1, that's a legal
standard. It's not a medical standard.
Q. Okay. Also, if you have patients, if something is
50.1 percent, you don't go tell them, "This is the cause of
your non-Hodgkin's lymphoma"; right?
A. I don't do this in my clinical practice, but if
${f Q}$ . Well, let me ask a different question about cause. You do
make diagnoses; right?
MS. MOORE: Excuse me, Your Honor. He was in the
middle of a word when he interrupted him.
THE COURT: Sustained.
You can finish your answer.
THE WITNESS: I lost my train of thought.
BY MR. STEKLOFF:
Q. You were saying that in your clinical practice, you
don't I think you were saying you don't

1	<b>A.</b> So I'll give you a hypothetical. So what if a patient has
2	pneumonia or let's say what if the patient has lung cancer.
3	Okay? And I look at the lung cancer and I say, "It's lung
4	cancer." And the patient has a 40-year history of smoking
5	three packs a day. You know, it's more likely than not that
6	the smoking caused the lung cancer because we know smoking is a
7	strong risk factor for lung cancer.
8	So it's the same kind of it's the same kind of logic.
9	Okay? We can't be absolutely sure that smoking caused the
10	cancer, but it's more likely than not that it did cause the
11	cancer. In fact, it's very likely that it caused the cancer.
12	Q. Right. Higher than 50.1 percent; right?
13	A. Yeah, probably higher than 51 percent 50.1 percent.
14	${f Q}$ . Okay. And what you do focus on in your clinical care is
15	making diagnoses; right?
16	A. Yes.
17	Q. When you are making a diagnosis, if it is 50.1 percent,
18	you don't go tell the other doctors this is the diagnosis. You
19	run other tests, right?
20	A. For making diagnosis we have to be much more sure than
21	that, absolutely.
22	Q. Let's now talk about idiopathic. Idiopathic means the
23	cause is unknown, correct?
24	A. Yes.
25	${f Q}$ . And you in your career have diagnosed and been involved in

1	the treatment of thousands of patients with non-Hodgkin's
2	lymphoma; is that fair?
3	A. Yes.
4	<b>Q.</b> And is it fair to say that probably at least 70 percent of
5	the cases of non-Hodgkin's lymphoma that you have diagnosed
6	have been idiopathic?
7	A. Well, that's a guesstimate that I made when asked. You
8	know, it's it is a guesstimate. I never sat down and tried
9	to figure that out but, you know, if you look at all the
10	causes, it's probably a good guesstimate.
11	${f Q}$ . Right. But what I want to be clear about is that means
12	that 70 percent, guesstimate, of the patients that you have
13	been treated, the doctors were not able to tell the patient
14	what the cause of his or her non-Hodgkin's lymphoma was, right?
15	A. Yes, that's true. But that is often because they don't do
16	a very detailed history and analysis to try to figure out what
17	it is. So, you know, it might be less if they did a very
18	detailed history and, you know, asked about occupations and
19	exposures and all those things. It might it might be less,
20	but, you know, I think in today's practical world, it is
21	probably about 70 percent.
22	<b>Q.</b> You agree, though, that the cause of a patient's
23	non-Hodgkin's lymphoma is unknown in most cases,right?
24	A. Yes.
25	<b>Q.</b> And in the other approximately 30 percent, just to be

1	clear, it is things like Epstein-Barr or HIV or the other
2	autoimmune diseases or viral infections or hepatitis, right?
3	A. Yeah, the things that are obvious when you examine the
4	patient and take the history.
5	Q. It is not Roundup or glyphosate, correct?
6	A. What is not Roundup or glyphosate?
7	<b>Q.</b> In the other 30 percent when your patients where it
8	hasn't been idiopathic, it has not been
9	A. No. Because as we said, physicians don't ask about
10	Roundup. They don't even often ask about pesticides. Unless
11	it is a farmer and he volunteers it, they might ask about it.
12	So often that's the reason physicians don't know what the
13	causes are because they don't pursue it in detail.
14	<b>Q.</b> Of the 70 percent that are idiopathic, you agree that
15	those patients still have some risk factors in many of those
16	cases for developing non-Hodgkin's lymphoma, right?
17	A. Sure. We know their age and their sex and their race, so
18	those are some risk factors that we do know. We know their
19	weight; but after that, we sometimes don't know anything more
20	than that.
21	Q. Well, they may have had a history let's not talk about
22	hepatitis. But they may have had a history of some other
23	autoimmune disease or viral problem or immunosuppression
24	problem that may have increased their risk, but they are still
25	considered idiopathic, correct?

1	
1	A. No. If you know they have a factor that would have
2	increased their risk and it is a real causative factor,
3	obviously you would have to take a detailed history and look at
4	the timeline and know the whole story; but, you know, if they
5	had rheumatoid arthritis and they were being treated and then
6	developed non-Hodgkin's lymphoma, you would probably attribute
7	that non-Hodgkin's lymphoma to the rheumatoid arthritis or the
8	treatment for rheumatoid arthritis. You wouldn't say that was
9	idiopathic.
10	Q. Let's say someone had a history of chronic inflammation
11	but that wasn't current. You wouldn't know whether it was the
12	chronic you wouldn't say that that was the cause. It was a
13	risk factor, but you wouldn't go tell that patient that was the
14	cause, right?
15	A. I mean, you would have to investigate it more clearly.
16	Q. Okay. Now, in people who are idiopathic who have
17	idiopathic cancers, where you can't identify the cause, they
18	still have genetic mutations that occur that lead to the
19	development of non-Hodgkin's lymphoma, right?
20	A. Yes.
21	${f Q}$ . And it is just unexplained in some situations why those
22	genetic mutations occurred, right?
23	A. Yes.
24	Q. And even people who use Roundup could have unexplained
25	genetic mutations that occur, correct?

the answer to that question. Q. Okay. To the best of your knowledge the vast majority of patients with non-Hodgkin's lymphoma never were exposed to Roundup, correct? A. I think yes, I think that's correct. Q. To the best of your knowledge, the vast majority of patients with diffuse large B-cell lymphoma were never exposed to Roundup, correct? A. I don't really know the answer to that. My guess is that most of them wouldn't have been exposed, at least at high doses like Mr. Hardeman. Q. And 70 percent of those patients by your estimate you can't tell what the cause is. It was idiopathic, right? A. Yes, more or less. Q. And, in fact, using your differential, had Mr. Hardeman never been exposed to Roundup, you would say his NHL was idiopathic, right? A. Well, I would probably say, Well, he's obese. Maybe that was the cause, but I wouldn't be very sure, okay, because	1	A. It's possible. I don't I don't know. We don't know
<ul> <li>4 patients with non-Hodgkin's lymphoma never were exposed to</li> <li>5 Roundup, correct?</li> <li>6 A. I think yes, I think that's correct.</li> <li>7 Q. To the best of your knowledge, the vast majority of</li> <li>8 patients with diffuse large B-cell lymphoma were never exposed</li> <li>9 to Roundup, correct?</li> <li>10 A. I don't really know the answer to that. My guess is that</li> <li>11 most of them wouldn't have been exposed, at least at high doses</li> <li>12 like Mr. Hardeman.</li> <li>13 Q. And 70 percent of those patients by your estimate you</li> <li>14 can't tell what the cause is. It was idiopathic, right?</li> <li>15 A. Yes, more or less.</li> <li>16 Q. And, in fact, using your differential, had Mr. Hardeman</li> <li>17 never been exposed to Roundup, you would say his NHL was</li> <li>18 idiopathic, right?</li> <li>19 A. Well, I would probably say, Well, he's obese. Maybe that</li> <li>20 was the cause, but I wouldn't be very sure, okay, because</li> </ul>	2	the answer to that question.
<ul> <li>Roundup, correct?</li> <li>A. I think yes, I think that's correct.</li> <li>Q. To the best of your knowledge, the vast majority of</li> <li>patients with diffuse large B-cell lymphoma were never exposed</li> <li>to Roundup, correct?</li> <li>A. I don't really know the answer to that. My guess is that</li> <li>most of them wouldn't have been exposed, at least at high doses</li> <li>like Mr. Hardeman.</li> <li>Q. And 70 percent of those patients by your estimate you</li> <li>can't tell what the cause is. It was idiopathic, right?</li> <li>A. Yes, more or less.</li> <li>Q. And, in fact, using your differential, had Mr. Hardeman</li> <li>never been exposed to Roundup, you would say his NHL was</li> <li>idiopathic, right?</li> <li>A. Well, I would probably say, Well, he's obese. Maybe that</li> <li>was the cause, but I wouldn't be very sure, okay, because</li> </ul>	3	${f Q}$ . Okay. To the best of your knowledge the vast majority of
<ul> <li>A. I think yes, I think that's correct.</li> <li>Q. To the best of your knowledge, the vast majority of</li> <li>patients with diffuse large B-cell lymphoma were never exposed</li> <li>to Roundup, correct?</li> <li>A. I don't really know the answer to that. My guess is that</li> <li>most of them wouldn't have been exposed, at least at high doses</li> <li>like Mr. Hardeman.</li> <li>Q. And 70 percent of those patients by your estimate you</li> <li>can't tell what the cause is. It was idiopathic, right?</li> <li>A. Yes, more or less.</li> <li>Q. And, in fact, using your differential, had Mr. Hardeman</li> <li>never been exposed to Roundup, you would say his NHL was</li> <li>idiopathic, right?</li> <li>A. Well, I would probably say, Well, he's obese. Maybe that</li> <li>was the cause, but I wouldn't be very sure, okay, because</li> </ul>	4	patients with non-Hodgkin's lymphoma never were exposed to
<ul> <li>7 Q. To the best of your knowledge, the vast majority of</li> <li>8 patients with diffuse large B-cell lymphoma were never exposed</li> <li>9 to Roundup, correct?</li> <li>A. I don't really know the answer to that. My guess is that</li> <li>11 most of them wouldn't have been exposed, at least at high doses</li> <li>12 like Mr. Hardeman.</li> <li>13 Q. And 70 percent of those patients by your estimate you</li> <li>14 can't tell what the cause is. It was idiopathic, right?</li> <li>A. Yes, more or less.</li> <li>16 Q. And, in fact, using your differential, had Mr. Hardeman</li> <li>17 never been exposed to Roundup, you would say his NHL was</li> <li>18 idiopathic, right?</li> <li>A. Well, I would probably say, Well, he's obese. Maybe that</li> <li>20 was the cause, but I wouldn't be very sure, okay, because</li> </ul>	5	Roundup, correct?
<ul> <li>8 patients with diffuse large B-cell lymphoma were never exposed</li> <li>9 to Roundup, correct?</li> <li>10 A. I don't really know the answer to that. My guess is that</li> <li>11 most of them wouldn't have been exposed, at least at high doses</li> <li>12 like Mr. Hardeman.</li> <li>13 Q. And 70 percent of those patients by your estimate you</li> <li>14 can't tell what the cause is. It was idiopathic, right?</li> <li>15 A. Yes, more or less.</li> <li>16 Q. And, in fact, using your differential, had Mr. Hardeman</li> <li>17 never been exposed to Roundup, you would say his NHL was</li> <li>18 idiopathic, right?</li> <li>19 A. Well, I would probably say, Well, he's obese. Maybe that</li> <li>20 was the cause, but I wouldn't be very sure, okay, because</li> </ul>	6	A. I think yes, I think that's correct.
<ul> <li>9 to Roundup, correct?</li> <li>A. I don't really know the answer to that. My guess is that</li> <li>11 most of them wouldn't have been exposed, at least at high doses</li> <li>12 like Mr. Hardeman.</li> <li>13 Q. And 70 percent of those patients by your estimate you</li> <li>14 can't tell what the cause is. It was idiopathic, right?</li> <li>15 A. Yes, more or less.</li> <li>16 Q. And, in fact, using your differential, had Mr. Hardeman</li> <li>17 never been exposed to Roundup, you would say his NHL was</li> <li>18 idiopathic, right?</li> <li>19 A. Well, I would probably say, Well, he's obese. Maybe that</li> <li>20 was the cause, but I wouldn't be very sure, okay, because</li> </ul>	7	${f Q}$ . To the best of your knowledge, the vast majority of
<ul> <li>A. I don't really know the answer to that. My guess is that most of them wouldn't have been exposed, at least at high doses like Mr. Hardeman.</li> <li>Q. And 70 percent of those patients by your estimate you can't tell what the cause is. It was idiopathic, right?</li> <li>A. Yes, more or less.</li> <li>Q. And, in fact, using your differential, had Mr. Hardeman never been exposed to Roundup, you would say his NHL was idiopathic, right?</li> <li>A. Well, I would probably say, Well, he's obese. Maybe that was the cause, but I wouldn't be very sure, okay, because</li> </ul>	8	patients with diffuse large B-cell lymphoma were never exposed
most of them wouldn't have been exposed, at least at high doses like Mr. Hardeman. Q. And 70 percent of those patients by your estimate you can't tell what the cause is. It was idiopathic, right? A. Yes, more or less. Q. And, in fact, using your differential, had Mr. Hardeman never been exposed to Roundup, you would say his NHL was idiopathic, right? A. Well, I would probably say, Well, he's obese. Maybe that was the cause, but I wouldn't be very sure, okay, because	9	to Roundup, correct?
<ul> <li>12 like Mr. Hardeman.</li> <li>13 Q. And 70 percent of those patients by your estimate you</li> <li>14 can't tell what the cause is. It was idiopathic, right?</li> <li>15 A. Yes, more or less.</li> <li>16 Q. And, in fact, using your differential, had Mr. Hardeman</li> <li>17 never been exposed to Roundup, you would say his NHL was</li> <li>18 idiopathic, right?</li> <li>19 A. Well, I would probably say, Well, he's obese. Maybe that</li> <li>20 was the cause, but I wouldn't be very sure, okay, because</li> </ul>	10	A. I don't really know the answer to that. My guess is that
<ul> <li>Q. And 70 percent of those patients by your estimate you</li> <li>can't tell what the cause is. It was idiopathic, right?</li> <li>A. Yes, more or less.</li> <li>Q. And, in fact, using your differential, had Mr. Hardeman</li> <li>never been exposed to Roundup, you would say his NHL was</li> <li>idiopathic, right?</li> <li>A. Well, I would probably say, Well, he's obese. Maybe that</li> <li>was the cause, but I wouldn't be very sure, okay, because</li> </ul>	11	most of them wouldn't have been exposed, at least at high doses
<pre>14 can't tell what the cause is. It was idiopathic, right? 15 A. Yes, more or less. 16 Q. And, in fact, using your differential, had Mr. Hardeman 17 never been exposed to Roundup, you would say his NHL was 18 idiopathic, right? 19 A. Well, I would probably say, Well, he's obese. Maybe that 20 was the cause, but I wouldn't be very sure, okay, because</pre>	12	like Mr. Hardeman.
<ul> <li>15 A. Yes, more or less.</li> <li>16 Q. And, in fact, using your differential, had Mr. Hardeman</li> <li>17 never been exposed to Roundup, you would say his NHL was</li> <li>18 idiopathic, right?</li> <li>19 A. Well, I would probably say, Well, he's obese. Maybe that</li> <li>20 was the cause, but I wouldn't be very sure, okay, because</li> </ul>	13	Q. And 70 percent of those patients by your estimate you
<ul> <li>Q. And, in fact, using your differential, had Mr. Hardeman</li> <li>never been exposed to Roundup, you would say his NHL was</li> <li>idiopathic, right?</li> <li>A. Well, I would probably say, Well, he's obese. Maybe that</li> <li>was the cause, but I wouldn't be very sure, okay, because</li> </ul>	14	can't tell what the cause is. It was idiopathic, right?
<pre>17 never been exposed to Roundup, you would say his NHL was 18 idiopathic, right? 19 A. Well, I would probably say, Well, he's obese. Maybe that 20 was the cause, but I wouldn't be very sure, okay, because</pre>	15	A. Yes, more or less.
<pre>18 idiopathic, right? 19 A. Well, I would probably say, Well, he's obese. Maybe that 20 was the cause, but I wouldn't be very sure, okay, because</pre>	16	${f Q}$ . And, in fact, using your differential, had Mr. Hardeman
<ul> <li>19 A. Well, I would probably say, Well, he's obese. Maybe that</li> <li>20 was the cause, but I wouldn't be very sure, okay, because</li> </ul>	17	never been exposed to Roundup, you would say his NHL was
20 was the cause, but I wouldn't be very sure, okay, because	18	idiopathic, right?
	19	A. Well, I would probably say, Well, he's obese. Maybe that
21 everybody has some risk for developing non-Hodgkin's lymphoma,	20	was the cause, but I wouldn't be very sure, okay, because
	21	everybody has some risk for developing non-Hodgkin's lymphoma,
22 even people with no risk factors.	22	even people with no risk factors.
23 Q. Can you please turn to your binder 3, and there is a	23	${f Q}$ . Can you please turn to your binder 3, and there is a
24 tab I will tell you what tab it is. This is your	24	tab I will tell you what tab it is. This is your
25 December 20th testimony.	25	December 20th testimony.

1	A. Volume 3?
2	Q. Yes, Volume 3, Dr. Weisenburger. And this is tab
3	Number 9. And I'm looking at page 96 lines 20 through 25.
4	A. Page 96?
5	Q. Yes, Dr. Weisenburger.
6	MR. STEKLOFF: Your Honor, I would ask for permission
7	to read page 96, lines 20 through 25.
8	THE COURT: Any objection?
9	MS. MOORE: No, Your Honor.
10	THE COURT: Go ahead.
11	BY MR. STEKLOFF
12	${f Q}$ . So you were asked, Dr. Weisenburger: So if you have a
13	patient that has the same background as Mr. Hardeman but no
14	Roundup exposure, I should say, what caused his non-Hodgkin's
15	lymphoma?
16	And your answer was: We wouldn't know. It would be
17	considered idiopathic.
18	Correct?
19	A. Yeah, I would still stand by that.
20	${f Q}$ . Okay. So you agree that Mr. Hardeman could have been
21	diagnosed with the exact same diffuse large B-cell lymphoma
22	without exposure to Roundup, correct?
23	<b>A.</b> It's possible, not as likely but it is possible.
24	Q. Let's look at that same deposition, page 93, lines 1
25	through 5.

1		MR. STEKLOFF: Permission to read, Your Honor.
2		THE COURT: Any objection?
3		MS. MOORE: No, Your Honor.
4	BY M	IR. STEKLOFF
5	Q.	And you were asked: And you would agree that Mr. Hardeman
6	coul	d have been diagnosed with the exact same diffuse large
7	B-ce	ell lymphoma without exposure to Roundup, true?
8		And your answer was: It's possible.
9		Right?
10	A.	It is possible.
11	Q.	So I want to talk about your going into the risk
12	fact	cors in your in the differential that you used here in
13	the	courtroom, okay?
14	A.	All right.
15	Q.	We agree that age is a risk factor, right?
16	A.	Yes.
17	Q.	You agree that diffuse large B-cell lymphoma developing
18	diff	use large B-cell lymphoma is a function of age, correct?
19	A.	Yes. The older you get, the higher your risk.
20	Q.	Okay. And Mr. Hardeman was 66 when he was diagnosed with
21	diff	use large B-cell lymphoma, right?
22	A.	Yes.
23	Q.	And being above 60 puts him at an increased risk of
24	deve	eloping it, right?
25	Α.	Yes.

1	Q.	Developing
2	A.	Yes.
3	Q.	Okay. But you, under your differential, would never say
4	that	age is the cause of someone's non-Hodgkin's lymphoma,
5	righ	ut?
6	A.	I would not.
7	Q.	You agree that weight can be a risk factor for developing
8	non-	Hodgkin's lymphoma, correct?
9	A.	Yes.
10	Q.	And you agree it was a risk factor for Mr. Hardeman,
11	corr	rect?
12	A.	Yes.
13	Q.	And you said that gave him a 30 percent chance of an
14	incr	reased risk of 30 percent of developing the diffuse large
15	B-ce	ell lymphoma that he developed, correct?
16	A.	Yes.
17	Q.	But you ruled that out based on the 30 percent, right?
18	A.	No. I thought it was a minor risk factor.
19	Q.	So it may have had a minor contribution to his development
20	of c	liffuse large B-cell lymphoma?
21	A.	It is possible.
22	Q.	Okay. Now, gender is a risk factor, right?
23	A.	Yes.
24	Q.	But you would never say if you are male, you are more
25	like	ely to develop non-Hodgkin's lymphoma, right?

1	Α.	True.
2	Q.	But you would never say that that was the cause, correct?
3	Α.	I wouldn't.
4	Q.	Clearly there are things about being a male as compared to
5	a fe	emale that increase your chance of developing some genetic
6	mut <i>e</i>	ation, correct?
7	A.	It must be, but we don't know what it is.
8	Q.	Same with age, right? The longer you live, the more
9	like	ely you are to develop a to have a genetic mutation that
10	lead	ds to non-Hodgkin's lymphoma, correct?
11	Α.	That is probably one of the reasons, yes.
12	Q.	Okay. And same with race, that is another thing you
13	ment	tioned yesterday, right?
14	Α.	Yes.
15	Q.	But you would never consider age, gender or race the cause
16	of s	someone's non-Hodgkin's lymphoma, correct?
17	A.	I wouldn't tell them that that was the cause, no.
18	Q.	Right. It would be idiopathic, correct?
19	A.	Yes. It would be idiopathic, if there were no other risk
20	fact	cors.
21	Q.	But in Mr. Hardeman's case, all of those things his
22	age,	his gender and his race statistically increased his
23	char	nces of developing diffuse large B-cell lymphoma, right?
24	Α.	Yes, compared to people who don't have those
25	char	racteristics.

1	Q. So let's talk for a moment about hepatitis B. Hepatitis B
2	is a risk factor for the development of non-Hodgkin's lymphoma,
3	right?
4	<b>A.</b> Yes, chronic active infection with hepatitis B is a risk
5	factor.
6	<b>Q.</b> And you agree that hepatitis B infection is also a is
7	also a causative risk factor, right?
8	A. Yes.
9	Q. So from well, let's talk about how hepatitis B works.
10	People can be exposed to hepatitis B, correct?
11	A. Right.
12	Q. And then at some point it may be active in their
13	bloodstream, right?
14	<b>A.</b> Right. So they get exposed to hepatitis B, and they can
15	have a mild illness or no illness and become immune to it,
16	okay. That's probably the most common scenario or they can get
17	a chronic active infection in their liver, which leads to
18	hepatitis and cirrhosis.
19	<b>Q.</b> Well, with hepatitis B, while it is active if it is
20	active, it can cause genetic mutations, correct?
21	<b>A.</b> If you have a chronic active infection with hepatitis B,
22	yes, that's true. If you just have an infection and recover
23	from it and you become immune to it, it's highly unlikely.
24	${f Q}$ . And you told us yesterday that Mr. Hardeman was exposed to
25	hepatitis B in 19 I think you said 1966, right?

,	
1	A. We don't really know, but that's the best guess, yes.
2	Q. Sometime in the mid 1960s is the best guess.
3	<b>A.</b> Probably. He didn't really find out until 2005 that he
4	had hepatitis B or C. So it is just a guestimate going
5	backwards, but that is probably the best guess.
6	<b>Q.</b> Right. And you don't know during that period from 1966 to
7	2005 if, at any point, it was an active infection impacting
8	him his liver and the rest of his body, right?
9	A. With what.
10	Q. With hepatitis B?
11	A. We don't know.
12	Q. And if it was, it could have been causing genetic
13	mutations during that time period, correct?
14	A. Yes, it could have.
15	<b>Q.</b> Okay. And now you told the jury that the fact that in
16	2005 it was not active meant that he was immune to it, correct?
17	A. All the we don't know what the actual test results
18	were, but his physicians did testing for hepatitis B and
19	hepatitis C, and they told him that he was immune to
20	hepatitis B. So they focused on hepatitis C.
21	<b>Q.</b> But with both hepatitis B and hepatitis C, those
22	conditions, even if they are not apparent on a test that is
23	run, they can still be in low levels in your bloodstream but
24	undetectable, right?
25	A. That's true.

WEISENBURGER - CROSS / STEKLOFF

1	Q. So even with hepatitis C after you go through that
2	antiviral therapy and then you get a negative test on the tests
3	that we that you showed yesterday, there still could be
4	hepatitis C that is sort of on very low levels undetectable in
5	the bloodstream, right?
6	A. Yes, or in the liver, yes.
7	${\tt Q}$ . Okay. And that's exactly why in Mr. Hardeman's case the
8	doctors in 2015 wanted to make sure it didn't come back, right?
9	A. Yes.
10	Q. That's why they treated him so his hepatitis B wouldn't
11	come back after his diagnosis, correct?
12	A. Yes.
13	Q. And that's why they tested him for his hepatitis C, to
14	make sure issue it didn't come back, right?
15	A. Yes.
16	Q. So, in fact, when you tell the jury that he is immune,
17	that's not completely accurate, right, because it may have
18	still been there and it may have returned, correct?
19	A. Well, by immune I don't mean that it went away. What you
20	mean by immune is that the body keeps the virus in check and
21	doesn't allow it to expand or cause disease. So that's the way
22	it is with viruses. Sometimes they persist at low levels in a
23	latent state kind of hiding in certain cells in the body, and
24	the immune system keeps them there, and it doesn't allow them
25	to cause disease. And that's true of hepatitis B and

1	hepatitis C.
2	Q. So that's what you mean by immune?
3	A. That's what I mean by immune.
4	Q. So that wasn't clarified either yesterday or today,
5	right?
6	A. I'm happy we clarified it.
7	Q. Okay. I'm happy we clarified it as well.
8	So going back to hepatitis B, you agree that someone who
9	has, at some point, an active hepatitis B infection, it can
10	cause genetic mutations, correct?
11	A. Yes.
12	Q. You can't rule out that at some point between 1966 and
13	2005 Mr. Hardeman had an active hepatitis B infection, correct?
14	A. I can't. We don't know we don't know.
15	Q. And so you can't rule out that if he had an active
16	hepatitis B infection at any point between 1966 and 2005 it may
17	have caused genetic mutations, right?
18	A. It may have, yes.
19	Q. And people with a history of hepatitis B who have never
20	been exposed to Roundup do, in fact, develop non-Hodgkin's
21	lymphoma, right?
22	A. I'm sorry. Ask that question again.
23	Q. No problem. People with a history of hepatitis B who have
24	never used Roundup do, in fact, develop diffuse large B-cell
25	lymphoma, correct?

1	A. Yes, people who have an ongoing active chronic infection
2	of hepatitis B, they can develop non-Hodgkin's lymphoma due to
3	hepatitis B.
4	${\tt Q}$ . Let's talk about hepatitis C. First of all, you agree
5	that active chronic hepatitis C is a risk factor for the
6	development of non-Hodgkin's lymphoma, correct?
7	A. Yes.
8	${f Q}$ . And same thing with hepatitis B, your best estimate is
9	that Mr. Hardeman was exposed to hepatitis C in 1966, correct?
10	A. Yes.
11	${f Q}$ . And, in fact, at one point in the 1980s you saw a record
12	that demonstrates that he had increased liver enzymes, correct?
13	A. Yes, in 1980.
14	${f Q}$ . So that tells us that at least before 1980 he had active
15	hepatitis C that was impacting his liver, correct?
16	A. Yes, yes.
17	<b>Q.</b> And we also know that in 2005 he was diagnosed with liver
18	cirrhosis, correct?
19	A. Yes.
20	Q. And you agree that his liver cirrhosis was the result of
21	his history of having hepatitis C, correct?
22	A. Most likely, yes.
23	Q. So he most likely had active hepatitis C, chronic
24	hepatitis C, between the mid-1960s and 2005, so 39 years
25	approximately, correct?

1	A.	It's certainly possible.
	л.	
2	Q.	And that hepatitis C was in his bloodstream, and it led to
3	the	development of cirrhosis, correct?
4	A.	Yes.
5	Q.	And hepatitis C, just like hepatitis B, can cause genetic
6	muta	ations, right?
7	A.	Yes.
8	Q.	It can cause genetic mutations that ultimately lead to the
9	deve	elopment of non-Hodgkin's lymphoma, right?
10	A.	Yes.
11	Q.	And so it is possible you can't rule out that in
12	Mr.	Hardeman specifically during that 39- or 40-year period
13	he h	had genetic mutations that were caused by his active
14	hepa	atitis C, correct?
15	A.	Certainly possible.
16	Q.	And so it is certainly possible that the hepatitis C
17	caus	sed genetic mutations in Mr. Hardeman in the 1960s, correct?
18	A.	It is possible.
19	Q.	1970s?
20	A.	Yes.
21	Q.	1980s?
22	A.	Yes.
23	Q.	'90s?
24	A.	When was he treated?
25	Q.	2005.

1	A.	2005, yeah, the '90s.
2	Q.	And then between 2000 and 2005?
3	A.	Yes.
4	Q.	He was treated between 2005 and 2006, correct?
5	A.	Yes.
6	Q.	So he had active hepatitis C that can lead to genetic
7	muta	tions that can lead to cancer for 39 years, right?
8	A.	Probably, yes, it probably was that long.
9	Q.	Okay. So I want to show then you showed the jury
10	yest	erday and this morning the series of studies that you say
11	demc	onstrate that if you are treated, your risk goes down of
12	deve	loping non-Hodgkin's lymphoma goes down to zero, right?
13	A.	It goes down to the background rate of what his risk would
14	be i	f he hadn't had hepatitis C. It doesn't necessarily go to
15	zerc	).
16	Q.	I wanted to ask you that. One of the studies if we can
17	pull	up Exhibit
18		MR. STEKLOFF: Ms. Melen, if I can please use the
19	ELMC	). I can just use the ELMO.
20		MS. MOORE: Which number?
21		MR. STEKLOFF: 918.
22		MS. MOORE: No objection.
23		THE WITNESS: Which number? Which volume?
24	BY M	IR. STEKLOFF
25	Q.	This would be in the volume that you used yesterday, if
	1	

1	you have the it might be the white binder behind you,
2	Dr. Weisenburger. It is 918.
3	This is one of the studies that you discussed with the
4	jury yesterday, right?
5	A. Yes.
6	Q. And it is titled "Early antiviral therapy reduces the risk
7	of lymphoma in patients with chronic hepatitis C infection,"
8	correct?
9	A. Yes.
10	Q. And it is important to consider in these studies how soon
11	someone is given antiviral therapy as compared to when they
12	were exposed to hepatitis C, correct?
13	A. Well, what happens is like Mr. Hardeman, people have the
14	disease for a while and they don't know it. They could have it
15	for a long time, just like he did; and then there is a
16	diagnosis made. And at that point, like in Mr. Hardeman, they
17	gave him antiviral therapy.
18	So the principle is that you want to treat the disease as
19	soon as you make the diagnosis. You don't want to wait another
20	two, three, four, five or ten years to treat because during
21	that whole time he would be at risk, right.
22	Q. Exactly.
23	A. So early treatment after the diagnosis is what should be
24	done.
25	Q. Right. But early treatment after the exposure is also an

1	important consideration, right?
2	A. Well, with the exposure you don't know what is going to
3	happen. As I said, he might just have the exposure and the
4	body might fight the virus off and put the virus into a latent
5	state, and he would be immune and he you would never have to
6	treat it because he has already treated it himself, right?
7	<b>Q.</b> But that didn't happen with Mr. Hardeman and hepatitis C,
8	correct?
9	A. In Mr. Hardeman's case it didn't happen, but what I'm
10	trying to say is you wouldn't you wouldn't treat everybody
11	who got exposed to hepatitis C. You would treat those who
12	actually have disease due to hepatitis C.
13	<b>Q.</b> Right. But the longer in these studies, the timing of
14	the treatment as compared to how long they had active
15	hepatitis C that may have been impacting their body is
16	relevant, correct?
17	<b>A.</b> Well, it is, but, you know, if you go for 40 years and you
18	don't develop non-Hodgkin's lymphoma and then you get treated,
19	then your risk basically goes down to the baseline of what the
20	background rate would be for somebody who never had
21	hepatitis C.
22	Q. Well, I want to show you in this study this column
23	table 1. Are you with me?
24	A. Okay.
25	${f Q}$ . And this left-hand column that says, Peg IFN/RBV, those

1 were the patients who were treated, correct? 2 Α. Yes. If you go all the way to the bottom, even though those 3 Q. patients were treated and had sustained viral response, 28 of 4 5 them still developed non-Hodgkin's lymphoma, correct? That's correct, but you would expect some of them to get 6 Α. it because they would get non-Hodgkin's lymphoma -- they would 7 be at risk for the background rate of non-Hodgkin's lymphoma 8 that everybody else is at risk for, right. You are not going 9 10 to completely prevent non-Hodgkin's lymphoma by treating 11 hepatitis C because there are all kinds of other causes of non-Hodgkin's lymphoma, including cases which are idiopathic. 12 13 But, Dr. Weisenburger, these studies that you showed the Q. 14 jury -- I think you said there were eight or nine studies --15 they are comparing people with -- who were treated with --16 treated for hepatitis C, with people who had hepatitis C who 17 were not treated, right? That's the comparison? 18 Yes, and people who had hepatitis -- and people who had Α. 19 hepatitis C who were not treated and people who never had 20 hepatitis C. 21 Well, that's what I want to ask you because there are Q. 22 studies that show people who were treated for hepatitis C and 23 compared to just the background rate of people who never had hepatitis C, and they show an increased risk, correct? 24 25 Α. I don't know. You would have to show me the studies. Ι

Г

1	don't think that's correct, but you will have to show me the
2	studies.
3	<b>Q.</b> Okay. Well, the first study I want to show you
4	THE COURT: Before we get to that, I think we are at
5	lunchtime now. So why don't we resume take lunch and resume
6	at 12:30. Remember all my admonitions about communicating and
7	all that. Thank you.
8	(Proceedings were heard out of presence of the jury:)
9	THE COURT: You can step down, Dr. Weisenburger. And
10	a reminder to everybody in the courtroom, you have to stay here
11	for five minutes before you leave.
12	MR. STEKLOFF: And, Your Honor, can Dr. Weisenburger
13	be instructed not to discuss the subject of his testimony with
14	counsel?
15	THE COURT: Yes, you are instructed not to discuss the
16	subject of your testimony
17	THE WITNESS: Okay. Thank you.
18	THE COURT: with either counsel.
19	THE WITNESS: Thank you.
20	(Recess taken at 11:47 a.m.)
21	(Proceedings resumed at 12:35 p.m.)
22	THE COURT: Go ahead and bring in the jury.
23	(Proceedings were heard in the presence of the jury:)
24	THE COURT: Okay. You can resume.
25	MR. STEKLOFF: Thank you, Your Honor.

1	BY MR. STEKLOFF
2	Q. Good afternoon again, Dr. Weisenburger.
3	A. Good afternoon.
4	<b>Q.</b> So I would like to just walk through a few additional
5	studies on hepatitis C with you, okay?
6	A. Yes.
7	Q. So the first is Exhibit 1348.
8	THE COURT: Which binder is that from?
9	MR. STEKLOFF: It is binder 1 of 3, Your Honor.
10	THE COURT: Okay. I assume all of these can be
11	published?
12	MS. MOORE: Yes, Your Honor.
13	THE COURT: Okay.
14	MR. STEKLOFF: Thank you. If we can publish Exhibit
15	1348, please.
16	BY MR. STEKLOFF
17	<b>Q.</b> You can see you are familiar with this paper, correct,
18	Dr. Weisenburger?
19	A. Yes, I am.
20	Q. By Dr. Mahale and others, correct?
21	A. Yes.
22	Q. It is entitled "The effect of sustained virological
23	response on the risk of extrahepatic manifestations of
24	hepatitis C virus infection," correct?
25	A. Yes.

1	Q. And if you look at the first page where they have a
2	conclusions section, I would like to read that. And what they
3	said in this study was that, the risk of several EHMs so
4	let's just take a moment to explain to the jury what EHMs are.
5	The EHMs were the diseases that were being studied here,
6	correct?
7	If you need to, Dr. Weisenburger, you can look in the
8	version you have in front of you under Introduction. It
9	defines EHMs on the first page.
10	A. Right. These are medical effects outside of the liver.
11	Q. Right. Extrahepatic manifestations, correct?
12	A. Yes.
13	Q. And one of those in this study that they were assessing
14	was non-Hodgkin's lymphoma, correct?
15	A. Yes.
16	${f Q}$ . And what they say is: The risk of several extrahepatic
17	manifestations of HCV that is hepatitis C viral infection,
18	correct?
19	A. Yes.
20	Q are reduced after antiviral therapy with sustained
21	virological response, correct?
22	A. Yes.
23	${f Q}$ . But then they go on to say, However, early initiation of
24	antiviral therapy may be required to reduce the risk of three
25	conditions including non-Hodgkin's lymphoma, correct?

1	A. Yes.
2	${f Q}$ . Okay. And if we turn to page 555, in the right-hand
3	column under Risk of EHMs by treatment status, they in the
4	bottom paragraph of that section, they explained their
5	conclusion about how soon the antiviral therapy needs to be
6	initiated to reduce the risk of non-Hodgkin's lymphoma,
7	correct?
8	A. Yes.
9	${f Q}$ . And what they write in the sentence that starts, The aHRs.
10	So the aHRs were significantly protective only when antiviral
11	therapy was initiated.
12	And then if you skip ahead it says, And after the HCV
13	index date and one year for non-Hodgkin's lymphoma, correct?
14	A. Correct.
15	${f Q}$ . So what they are saying here is that to see a reduction in
16	the risk of developing non-Hodgkin's lymphoma, the antiviral
17	therapy needed to start within a year, correct?
18	A. Within a year of diagnosis, yes.
19	${f Q}$ . Right. And but that makes sense, right? The earlier
20	that you treat someone with antiviral therapy, the more likely
21	it is to reduce the risk of developing non-Hodgkin's lymphoma,
22	correct?
23	A. Yes.
24	<b>Q.</b> And in this study, to be clear, they were studying
25	patients who at most and you can look at study design and

1	study population had hepatitis C, active RNA between
2	October 1999 and August 2009, correct?
3	A. Yes.
4	Q. So these patients were being treated at most they were
5	being treated they had active hepatitis C for ten years and
6	then were being treated with antiviral therapy, correct?
7	A. I don't where is that? I'm sorry.
8	Q. Sure. Let's go on the page before, 554, the study design
9	and study population. Let's blow that up.
10	And it says that they conducted a retrospective cohort
11	study using data, and they included individuals who had a
12	positive test for hepatitis C RNA that is the active
13	virus in plasma between using different assays between
14	October 1999 and August 2009, correct?
15	A. Yes.
16	Q. Then they had other criteria?
17	A. That just means that they had their diagnosis of
18	hepatitis C virus and active virus infection during that
19	ten-year period.
20	${f Q}$ . Right. And also their treatment during that ten-year
21	period, correct?
22	A. Yes.
23	Q. So many of them may have been treated within a year or two
24	or of the diagnosis of hepatitis C, correct?
25	A. Well, some of them probably were, yes.

1	${f Q}$ . And the results of the study showed that there was only a
2	decreased risk of developing non-Hodgkin's lymphoma if you were
3	treated within a year of diagnosis, correct?
4	A. No, I don't think that's what it shows. It's a bit of a
5	confusing paper, but I don't think that's what it shows.
6	Q. You didn't show this paper to the jury yesterday, right?
7	A. I didn't.
8	${f Q}_{{f \cdot}}$ Okay. And you agree that Mr. Hardeman had active
9	hepatitis C for approximately 39 years, correct?
10	A. Right, right.
11	Q. And he certainly wasn't treated during that 39-year
12	period, right?
13	A. He wasn't, but can I explain what this paper shows or
14	will we do that on cross?
15	${f Q}_{{f \cdot}}$ You understand that Ms. Moore will ask you questions when
16	I sit down, correct?
17	A. Yes, because I think your interpretation of the paper
18	is wrong so I will be happy to clarify that.
19	${f Q}_{{f \cdot}}$ What the paper says, Dr. Weisenburger, is that the aHRs
20	were significantly protective, only when the antiviral therapy
21	was initiated after one year for non-Hodgkin's lymphoma,
22	correct?
23	A. Within the first year.
24	Q. That's what the paper says, right?
25	A. Yeah, but it's it's a bit misleading. I will be happy

1	to e	explain it.
2	Q.	Okay. Now, let's look at the next paper, which is
3	Exhi	bit 1146. You are familiar with this paper by
4	Dr.	de Sanjose as well, correct?
5	A.	Yes.
6	Q.	If we go to the methods so first of all, let's just
7	read	the title. "Hepatitis C and non-Hodgkin's lymphoma among
8	4,78	34 cases and 6,269 controls from the International Lymphoma
9	Epic	lemiology Consortium."
10		Do you see that?
11	A.	Yes, this is the InterLymph I was talking about.
12	Q.	Exactly. This is the InterLymph that you are a part of,
13	corr	rect?
14	A.	Yes.
15	Q.	That group published this paper discussing the
16	rela	tionship between hepatitis C and the development of
17	non-	Hodgkin's lymphoma, correct?
18	A.	Yes.
19	Q.	So you would agree that would be a reliable paper, right?
20	A.	Yes.
21	Q.	Okay. So let's look at the next page, page 2, under Study
22	Popu	lation, okay?
23	A.	Which reference is this?
24	Q.	Sorry. Thank you. This is Exhibit 1146 in your binder.
25		Okay. So in this paper they collected data from a group

1	of papers, correct?
2	A. Yeah. It was a pooling project, uh-huh.
3	Q. And if you look five lines down, it says, Studies were
4	required to have used the third generation enzyme-linked
5	immunosorbent assay test for HCV, correct?
6	A. Yes.
7	<b>Q.</b> So that means that the patients who were included in
8	this or the studies that were included in this, the patients
9	were not required to have active HCV, correct?
10	A. For this study they weren't. They were just supposed
11	to they were just to get into the study, they had to have
12	the antibody to hepatitis C. So some of them had active
13	hepatitis C, and some of them were immune to hepatitis C.
14	${\tt Q}$ . Exactly. So there were people in this study that did not
15	have active hepatitis C, correct?
16	A. Yes.
17	<b>Q.</b> Okay. So let's look at the discussion on page 5 and look
18	at their conclusions. And the first paragraph, it says, The
19	pooled analysis to explore the association between HCV
20	infection and risk of NHL subtypes included mostly countries
21	with low background HCV prevalence, with the exception of
22	Italy. Our results show increased risk of DLBCL, and then
23	other types of non-Hodgkin's lymphoma associated with HCV
24	infection.
25	Correct?

1	Α.	Yes.
2	Q.	And then it says, These risk estimates were particularly
3	robu	st for diffuse large B-cell lymphoma with a twofold
4	incr	eased risk overall and statistically significant increased
5	risk	observed in three of the seven studies.
6		Correct?
7	A.	Yep.
8	Q.	Okay. So let's look at the last study I want to show you,
9	whic	h is Exhibit
10	A.	We will need to clarify this, too, because, again, this is
11	misl	eading. So we will need to talk about this in cross, okay.
12	Q.	I'm sure you will cover it.
13		Let's look at Exhibit 1132. 1132 is a paper titled
14	"Нер	atitis C virus and risk of lymphoma and other lymphoid
15	neop	lasms: A meta-analysis of epidemiologic studies."
16		Correct?
17	A.	Yes.
18	Q.	And this is by Dr. Dal Maso, and another doctor,
19	Fran	ceschi, right?
20	A.	Yes.
21	Q.	You are familiar with this study as well, correct?
22	A.	Yes.
23	Q.	And if we look on the second page, page 2079 of the study,
24	they	also explain what was required to be includedwhat type
25	of p	atients who had hepatitis C were included in the study,

1	right?
2	A. Okay.
3	${f Q}$ . And do you see that in the second paragraph it says, The
4	presence of HCV RNA is the best marker for hepatocellular
5	carcinoma risk.
6	That is not the type of NHL that Mr
7	A. Can he highlight it so I can find it?
8	MR. STEKLOFF: Sure. Under Assessment, can we please
9	call up the second paragraph, under assessment of study
10	quality.
11	THE WITNESS: Okay.
12	BY MR. STEKLOFF
13	<b>Q.</b> Do you see that it says in the about six lines down,
14	The presence of HCV RNA that is active virus, right?
15	HCV RNA refers to active virus?
16	A. Right.
17	Q is the best marker for hepatocellular carcinoma risk,
18	correct?
19	A. Correct.
20	<b>Q.</b> But that is not the type of non-Hodgkin's lymphoma that
21	Mr. Hardeman had?
22	A. No, but the same is true for non-Hodgkin's lymphoma.
23	${f Q}$ . Okay. Well, let's read the rest. It says, Whether
24	detection of HCV RNA in addition to anti-HCV antibodies is a
25	requirement in the association between HCV and NHL is still

1	unclear.
2	Right?
3	A. That's what they say.
4	Q. That's what these authors say, correct?
5	A. But that was back in, when, 2000
6	Q. This is from 2006.
7	A. 2006, yeah. So that was a long time ago.
8	<b>Q.</b> Okay. The it was more recent than the case control
9	studies you are showing, right?
10	A. That's a whole different subject.
11	${\tt Q}$ . Okay. Then it goes on to say, The availability of HCV RNA
12	findings was not there for the prerequisite for inclusion in
13	the present study.
14	Correct?
15	A. That's correct. This is a method to do an epidemiologic
16	case control study. So I would be happy to explain this on
17	cross and why this, again, is misleading.
18	${f Q}$ . Okay. My question, Dr. Weisenburger, is that there were
19	people included in this study who developed non-Hodgkin's
20	lymphoma that did not have active hepatitis C, correct?
21	A. Probably true, yes.
22	MR. STEKLOFF: Okay. And so let's turn to page 2081,
23	and look at the results.
24	If we can blow up the first the two paragraphs, so the
25	section in the middle there, please. Thank you.
19 20 21 22 23 24	<pre>people included in this study who developed non-Hodgkin's lymphoma that did not have active hepatitis C, correct? A. Probably true, yes.     MR. STEKLOFF: Okay. And so let's turn to page 2081 and look at the results.     If we can blow up the first the two paragraphs, so the</pre>

1	BY M	R. STEKLOFF
2	Q.	And if you look, it says, Similarly positive associations
3	with	HCV positivity was seen for all NHL histologies examined.
4	In p	articular relative risk was 2.7, 95 percent confidence
5	inte	rval, 1.9 to 3.7.
6		So that is statistically significant, correct?
7	Α.	I'm a little behind you here.
8		Okay.
9	Q.	You agree that bless you they had a relative risk of
10	2.7	with a statistically significant confidence interval for
11	diff	use large B-cell lymphoma in this study?
12	A.	Yes.
13	Q.	Then it goes on to say and it talks about other
14	subt	ypes of non-Hodgkin's lymphoma, right?
15	A.	Yes.
16	Q.	Then the next sentence on the other side says,
17	Hete	rogeneity between studies was present only for diffuse
18	larg	e B-cell.
19		Correct?
20	A.	Yes.
21	Q.	Okay. Now, this was another study you are familiar with,
22	righ	t?
23	A.	Yes, I referenced it. It is one of the studies that shows
24	that	hepatitis C virus causes non-Hodgkin's lymphoma.
25	Q.	Okay. Now, I think I just want to be clear. This

-	
1	morning you ruled out hepatitis C as a potential cause of
2	Mr. Hardeman's non-Hodgkin's lymphoma, right?
3	A. I did.
4	Q. You said it was it had played absolutely no role
5	whatsoever in his development of non-Hodgkin's lymphoma,
6	correct?
7	A. That's correct.
8	${f Q}$ . Okay. But isn't it true, Dr. Weisenburger, that it could
9	have played a role?
10	A. It is highly unlikely.
11	Q. Isn't it true that while he may have had a markedly
12	decreased risk, you can't be absolutely certain that the
13	hepatitis C didn't contribute to his non-Hodgkin's lymphoma?
14	A. I can't be absolutely certain, but I can be certain to at
15	least more likely than not.
16	${f Q}$ . Okay. Isn't it true that hepatitis C very well could have
17	played a role in Mr. Hardeman's development of non-Hodgkin's
18	lymphoma?
19	A. It is highly unlikely.
20	MR. STEKLOFF: Your Honor, I would like to use read
21	from his December 20th deposition, page 73, lines 11 through
22	25, which in volume 3 is tab 9.
23	THE WITNESS: You will have to say that over for me so
24	I can find it.
25	MR. STEKLOFF: Yes, Dr. Weisenburger. It is tab 9.

1	And I'm looking at page 73, lines 11 through 25.
2	THE COURT: Any objection?
3	MS. MOORE: No, Your Honor.
4	THE WITNESS: What page? I'm sorry.
5	BY MR. STEKLOFF
6	<b>Q.</b> Page 73.
7	A. Okay.
8	${\tt Q}$ . So at your deposition you were asked this question about
9	Mr. Hardeman specifically and and this was your answer
10	and you would agree that you cannot rule out the role that the
11	25 to 40 years of chronic hepatitis C infection played in his
12	diffuse large B-cell lymphoma.
13	THE COURT: Can I just ask you to present that again,
14	because it sounded like you were saying that that was his
15	answer
16	MR. STEKLOFF: Sorry.
17	<b>THE COURT:</b> and you were reading the question, so
18	if you could present that again.
19	MR. STEKLOFF: Yes, Your Honor. Thank you.
20	BY MR. STEKLOFF
21	<b>Q.</b> Dr. Weisenburger, this is the question you were asked
22	specifically about Mr. Hardeman. Tell me if I read this
23	correctly: And you would agree that you cannot rule out the
24	role that the 25 to 40 years of chronic hepatitis C infection
25	played in his diffuse large B-cell lymphoma.

1	That's what you were asked, right?
2	A. Right.
3	${\tt Q}$ . And this was your answer under oath: It could have played
4	a role. It could have played a role. You know, it is my
5	position that the fact that he was treated, he was in a
6	sustained virologic remission for nine or ten years would have
7	markedly decreased this risk, but I can't be absolutely certain
8	the hepatitis C didn't contribute to his non-Hodgkin's
9	lymphoma. It very well could have.
10	That was your answer, right?
11	A. That's my answer, yes.
12	<b>Q.</b> So I want to wrap up with just one more topic, which is
13	when you were ruling out you said, I think yesterday, when
14	you were ruling out the risk factors, you have to go through a
15	very thorough analysis to determine whether the risk factors
16	that were in Mr. Hardeman played a role or not. That was your
17	testimony, right?
18	A. Correct.
19	${f Q}$ . Okay. And that should be true with respect to Roundup as
20	well, right?
21	A. Repeat the question again? I'm sorry.
22	Q. Which question
23	A. The prior question.
24	Q. Yeah.
25	A. I missed the first question.

1	${f Q}$ . Okay. You explained that Mr. Hardeman had four risk
2	factors for non-Hodgkin's lymphoma hepatitis B, hepatitis C
3	A. Right.
4	Q his weight and Roundup, right?
5	A. Right.
6	Q. And you told the jury that you need to go through a very
7	thorough analysis of each of those risk factors to see if they
8	should be ruled out as the cause, correct?
9	A. Correct.
10	Q. And that should include Roundup, right?
11	A. Yes.
12	${f Q}$ . Okay. But isn't it true, Dr. Weisenburger, that absent
13	extreme examples of very minimal use of Roundup or that someone
14	is wearing like a suit where they never have any skin exposure
15	ever to Roundup, if you have a patient as part of your
16	methodology who was exposed to Roundup and developed
17	non-Hodgkin's lymphoma, in every one of those cases you are
18	going to say more likely than not Roundup was a substantial
19	contributing factor?
20	A. No. I would have to each I would have to weigh each
21	case individually, just like I did Mr. Hardeman, and look at
22	how much exposure there was and make a decision in each case.
23	So that's the way I would approach it.
24	Q. Okay. So what I said is inaccurate?
25	A. I think it is inaccurate, yes.

1	Q. So I would like you to turn binder 3, the same binder that
2	you have. And please look at your deposition from
3	November 26th, 2018, tab 5, page 226, line 15 through 25.
4	A. What page? I'm sorry.
5	<b>Q.</b> Page 226.
6	A. Is it the document is Number 5?
7	Q. Yes, sir, tab 5.
8	THE COURT: Any objection to reading that?
9	MS. MOORE: No, Your Honor.
10	THE COURT: Okay.
11	BY MR. STEKLOFF
12	Q. Are you there, Dr. Weisenburger?
13	A. Page 226.
14	Q. Yes, 226, line 15 through 25 at the bottom of the page.
15	A. Okay.
16	Q. This was again under oath, correct?
17	A. Yes.
18	Q. I asked you this question: That's my question. In any
19	case absent extreme examples of very minimal use or Tyvek suits
20	where there was never any skin exposure ever, if you have a
21	patient who was exposed to Roundup and developed NHL, in every
22	one of those cases you are going to say that Roundup was more
23	likely than not a substantial contributing factor to that
24	patient's NHL, correct?
25	Did I read that question correctly?

## WEISENBURGER - CROSS / STEKLOFF

1	A. Yes. I want to read through it again myself.
2	MR. STEKLOFF: Tell me when you are ready.
3	(Whereupon, a brief pause was had.)
4	<b>THE WITNESS:</b> Well, I think I agree, it is more
5	likely than not, if there was a substantial exposure. But in
6	each case, in each case I would look at the degree of exposure
7	and weigh it. And if it was infrequent, if it was low
8	exposure, I would have to really consider that.
9	So you are drawing very extremes here and getting me to
10	commit to something and, you know, I don't want to I
11	don't want to I agree with my statement, but I would like to
12	qualify it that I would carefully look at every case and not
13	just make a black-and-white, yes/no statement, which is what
14	you are asking me to do.
15	BY MR. STEKLOFF
16	Q. Let me just read the question and the answer that you
17	gave, okay?
18	A. Okay.
19	Q. You were asked: That's my question. In any case absent
20	extreme examples of very minimal use or Tyvek suits where there
21	was never any skin exposure ever, if you have a patient who was
22	exposed to Roundup and developed non-Hodgkin's lymphoma, in
23	every one of those cases you are going to say that Roundup was
24	more likely than not a substantial contributing factor to that
25	patient's NHL, correct?


1		And your answer was: More likely than not.
2		Right?
3	A.	Yes, more likely than not if there was a substantial
4	expo	sure, okay.
5	Q.	So you are changing your testimony?
6	A.	Well, I'm clarifying my testimony.
7	Q.	Changing it, right?
8	A.	Well, I'm changing it and I'm clarifying it, for you and
9	for	the jury.
10		MR. STEKLOFF: No further questions, Your Honor.
11		THE COURT: Okay. Any redirect?
12		MS. MOORE: Yes, Your Honor.
13		REDIRECT EXAMINATION
14	ву м	S. MOORE
15	Q.	Dr. Weisenburger, I'm going to pick up right where
16	Mr.	Stekloff left off. And I'm going to ask you to turn the
17	page	in that deposition.
18	A.	Back or forward?
19	Q.	To the next page, page 227.
20		And I believe what you were just telling this jury was
21	that	you would have to look at every case, right?
22	A.	Yes.
23	Q.	And do your own differential?
24	A.	Yes.
25	Q.	What did you tell the attorneys who were taking your

r	
1	deposition in the Gordon case back in November after that
2	question was asked of you?
3	A. I don't remember.
4	Q. What does it say on the next page?
5	A. What was the question?
6	THE COURT: Well, hold on. Hold on a second. You
7	need to if you want to use prior testimony, as I have said a
8	number of times in this trial, you need to request permission
9	to read the prior testimony.
10	MS. MOORE: I'm sorry, Your Honor. May I have
11	permission to read the prior testimony in order for him to
12	clarify his in order to follow up on the testimony or the
13	questions asked by Mr. Stekloff?
14	THE COURT: Any objection?
15	MR. STEKLOFF: Can we clarify which page and line?
16	MS. MOORE: Sure. Page 227, lines 5 through 14.
17	THE WITNESS: Right. So here
18	THE COURT: Hold on a second.
19	THE WITNESS: Oh, I'm sorry.
20	THE COURT: Any objection?
21	MR. STEKLOFF: I have no objection.
22	THE COURT: Go ahead.
23	She has asked you to read it. So you need to wait. She
24	will read it, and then she will ask you a question about it if
25	she wishes. Okay?

1	THE WITNESS: Okay. I see, Your Honor.
2	BY MS. MOORE
3	<b>Q.</b> So the question that right after the one that defense
4	counsel asked you, Dr. Weisenburger, reads: Sir, before you
5	can make an opinion on an expert opinion about whether or
6	not Roundup caused someone's cancer, do you have to evaluate
7	that person's case?
8	And you answered: Yes.
9	A. Yes.
10	Q. Is that is that still your testimony?
11	A. Yes, I would look at each case individually.
12	${f Q}$ . Okay. And then the next question that was not read to you
13	a minute ago was: So he has asked you about every future case.
14	That's in the context after you have done a full differential
15	diagnosis, an etiological examination?
16	And your answer was: Yes.
17	A. Yes.
18	Q. Can you explain what you mean by that?
19	A. Well, it means that I would take each case individually
20	and evaluate it. So just because someone was exposed to
21	Roundup doesn't necessarily mean that they have a high risk for
22	non-Hodgkin's lymphoma. So as you saw in some of the
23	epidemiology studies, if the patient had low exposures few
24	exposures, their risk was not much increased. But people who
25	had very extensive exposures had increased risk. So that's


SIDEBAR

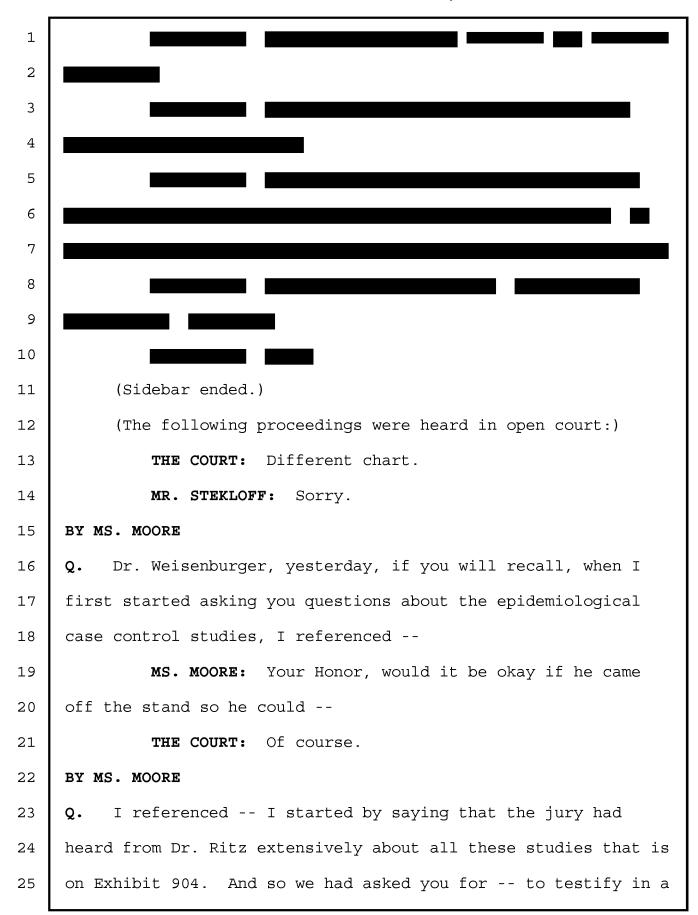
1	what I was trying to evaluate along with all the other risk
2	factors in this case, and that's the way I would do it for each
3	and every case.
4	Q. And is that what you, in fact, did in this case?
5	A. Yes.
6	${\tt Q}$ . Okay. And there was a series of questions asked of you
7	this morning about the NAPP. Do you recall all those
8	questions?
9	A. Yes.
10	<b>Q.</b> Okay. So I want to go back to the NAPP. And I believe
11	that counsel for Monsanto actually stated that when Dr. Ritz
12	testified I think the quote was: She did not present NAPP
13	data.
14	And I understand you were not here during Dr. Ritz's
15	testimony; but I want to remind the jury I'm going to grab
16	the blowup that was used and ask you a question. Just one
17	second.
18	MR. STEKLOFF: I'm going to object. I don't think
19	that that's what I said, Your Honor.
20	THE COURT: That question will be stricken.
21	MS. MOORE: Your Honor, can we have a sidebar about
22	that, please?
23	THE COURT: Sure.
24	(The following proceedings were heard at the sidebar:)
25	



SIDEBAR

SIDEBAR





1	summary fashion on that.
2	Do you recall that question yesterday?
3	A. Yes.
4	${f Q}$ . Okay. And counsel made reference about the NAPP this
5	morning, and he was asking you questions. And do you see the
6	NAPP on this chart?
7	A. Yes, it's right here.
8	${\tt Q}{\tt .}$ Okay. If you will come over here, I will let you stand on
9	this side.
10	And you were asked a series of questions about the
11	different odds ratios from the NAPP, and there was some asked
12	of you on cross about the 1.22 and then the 2.49; and that's
13	all on this chart, correct, that the jury saw last week?
14	A. Right. So I didn't show you this odds ratio but Dr. Ritz
15	did.
16	${f Q}$ . Okay. And if you want to go back up to the stand, we
17	will go through that real quick.
18	What you showed was the frequency chart. And,
19	Dr. Weisenburger, can you tell the jury why you wanted to show
20	the frequency chart to to them yesterday?
21	A. You mean the number of days per year?
22	Q. Yes.
23	A. The frequency chart?
24	Yes. So, well, I mean, I could have showed all the data,
25	but I knew that I knew that Dr. Ritz had shown you some

things, and we didn't want to repeat everything that Dr. Ritz said. So I sort of truncated my presentation to really what was important. That's why I just showed you the one slide. But the importance of this slide, it shows you that people who have relatively low exposure to Roundup, don't have an increased risk, okay. And that's why the overall odds ratio is elevated but not statistically significant.

But if you look at the people who had the higher number of 8 9 days per year, they had a more intense exposure. They had a 10 significantly elevated risk. And so I felt like that was the 11 most important data to show because, you know, when you are talking about pesticide exposures, I think intensity of the 12 13 exposure, which is best reflected in number of days per year, is a much better reflection of overall exposure than number of 14 15 years.

16 And, in fact, we had the same finding in our Nebraska 17 study when we looked at 2,4-D. The number of years of exposure to 2,4-D didn't really predict for an increased risk; but the 18 19 number of days per year that people were exposed, telling you 20 that they had an intense exposure over a shorter period of 21 time, did significantly elevate the risk. So I think the intensity of the exposure is a better surrogate marker of 22 23 exposure.

Q. And would it be fair to say that repeated exposure at those levels over time is indicative of an increased risk more

24

WEISENBURGER - REDIRECT / MOORE

so than someone just saying I used it once? 1 MR. STEKLOFF: Objection. Leading. 2 THE COURT: Sustained. 3 THE WITNESS: Yes. 4 5 THE COURT: That answer will be stricken; question will be stricken. 6 I will rephrase, Your Honor. 7 MS. MOORE: THE COURT: I will just remind you when you hear 8 someone make an objection --9 10 THE WITNESS: Pause. 11 THE COURT: I know it is hard. It is much different 12 from normal people having normal conversations, but you have to pause when you hear an objection --13 14 THE WITNESS: Yes. THE COURT: -- and allow me to rule on it. And if I 15 16 say "sustained," that means you should not answer the question. 17 THE WITNESS: Yes. Thank you. I should know that by 18 now. MS. MOORE: I will rephrase. 19 Dr. Weisenburger, what is never-ever or ever-never? 20 Q. So ever-never basically means if you used glyphosate once, 21 Α. then you used it. So you are in the ever rather than the 22 never. So -- basically it includes anyone who is exposed to 23 glyphosate one time or two times or 200 times. 24 And what is the difference between an ever-never analysis 25 Q.

1	versus a frequency of the number of days year, like what you
2	showed to the jury?
3	A. Well, usually an ever-never analysis is only positive if
4	it's if it's a very potent carcinogen where maybe one or two
5	exposures could cause cancer, but there aren't very many things
6	like that. So it's much more important to look at dose
7	response and especially look at the individuals who have who
8	have higher exposures or have more intense exposures, and
9	that's what is reflected on this table.
10	MS. MOORE: And, Your Honor, may he step down?
11	THE COURT: Sure.
12	MS. MOORE: Great.
13	Q. Dr. Weisenburger, I want you to come back down.
14	And you referenced dose-response, and can you point out to
15	the jury, then, on this chart the day and the years drawn from
16	the NAPP where the dose-response is?
17	A. Sure. So for NHL overall, these are the people who
18	weren't exposed at all, so their risk is set at 1. Okay?
19	These are the people who have relatively few exposures, less
20	than two days per year, and you see that their odds ratio is
21	about the same as 1. And so there's really no increased risk
22	for two or fewer days per year.
23	It's only the people who have more exposure, more days per
24	year, that have the increased risk of almost twofold
25	increased risk, statistically significant; and there's a

1 statistical difference between these two numbers, and so the 2 trend analysis is positive. So this just shows you the dose-response. Looking at --3 looking at large numbers of patients -- of people who have very 4 5 low doses, probably you'd need thousands and thousands to really see an increased risk because there isn't much increased 6 7 risk or even any increased risk here. So you need to look at the people who have -- who have 8 9 higher exposures just like in the mouse studies. The mice who get the highest number of tumors are the ones who got the 10 11 highest dose, and it's the same in the epidemiology studies. 12 You see a communicable dose-response here for overall NHL, for diffuse large B-cell lymphoma, and you see it actually in the 13 14 other subtypes too. 15 Now, you were asked some questions about -- this is a Q. 16 slide from the presentation of the NAPP results in June of 17 2015; right? 18 Α. Right. 19 Okav. Then you were asked some questions about a **Q**. 20 different presentation given a couple months later in August. 21 Do you recall those questions? 22 Α. Yes. 23 And I want to put up on the screen -- if I may publish, Q. 24 Your Honor, just for comparison -- 1425. It's the August --25 no, you can stay here for a second.

,	
1	May I publish? Thank you. 1425.
2	And if you can keep Mr. Wolfe, if you can keep
3	flipping.
4	Tell Mr. Wolfe Dr. Weisenburger, I want to compare
5	apples to apples. So on the presentation in August, let's get
6	to the same slide so we can look and see apples to apples here.
7	Keep on going. You can just tell him when to stop.
8	A. We're getting there.
9	Q. It's a long presentation.
10	A. This one.
11	${f Q}$ . Okay. Now, I don't think Mr. Stekloff showed this slide a
12	few minutes ago, and so I wanted to ask you about this. Is
13	this the same type of slide in August that was shown in June?
14	A. It's the same type of slide, yes, but the difference is
15	that this one is not adjusted for the use of other pesticides.
16	So I thought this was more relevant because adjustment to
17	mitigate confounding needs to be done. So I thought this was a
18	more important one to show than that one.
19	<b>Q.</b> Okay. And, in fact, on the one in August that's
20	nonadjusted for other pesticides, what is the odds ratio for
21	DLBCL?
22	A. Well, it's even higher. It's even higher, and that's what
23	you'd expect because it hasn't been adjusted for other
24	pesticides that might have caused NHL.
25	Q. And so what's the significance to you, Dr. Weisenburger,

1	that the August presentation, the odds ratio is at 2.83 when
2	it's not adjusted for other pesticides versus the odds ratio
3	when it's adjusted for other pesticides at 2.49?
4	A. Well, this is the more important data because this is the
5	one that's been adjusted. Okay? So showing you that one, you
6	know, wouldn't be as valid as showing you this one because that
7	one is unadjusted for other pesticides and this one is.
8	<b>Q.</b> And is that why you showed the jury this slide
9	A. Yes.
10	Q versus the one in August?
11	A. Yes.
12	Q. Thank you. You can have a seat.
13	Dr. Weisenburger, the jury has heard about the De Roos
14	2003 study and I'm not going to go through all that again
15	and it was published, you know, 2003. That data was collected
16	at what point?
17	A. Well, the cases were accrued starting in 1979 through, I
18	think, 1986.
19	${f Q}$ . Okay. It takes several years to get something published,
20	doesn't it?
21	A. Yes. It can take a long time.
22	${f Q}$ . Okay. And it's your understanding that the NAPP is going
23	to be published?
24	A. Yeah. This year for sure.
25	MR. STEKLOFF: Objection. Leading. Speculation.

1	THE COURT: Sustained. That response will be
2	stricken.
3	BY MS. MOORE:
4	${f Q}$ . What is your understanding as far as the NAPP being
5	published?
6	A. Later this year.
7	${f Q}_{{f \cdot}}$ Okay. You were asked a series of questions about who
8	you've told and when you've told people about whether Roundup
9	causes cancer or causes non-Hodgkin's lymphoma. Do you
10	remember those questions?
11	A. Yes.
12	${f Q}_{{f \cdot}}$ Okay. Can you explain to the ladies and gentlemen of the
13	jury, as a researcher, as a medical professional, what is the
14	way that scientists communicate with one another as to their
15	findings?
16	<b>A.</b> So we do it by publication by presenting our results at
17	national meetings and international meetings to our peers, and
18	also by publishing it in journals that are read by other
19	doctors. And that's exactly what we did with the De Roos study
20	of 2003 and that's exactly what we're doing with the NAPP
21	study. So that's how professionals and researchers communicate
22	their findings to the rest of the world.
23	${f Q}$ . And then you were asked some questions about the two
24	studies that I asked you about yesterday where there was aerial
25	spraying in South America, the Bolognesi study and the

1 Paz-y-Mino. Do you remember those questions this morning? 2 Yes. Α. And there was some questions asked about short-term 3 Okay. Q. exposure. Explain to the ladies and gentlemen of the jury, 4 5 when you have short-term exposure to Roundup, does that lead -what does that lead to as far as the DNA damage? How long 6 would you expect the DNA damage to last? 7 So for the kind of damage that occurred in those two 8 Α. 9 scenarios, if the exposure -- so they were exposed heavily to aerial spraying of Roundup but once the spraying stopped, by 10 11 and large, a lot of those cells would just die off because the 12 genetic abnormalities might be bad for them. 13 And then the other thing that happens is the body has a 14 vigorous repair mechanism where it will repair the genetic 15 damage. So either though cells will be repaired or die off. 16 That's the usual situation. 17 So if you looked two years later and tried to find those abnormal cells, they would have -- they would probably be gone 18 19 because either they died off and so those abnormalities weren't 20 passed off to the cells that came from them, or the abnormalities were repaired by the normal repair mechanisms 21 that we have to repair our genetic damage. 22 And if we could, let's go to 1066 and we'll go -- and this 23 Q. 24 is the Bolognesi.

25

MS. MOORE: Sorry. May I publish, Your Honor?

WEISENBURGER - REDIRECT / MOORE

1	THE COURT: Sure.
2	MR. STEKLOFF: No objection, Your Honor.
3	MS. MOORE: Okay. And we'll flip over to page 991,
4	Mr. Wolfe.
5	${f Q}$ . And the jury will recall this graph that we showed them
6	yesterday at the bottom. And, Dr. Weisenburger, does that
7	graph represent what you were just explaining to the jury on
8	short-term exposure?
9	<b>A.</b> Right. So if you just look at the last three to the
10	right, those are the ones that were sprayed with the aerial
11	glyphosate. And what she's marked is the measurement of DNA
12	damage just before the glyphosate was sprayed. Okay?
13	And then within five days after the glyphosate was
14	sprayed, they did the same test again, which is the next bar.
15	And you can see that the DNA damage went up in each of those,
16	and it was a statistically significant increase.
17	Q. And what does that tell us?
18	A. That tells you that the glyphosate that was sprayed was
19	the reason why, in a very consistent way, the level of damage
20	increased.
21	Q. And, Dr. Weisenburger, you said "glyphosate." I just want
22	to make sure we're clear because
23	A. Roundup.
24	${f Q}$ . Okay. And so from this study, from the Paz-y-Mino study,
25	the other aerial spraying study, what conclusions are you able

1	to draw?
2	A. Well, from the other study, the DNA damage actually stayed
3	up longer because they measured the they did the test for
4	DNA damage anywhere from two weeks to two months after the
5	spraying, and there still was DNA damage.
6	So what that said is it doesn't go away right away. It
7	may take weeks for it to be healed or for those cells to die
8	off.
9	Q. And what happens when your body is exposed to Roundup
10	repeatedly, so the frequency is more than this one aerial
11	spraying? What happens to the body's DNA in those
12	circumstances?
13	A. Well, in those kind of circumstances
14	MR. STEKLOFF: Objection.
15	THE WITNESS: your
16	MR. STEKLOFF: Objection, Your Honor.
17	THE COURT: Hold on.
18	THE WITNESS: Sorry.
19	THE COURT: Overruled.
20	BY MS. MOORE:
21	Q. You can go ahead.
22	A. So in those kind of situations, the exposure to the
23	Roundup overcomes the ability to the body to fix those genetic
24	abnormalities, and so they begin to accumulate in cells and
25	some cells develop a second abnormality as well. And so you

1	get a cumulative increase in genetic damage if the body can't
2	repair it or if the cells don't die off.
3	And so that's what we saw in the first study; that, you
4	know, at least out by two months there was still people who had
5	elevated genetic damage. But when they looked at two years
6	later, those cells had either healed or died, and they didn't
7	find any abnormalities.
8	Q. And was there continued or repeated exposure during that
9	two years' time to Roundup?
10	A. No.
11	Q. You were asked a series of questions about latency
12	A. Yes.
13	${\tt Q}{\scriptstyle \cdot}{\scriptstyle -}{\scriptstyle -}{\scriptstyle }$ with respect to the case-control studies, and at one
14	point on the flip chart that Mr. Stekloff was using, he had put
15	down a number of years and then he put some years in orange. I
16	think he was subtracting 20. Do you remember that?
17	A. Yes.
18	Q. Okay. And you said that it didn't make any sense to you,
19	and you were wanting to explain that. I wanted to give you an
20	opportunity to explain to the jury why subtracting 20 from the
21	collection dates didn't make sense to you.
22	A. Yeah. Well, because 20 is the median latency. So some
23	people are
24	Q. Did you want your bell curve?
25	<b>A.</b> I don't think well, you can put it up if you like,

But the 20 years is the median latency, but half of the people who get the cancer get it in the first half of the curve as you can see there. So for some of the studies, for some of the early studies, as I explained to you yesterday, there was 4 to -- in the De Roos, 4 to 11 years of potential exposure to Roundup in those studies. And, of course, that is short but, as you can see, there are cases that occur relatively soon after exposure, and I think those are the cases that we're measuring. And just to take the 20 and subtract it doesn't make any sense. It's -- it just doesn't make any sense. And, Dr. Weisenburger, I'll ask you to come down here for Q. a second. If you could point out on your bell curve chart 15 where you believe that the individuals from McDuffie and 16 Eriksson and the three pooled cases from De Roos 2003 would 17 fall on the bell curve and which bell curve are you referring to. 18 So I'm referring to this bell curve (indicating) that we 19 Α. talked about yesterday. And from the De Roos, it would be in 20 the early part of the curve. McDuffie is later. I can't 21 remember the chronology, but the only one that had a relatively 22 23 short latency period was De Roos. The other ones had later and later ones, more proximating and surpassing the median. 24 So all of the studies were performed on this part of the curve 25

1	(indicating). Okay?
2	<b>Q.</b> So all the studies that were on that flip chart that you
3	were just asked questions about, do they all fall within the
4	bell curve?
5	A. They do. They were all performed we have to talk about
6	temporality again they were all performed after glyphosate
7	came on the market. So people who used glyphosate used it
8	after it came on the market and before they got their
9	non-Hodgkin's lymphoma.
10	${f Q}$ . And in your opinion, then, because those fall within the
11	bell curve, are the conclusions you can draw from those studies
12	valid?
13	MR. STEKLOFF: Objection. Leading.
14	THE COURT: Sustained.
15	THE WITNESS: I accepted them as valid.
16	THE COURT: Sustained. So that answer is stricken.
17	The question is stricken.
18	MS. MOORE: I'll rephrase, Your Honor.
19	${f Q}$ . In your opinion, Dr. Weisenburger, the conclusions, the
20	results of those case-control studies regarding the Eriksson
21	and De Roos, what is your opinion as to what you can draw from
22	those conclusions given where they fall on the bell curve?
23	A. Well, I think they're valid studies. I think their
24	conclusions are meaningful, and the IARC and the EPA and the
25	European communities

1	MR. STEKLOFF: Objection, Your Honor.
2	<b>THE WITNESS:</b> all observe those, evaluated them
3	THE COURT: Hold on a second.
4	The objection is sustained. That question and answer will
5	be stricken.
6	MS. MOORE: All right. I'll do it one more time,
7	Your Honor.
8	${f Q}$ . In your opinion, Dr. Weisenburger, what significance can
9	you draw from the conclusions of McDuffie, Eriksson, and
10	De Roos in relation to the bell curve?
11	A. Well, I accepted the studies as valid studies, and they
12	show statistically significant increases in the risk of
13	non-Hodgkin's lymphoma associated with Roundup. So that was my
14	conclusion.
15	Q. Thank you. You can have a seat.
16	All right. Last topic. You were asked several questions
17	about hepatitis and I wanted to go back to that. And there
18	were about three articles or three studies that you were shown
19	that you had asked if you could explain a little bit more about
20	that, and so I want to give you an opportunity to do so now.
21	And why don't we turn to the I don't know if this is in
22	the right order, but I'm going to hit all three,
23	Dr. Weisenburger 1132.
24	MS. MOORE: And permission to publish.
25	MR. STEKLOFF: No objection to any of these studies

1	being published, Your Honor.
2	THE COURT: Okay. Go ahead.
3	BY MS. MOORE:
4	${f Q}$ . And is this one of the ones that you were asked about by
5	Monsanto's counsel?
6	A. Yes, it is.
7	Q. And are you familiar with this study, Dr. Weisenburger?
8	A. Yes. It's a meta-analysis of studies of people with a
9	history of hepatitis C infection.
10	Q. All right. And you were asked some questions.
11	And if we could go to page 2, Mr. Wolfe, please.
12	And what conclusions can you draw from this study,
13	Dr. Weisenburger?
14	A. Well, the conclusion that I drew is that hepatitis C is a
15	risk factor for non-Hodgkin's lymphoma. Okay? And they used
16	studies because most of the epidemiology studies used the
17	antibody to hepatitis C, anti-C, to find people who had who
18	had active hepatitis C infection or people who have had the
19	infection and now were immune. Okay?
20	And if so the way it works is you've got a bunch of
21	patients, all of these patients that either have active
22	hepatitis C or are immune to hepatitis C. And if enough if
23	enough of the patients have active hepatitis C, you're going to
24	see a positive result. Okay? And so that's what happened in
25	both these studies. Although they didn't measure it, that has

1	to be what happened.
2	And if we go and look at the Nietters study, I can show
3	you real data okay which proves my point.
4	Q. Is this hypothetical?
5	<b>A.</b> No. This is just a methodology that epidemiologists use.
6	They wanted to find all the cases they could of people who had
7	current or past hepatitis C, and they wanted to see was there
8	an increased risk of non-Hodgkin's lymphoma, and the answer is
9	yes. Okay?
10	But it's but if you want to look at the actual viral
11	DNA in the blood, it's much more expensive and much more
12	tedious, and most of the studies didn't do it. Okay? These
13	are what I would call sort of more quick-and-dirty and less
14	expensive studies. And, in fact, even using those kind of
15	methodologies, it was positive.
16	Q. And what does that mean?
17	A. Well, it means that what the study showed is that if
18	you have or have had hepatitis C infection, you're at increased
19	risk, but it's misleading because you've really got two
20	different things in there. Right?
21	So if we go to the Nietters study, I'll show you the way
22	it was done there and it illustrates my point.
23	Q. Okay. If you can turn to and this is it's in the
24	binder that you had yesterday, Dr. Weisenburger, so I don't
25	know if you have that in front of you. I can pull it up on the

1 screen.

2

It's 1413, Mr. Wolfe.

And this study, the Nietters study, Exhibit 1413, 3 Dr. Weisenburger, the title is "Hepatitis C and Risk of 4 5 Results of the European Multicenter Case-Control Lymphoma: Study EPILY" -- oh, I quess "EPILYMPH." Sorry. And what about 6 this study did you think was important to discuss today? 7 Well, the nice thing about this study is they did the same 8 Α. thing as the other two studies. They looked at the antibody --9 10 they looked for the antibody first to find all of the cases 11 that had active chronic hepatitis or had become immune to hepatitis C, and then they went ahead in this study and 12 13 actually looked for the viral RNA. And what they found was 14 most of the people who had the hepatitis C antibody also had 15 the viral RNA. So those were the chronic active hepatitis. 16 And when they then looked at the difference, it was only

17 the ones who had the chronic active hepatitis that had the 18 increased risk, and those that were immune didn't have the 19 increased risk.

And I actually showed you a slide yesterday that made that same point. I don't know if you remember, but I showed you a slide yesterday that made that same point.

**Q.** Is that the Gianelli?

24 **A.** No.

23

25 **Q.** This one (indicating)?

1	A. No. It was one of the ones that we I think we showed
2	on the screen.
3	${f Q}$ . Oh. Okay. Let me grab this. I'll bring it back up here
4	and make sure I understand.
5	Let me flip over. And it was one of the tables from
6	yesterday, Dr. Weisenburger?
7	A. Yes. It was I think the second one when we were talking
8	about hepatitis C.
9	Q. Okay. If you want to go to
10	A. I mean, do you want to look on here and actually see where
11	it says that on this one?
12	Q. That would be great. Okay.
13	A. So it's the bottom of page 1880.
14	Q. And is that under the results?
15	A. Yeah, at the very bottom of the page where it says "HCV
16	infection" and going to the next page. No, not the table.
17	Yeah, there. There you go. Good.
18	Q. Great. Thanks.
19	A. So what their finding was that HCV infection defined
20	was defined by a positive test for anti-HCV or HCV RNA. Okay?
21	Q. What does that mean?
22	A. Well, it means that they combined those two groups
23	together, and it was associated with an increased risk for
24	non-Hodgkin's lymphoma of 1.42. Okay? But it wasn't
25	statistically significant but it was close.

1	But then the next paragraph is really important because it
2	says (reading):
3	"A statistically significant association between HCV
4	infection and lymphoma was seen only" that's a big
5	word "only in those subjects with detectable HCV RNA
6	were considered."
7	Okay? (reading)
8	"The presence of this marker of persistent and
9	actively replicating HCV was associated with an odds ratio
10	of 1.82, almost a twofold increased risk and is
11	statistically significant."
12	Let's go to the rest of what comes after. Oh, no. I
13	guess that's it.
14	So when they looked at the ones that didn't have the
15	that were positive for the antibody but didn't have the
16	circulating RNA, they didn't find an increased risk. Okay?
17	And the other if the other studies had done the same thing,
18	they would have found the same thing.
19	${f Q}$ . And is that why when you were asked questions about the
20	Mahale study, which is in the binder that's marked as 1348 and
21	you had an exchange with Monsanto's counsel about the
22	interpretation of that study, is that one of the reasons why?
23	A. No. It's a different reason for that one.
24	Q. Oh, okay.
25	A. It's 13 what is it? 13?

-	
1	Q. 1348 is the Mahale study.
2	A. Yeah. It's in a different binder, I guess.
3	Q. It's in the black binder.
4	A. Okay.
5	Q. It's actually, I think, in your binder as well.
6	A. Okay. So why don't you pull up Figure 2 on page 559.
7	Q. Do you want the one that has non-Hodgkin's lymphoma?
8	A. Yeah. Number D.
9	So this, I think, illustrates it. And so what the paper
10	is saying is that once you diagnose once you make a
11	diagnosis of active hepatitis C viral infection, in order to
12	get adequate protection and prevention of non-Hodgkin's
13	lymphoma, you should treat it right away. Okay? We treat it.
14	And what they found is if you treat it within the first year,
15	the risk ratio is lower and you're protected. Okay?
16	And you see that here in the curve. If you can see the
17	curve, the where it says "1," so the yeah. So 1 means
18	that they were treated within the first year. Okay?
19	And the risk of non-Hodgkin's lymphoma is lower than
20	1 here okay? which means they're protected. One would be
21	the people who have active chronic hepatitis. Okay? So
22	they're comparing the ones that had a sustained virologic
23	response, like Mr. Hardeman, to those that weren't treated.
24	And you can see that if they were treated within the first
25	year, they're protected. Okay? But if you wait till the

WEISENBURGER - REDIRECT / MOORE

second year, which is 2, you see less protection. If you wait
till the third year, there's less protection. If you wait till
the fourth year, there's almost no protection. And by the
fifth year, they have the same rate of non-Hodgkin's lymphoma
as people who are untreated.
Well, what you've done is you've left them untreated for
five years, so it's not surprising that they would get
non-Hodgkin's lymphoma during those five years because they're
at increased risk.
<b>Q.</b> So I want to bring us back to Mr. Hardeman. Is that what
happened with Mr. Hardeman?
A. Well, Mr. Hardeman would have been in the first group who
was protected because as soon as his diagnosis was made, he was
treated. Okay? So he would actually be in the first group
here, and you can see that there is protection and the risk is
markedly lower. And I showed you yesterday a number of curves
that the risk goes down to what is the background general risk
in the general population.
Q. So you were asked a series of questions this morning and
this afternoon about hypotheticals about what happens when
someone who had active hep C versus someone who's been treated,
and I just want to ask you about what the evidence shows us in
the facts of this case.
Can you explain to the jury in the facts of this case what

happened with Mr. Hardeman with respect to the hepatitis C and

1	whether that has anything to do with his diagnosis of
2	non-Hodgkin's lymphoma?
3	A. Well, I'll reiterate what we said yesterday. He was
4	treated in 2005. He was cured. The virus was eradicated from
5	his system, and he lived for nine years until he got the
6	non-Hodgkin's lymphoma. So it couldn't have been the virus
7	that caused it. Okay?
8	So defense raised the issue of: Well, could there have
9	been some virus still there? Well, there was some virus still
10	there. Could there have been abnormal cells still there from
11	that early 40 years? Well, it's possible there could have been
12	but, in fact, when you look at the actual data, there's no
13	evidence that there's an increased risk even if there are a
14	small amount of those infected cells still there.
15	So in the end, you have to believe the data and not focus
16	on some hypothetical that may or may not be true, and that's
17	what I tried to do. I tried to show you the data yesterday
18	that made my point.
19	${f Q}_{{f \cdot}}$ Okay. And based on your opinions that he was cured and
20	that the abnormal cells were killed off, did you come to a
21	conclusion, an opinion, within a reasonable degree of medical
22	certainty as to whether hepatitis C was a cause of
23	Mr. Hardeman's non-Hodgkin's lymphoma?
24	A. I don't believe it was a cause, and I don't believe
25	hepatitis B was a cause either for the same for similar

1	reasons.
2	Q. Okay. So can I mark through hepatitis B and C?
3	A. Yes.
4	Q. All right. Almost done, Dr. Weisenburger.
5	And on hepatitis, again, what percentage of people who
6	have active hepatitis C not the people who have been cured,
7	but the people who have active hepatitis C what percentage
8	of those people are even going to develop non-Hodgkin's
9	lymphoma? What's the evidence show us?
10	A. The evidence shows us it's really a small number. It's
11	probably less than 1 percent. There was one study that found
12	that it was a 10th of 1 percent at 10 years. Now, it would be
13	more than that going out further, but I think the data shows
14	that even people with chronic active hepatitis B hepatitis C
15	have a risk of getting non-Hodgkin's lymphoma of less than
16	1 percent. They have a much higher risk, 10- to 25-fold
17	increased risk of getting liver cancer than they do
18	non-Hodgkin's lymphoma.
19	Q. And going back to a hypothetical, okay, we'll move from
20	the facts for a second, but in a hypothetical situation, if
21	what the defense is saying, that maybe there's some abnormal
22	cells that stayed behind after he was cured, in your opinion if
23	that was true, what would those abnormal cells be doing to
24	Mr. Hardeman, if anything?
25	A. Well, they would be in a latent state hiding in a few

1	B cells and liver cells and held in check by the immune system.
2	So they wouldn't be they wouldn't be causing any disease,
3	and
4	Q. And how do we know I'm sorry, Dr. Weisenburger.
5	How do we know they're being held in check by the immune
6	system?
7	A. Well, because they don't they don't reactivate later
8	and get real disease unless you immunosuppress the patients in
9	some way that knocks out the normal immunity and then allows
10	the virus to come out and cause disease.
11	Q. So let's go back to the evidence. We know Mr. Hardeman
12	had to go through chemotherapy; right?
13	A. Yes.
14	${f Q}_{{f \cdot}}$ And what happened with respect to hepatitis C when he went
15	through chemotherapy?
16	A. It didn't reactivate. It didn't reactivate. So that was
17	a good test, that if it was there, it should reactivate and it
18	didn't.
19	Q. And that's the evidence, not a hypothetical; right?
20	A. Yes.
21	MR. STEKLOFF: Objection.
22	THE COURT: Sustained. The answer is stricken.
23	BY MS. MOORE:
24	Q. The fact that he
25	I'll rephrase, Your Honor.

1	The fact that we know Mr. Hardeman went through
2	chemotherapy and the hepatitis C, he was checked for it and it
3	never came back that was this chart we showed yesterday,
4	Exhibit 940, this one, Dr. Weisenburger
5	A. Yes.
6	Q what does that tell us?
7	<b>A.</b> Well, that tells us that in clinical terms he was cured of
8	his hepatitis C infection; that once he responded to the
9	antivirals, the virus was largely eradicated from his system
10	and there was no continuing liver damage; and even when he was
11	immunosuppressed during his chemotherapy, it didn't reactivate.
12	So either it wasn't there or the immune system was strong
13	enough to keep it in check even through the chemotherapy, but
14	that was a real test.
15	${f Q}$ . And is that one of the other reasons why you were able to
16	eliminate hepatitis C as a cause of Mr. Hardeman's
17	non-Hodgkin's lymphoma?
18	A. Yes.
19	${f Q}$ . You were asked some questions about I think you had used
20	the phrase "more likely than not," and I wanted to ask you,
21	Dr. Weisenburger, before I sit down, your testimony and your
22	opinions that you've given to this jury today and yesterday,
23	are those given within a reasonable degree of medical
24	certainty?
25	A. Yes, they are.

# WEISENBURGER - RECROSS / STEKLOFF

1	${f Q}_{{f \cdot}}$ Okay. And within a reasonable degree of medical
2	certainty, can you tell the ladies and gentlemen of the jury,
3	after all of the literature you've reviewed, all the
4	publications you've shown them, in your 40 years of studying
5	and investigating the causes of non-Hodgkin's lymphoma, in your
6	opinion, what was the substantial factor in causing
7	Mr. Hardeman's non-Hodgkin's lymphoma?
8	A. It was the Roundup exposure.
9	MS. MOORE: Okay. Thank you so much for your time.
10	THE COURT: Mr. Stekloff, how much time do you
11	anticipate having? I'm trying to figure out if we should take
12	a break.
13	MR. STEKLOFF: Two minutes.
14	THE COURT: Okay.
15	MR. STEKLOFF: Ms. Melen, may I please have the Elmo?
16	THE CLERK: Yes.
17	MR. STEKLOFF: Your Honor, I'm just going to publish
18	Exhibit 1413, which is the study that was just shown to
19	Dr. Weisenburger?
20	THE COURT: Okay.
21	MS. MOORE: No objection.
22	RECROSS-EXAMINATION
23	BY MR. STEKLOFF:
24	${f Q}_{{f \cdot}}$ And, Dr. Weisenburger, this is the Nietters study that you
25	said was an expensive study that you wanted the jury to see;

1	right?
2	A. It was an expensive study.
3	${f Q}$ . You said the other ones weren't that expensive. This one
4	was expensive. You wanted the jury to see this; right?
5	A. Yes.
6	${f Q}$ . Okay. So I want to show you here what the authors say on
7	the third page of this study. They say (reading):
8	"Diffuse large B-cell lymphoma was the lymphoma
9	subtype most clearly associated with indicators of HCV
10	infection. The presence of anti-HCV"
11	That means the virus was not active; correct?
12	<b>A.</b> Well, it detects both the ones that are immune and the
13	ones that are active.
14	Q. It says (reading):
15	"The presence of"
16	Well, no. It says (reading):
17	"The presence"
18	I'm just asking you about anti-HCV. That means those
19	people are not active; correct?
20	A. No. The anti-HCV identifies all the patients who have
21	active infection and the patients who don't have it but are
22	immune. So it includes all the patients.
23	${f Q}$ . Okay. Fair enough. But it includes patients who aren't
24	active; right?
25	A. Who are inactive?

1	Q. Who are not active. It includes those?
2	A. Yes, it does.
3	Q. And it says (reading):
4	"The presence of anti-HCV and HCV RNA were both
5	associated with a statistically significant 2.2-fold and
6	3.3-fold increased DLBCL risk."
7	Correct?
8	A. That's what it says but, again, it's mainly being driven
9	by the ones who have the chronic active infection. If you go
10	up to the quote above, it said it was only the individuals who
11	had the HCV RNA, the active infection, those are the ones who
12	had the increased risk. The presence of the antibody alone
13	without the RNA did not give any increased risk so the people
14	who were immune did not have an increased risk. That's what
15	this paper shows.
16	Q. Okay. I read correctly what the paper says; right?
17	A. Well, you read correctly, but but it needs to be
18	clarified because otherwise it can be very misleading.
19	<b>Q.</b> Okay. And then on the back page it says (reading):
20	"The most important finding of this study" "of
21	this large study is the significant association of HCV
22	infection with DLBCL."
23	Correct?
24	A. Yes.
25	MR. STEKLOFF: Okay. No further questions,

1	Your Honor.
2	THE COURT: Okay. Now will be a good time for a
3	break. We'll resume at 2:00 o'clock sharp. Thank you.
4	THE CLERK: All rise.
5	(Proceedings were heard out of the presence of the jury:)
6	THE COURT: You may step down.
7	THE WITNESS: Thank you.
8	(Witness excused.)
9	THE COURT: Okay. So if I remember correctly, you
10	said you have about 55 minutes of video to play?
11	MS. MOORE: Yes, Your Honor.
12	MS. WAGSTAFF: Yes, Your Honor. We have a five-minute
13	Farmer clip that we're going to play first, and then I think
14	the Reeves clip is 55 minutes.
15	THE COURT: Okay. So an hour total. So let's go
16	so you can play that stuff until 2:30 or a little bit after
17	2:30, find a good break time there, and then we'll send the
18	jury home until Friday.
19	MS. MOORE: Okay. Thank you, Your Honor.
20	MS. WAGSTAFF: Okay.
21	THE CLERK: Court is in recess.
22	(Recess taken at 1:54 p.m.)
23	(Proceedings resumed at 2:01 p.m.)
24	(Proceedings were heard out of the presence of the jury:)
25	THE COURT: Okay. Go ahead and bring them in.

1	MS. WAGSTAFF: Your Honor, we have a logical stopping
2	point in the Reeves video that's 40 minutes.
3	THE COURT: Okay.
4	MS. WAGSTAFF: Would that be okay?
5	THE COURT: That's fine. I'll let them know.
6	MS. WAGSTAFF: And then we'll just do Farmer after. I
7	mean, on Friday. We'll finish the Reeves on Friday and then
8	we'll put Farmer in.
9	THE COURT: That's fine. Close your case with Farmer?
10	(Laughter)
11	MS. WAGSTAFF: Unless we can find more witnesses
12	tomorrow.
13	THE COURT: Just don't forget to play the Farmer.
14	MR. STEKLOFF: And, Your Honor, if we just at the end
15	of their case say we reserve a motion, is that sufficient?
16	THE COURT: From my standpoint, that's perfectly fine,
17	yeah.
18	MR. STEKLOFF: Okay. So we'll just stand up when they
19	rest.
20	THE COURT: You can say that now if you want.
21	MR. STEKLOFF: So I will reserve a motion at the end
22	of their case, and we can argue about it whenever Your Honor
23	feels is appropriate.
24	THE COURT: From my standpoint, that's fine. Just
25	make sure from an appellate standpoint that's fine.

1	MR. STEKLOFF: If I need to repeat it at the end of
2	their case, I will.
3	THE COURT: Yes.
4	(Proceedings were heard in the presence of the jury:)
5	THE COURT: Okay. Welcome back. There's going to be
6	some more video
7	THE CLERK: Please be seated.
8	THE COURT: Sorry.
9	There's going to be some more video testimony for you, and
10	we've identified a good stopping point at about the 40-minute
11	mark. So we will keep you a little bit later than 2:30 today.
12	Go ahead.
13	MS. WAGSTAFF: Your Honor, plaintiffs call Monsanto
14	through William Reeves, Dr. William Reeves.
15	THE COURT: Go ahead.
16	(Video was played but not reported.)
17	THE COURT: Okay. Is that it for today?
18	MS. MOORE: Yes, Your Honor.
19	THE COURT: All right. So we're done for today. We
20	will resume on Friday at 8:30 sharp. I told you about the
21	scheduling change for Friday. I thank you for paying such
22	close attention.
23	Remember all my admonitions, and we'll see you on Friday
24	morning. Thank you.
25	(Proceedings were heard out of the presence of the jury:)

1	<b>THE COURT:</b> Okay. So, again, reminder, everybody is
2	required to stay in the courtroom for another five minutes
3	while the jurors clear out.
4	And, then, so for scheduling people can sit down we
5	have about another 15 minutes or so of testimony from the
6	plaintiffs, and then the plaintiffs will rest their case;
7	right?
8	MS. MOORE: Correct, Your Honor.
9	MS. WAGSTAFF: That's right, Your Honor.
10	THE COURT: And then Dr. Mucci is the first witness on
11	Friday, or are you switching order?
12	MR. STEKLOFF: I think we're keeping the same order,
13	Your Honor, but I you know, we're a little bit behind where
14	we were. I'm almost certain Dr. Levine cannot be here on
15	Tuesday because that's a major clinical day for her so we need
16	to get her here on Monday. So I think we can go back and
17	reassess, but our my current expectation is that Dr. Mucci
18	will be first on Friday.
19	THE COURT: Okay. And so what do obviously we
20	can't anticipate cross, but what is your anticipation on how
21	long Dr. Mucci will take?
22	MR. STEKLOFF: An hour and a half.
23	MS. MATTHEWS JOHNSON: I don't think it will be that
24	long. We were just discussing feasibility of getting it done,
25	yes.

1	MR. STEKLOFF: I would guess maybe an hour and a half
2	or so of the direct. I would guess. Maybe less.
3	THE COURT: Okay. And then what about Arber and
4	Levine?
5	MR. STEKLOFF: I think Arber will be 45 minutes or
6	maybe an hour, and I think Levine will be an hour to an hour
7	and 15 minutes if I had to guess. Maybe an hour and a half.
8	THE COURT: Okay. So, I mean, do you have a sense
9	now just for planning next week, I mean, do you have a sense
10	of how long I know it's hard to guess and you're not held to
11	anything, but do you have a sense of how long the crosses will
12	be for these people?
13	MS. WAGSTAFF: I mean, it really depends on the direct
14	examination, but
15	THE COURT: Okay. It looks like it is at least
16	possible, based on what you're describing, and you never know
17	how it's going to go, but it looks like it's at least possible
18	that the evidence could be wrapped up at the end of the day on
19	Monday.
20	And so you should plan on doing your closings on Tuesday,
21	and what I would say is that even if a little bit of the
22	evidence bleeds over into Tuesday, you should still plan on
23	doing your closings on Tuesday because almost all the evidence
24	will have been in over the weekend, and you'll have a chance to
25	assess, and then that final almost all the remaining

1	evidence will come in Monday, and you'll have a chance to
2	prepare your closings on Monday night.
3	So, you know, if, for example, we were to do, you know, an
4	hour of testimony on Tuesday morning, I would not want to send
5	the jury home and have them come back Wednesday morning for
6	closings. I would want closings to happen on Tuesday. Okay?
7	MR. STEKLOFF: Yes, Your Honor.
8	THE COURT: Have you given thought to how long
9	closings will be? Probably not yet.
10	MS. WAGSTAFF: Not yet, Your Honor.
11	THE COURT: Okay. So the two things I want to do for
12	closings, and we should talk about jury instructions too in a
13	second, but the two things I want to do for closing, I want to
14	see both sides' slides. So that will be Tuesday morning, I
15	guess, I will review I will come in quite early, and I will
16	review both sides' slides. I think it will probably be
17	difficult for you to get me your slides the night before. So
18	on Tuesday morning I want to review both sides' slides.
19	I also think we should have a discussion given what
20	happened in the openings, I think we should have a discussion
21	of certain issues that you're concerned might be raised during
22	closing arguments that you think would be inappropriate, and we
23	can try to we can make an effort to get sort of an advance
24	ruling on some of those issues. Of course, you're free to
25	offer those as well.

1	MS. WAGSTAFF: Thank you, Your Honor.
2	<b>THE COURT:</b> One thought one example could be, and I
3	don't know if this is an example, but one example could be, you
4	know, issues about the Parry evaluation being concealed from
5	the public or something like that. I'm not sure that would be
6	appropriate, and I got a sense that that may be sort of part of
7	the theme. Maybe it would be appropriate. I'm not prejudging
8	that, but that's an example of the kind of thing that maybe we
9	should be talking about in advance.
10	And then for jury instructions, I'm trying to decide when
11	we should talk about jury instructions. I'll get back to you
12	on that. You may get an e-mail tonight telling you when we
13	want to talk about jury instructions. I have to think about
14	probably we'll file them tonight I think. So I've got a couple
15	other things I'm thinking about, so we'll let you know on that.
16	MR. STEKLOFF: Okay.
17	MS. MOORE: Thank you, Your Honor.
18	MR. KILARU: Your Honor, if I could, just one brief
19	point on
20	THE COURT: Yes.
21	MR. KILARU: Dr. Arber's testimony.
22	THE COURT: I know you filed some questions.
23	MR. KILARU: I was not going to raise that, but if you
24	want to talk about it
25	THE COURT: No. I haven't looked at those questions

1 yet, so I will do that. MS. WAGSTAFF: Your Honor, we filed a response to the 2 questions as well. 3 Okay. All right. 4 THE COURT: I was actually going to raise a different 5 MR. KILARU: point, which is when we spoke about Dr. Arber's testimony on 6 Monday, you had indicated that the scope of Dr. Weisenburger's 7 testimony could potentially open some doors to things that 8 Dr. Arber might talk about, and we think that a very small 9 aspect of the testimony you excluded from Dr. Arber should be 10 11 back on the table in light of what Dr. Weisenburger said. 12 So specifically Dr. Weisenburger offered as one of his 13 bases for ruling out the hepatitis C as a cause that there was 14 this gene translocation that's associated with hepatitis C and 15 when someone gets into sustained virological response that gene 16 translocation basically goes away. There was a chart, it was 17 the Gianelli chart, that was displayed. 18 And then he testified today -- that was yesterday. 19 He testified today, first, that he looked at the pathology 20 from Mr. Hardeman, and he talked a little bit about what he saw 21 on that pathology; and then he testified that that particular translocation wasn't present in his blood because of the 22 treatment that he received. 23 So we're not saying -- and I understand your position on 24

this, Your Honor -- we are not trying to have Dr. Arber testify

25

Г

1	that hepatitis C was a more likely cause as a result of any
2	gene mutations, but we do think that the door has been open for
3	him to point out that Mr. Hardeman had this BCL6 translocation
4	and that that translocation is associated with hepatitis C
5	based on some published literature. That would be the extent
6	of the testimony.
7	But I think that today Dr. Weisenburger gave the jury the
8	impression, based on looking at the pathology and looking at
9	the literature, that any mutation that might have been present
10	as a result of hepatitis C was gone as a result of treatment,
11	and I think there's literature and evidence suggesting that's
12	not the case based on the pathology that both sides had a
13	chance to review.
14	THE COURT: But what I understood Arber's testimony to
15	be, and again I'll have to go back and look at it, but you
16	can't link any translocation to any particular thing.
17	MR. KILARU: Well, I don't believe he said that in
18	particular in the report, Your Honor. I believe that
19	MS. MOORE: Are you talking about Dr. Weisenburger or
20	Dr. Arber?
21	THE COURT: Arber.
22	MS. MOORE: Oh, Arber. Sorry.
23	MR. KILARU: I don't believe he talked about that one
24	way or another in the report. I can go back and look to be
25	100 percent sure. We could submit something on that if you'd

like.

1

2

3

4

5

6

7

8

9

10

11

13

I believe the issue that prompted the exclusion of the testimony we had suggested is that he said in the report that he can't say that hepatitis C -- that one cause is more likely than another as a result of the pathology, but I think that's different from pointing out that there's something in the pathology that in the literature is associated with hepatitis C if he doesn't take the extra step of then saying something about cause based on that.

And I think given that these exact types of gene issues have come up through Dr. Weisenburger and that he's commented 12 on translocations that are either present or absent in the pathology, we should have an opportunity to respond to them.

14 **THE COURT:** Okay. And so I guess there are a couple 15 things about that. One is that you should file something 16 tonight pointing me to the testimony that you're talking about 17 because I don't have a good enough memory of it right now --

18

25

MR. KILARU: Yes, of course.

Yes.

-- to have a full understanding of what 19 THE COURT: 20 you're talking about.

And, number two, it's going to depend whether that was --21 something was pulled out of Dr. Weisenburger on cross versus 22 23 offered during direct I would think, and you seem to be saying that he sort of introduced this concept on direct. 24

MR. KILARU:

$\mathbf{P}$	R(	C	E	ED	Ι	N	G	S
--------------	----	---	---	----	---	---	---	---

1	THE COURT: But, you know, if you sort of pulled
2	something out of him in an effort to open the door to something
3	that you want Arber to say, then I don't know if that would be
4	appropriate.
5	MR. KILARU: No, I understand that, Your Honor. We'll
6	file. It was on direct. The issue came up on direct, and we
7	actually didn't cross-examine on it.
8	THE COURT: Okay.
9	MS. MOORE: And, Your Honor, we just want an
10	opportunity to respond to that.
11	And there wasn't
12	THE COURT: So why don't you file something by
13	7:00 p.m., and why don't you file a response by 10:00 p.m.
14	tonight. Okay?
15	MS. MOORE: Great. Thanks, Your Honor.
16	MR. KILARU: Sure.
17	MS. MOORE: Sorry.
18	MR. KILARU: The only slight
19	MS. MOORE: I was planning to
20	THE COURT: Well, actually, you know what? We have
21	the day off tomorrow
22	MS. MOORE: Thank you.
23	THE COURT: so I don't need to push you on that.
24	MS. MOORE: Thank you, Your Honor. I'd like to sleep
25	tonight.

1	MR. KILARU: I also would just like to make sure we
2	I know the court reporters are working really hard I just
3	want to make sure we have the transcript. And we get them very
4	quickly, but 7:00 might be a little
5	THE COURT: Yes. So let's change that for both of
6	you.
7	MS. MOORE: Okay. Thank you, Your Honor.
8	THE COURT: Why don't you file something by
9	9:00 a.m the defendants file something by 9:00 a.m. and the
10	plaintiffs file something by 11:00 a.m. tomorrow.
11	MR. KILARU: Sure.
12	MS. MOORE: Your Honor, that means they have multiple
13	hours to get their paper together and I have two. I mean, can
14	they file theirs tonight and I'll file mine in the morning? I
15	mean, I don't want to be nit-picky, but
16	THE COURT: You can have till noon to file.
17	MS. MOORE: Thank you, Your Honor. Thank you. I
18	appreciate it.
19	<b>THE COURT:</b> Okay. And then are people if I want to
20	get together on jury instructions tomorrow, would people be
21	available?
22	MR. KILARU: Sure.
23	THE COURT: Yeah? So that's one possibility. My law
24	and motion calendar tomorrow let's see I mean, we could
25	potentially do like 11:00 o'clock or something like that.

1	MS. MOORE: Your Honor, can we do it after our brief
2	is due, or is that
3	THE COURT: Oh, yeah. Right.
4	MS. MOORE: Thanks.
5	THE COURT: Well, I'm not sure we can. Anyway, I'll
6	get back to you on
7	MS. MOORE: Okay.
8	THE COURT: I'll get back to you on that.
9	All right.
10	MS. MOORE: Thank you, Your Honor.
11	MR. KILARU: Thank you, Your Honor.
12	<b>THE COURT:</b> In the courtroom people are free to go.
13	(Proceedings adjourned at 2:53 p.m.)
14	000
15	
16	
17	
18	
19	
20	
21	
22	
23	
24	
25	

1	
1	
2	
3	CERTIFICATE OF REPORTERS
4	I certify that the foregoing is a correct transcript
5	from the record of proceedings in the above-entitled matter.
6	
7	DATE: Wednesday, March 6, 2019
8	
9	
10	R
11	g Que dengen
12	Jo Ann Bryce, CSR No. 3321, RMR, CRR, FCRR U.S. Court Reporter
13	0.5. Court Reporter
14	
15	Marla Krox
16	Marla F. Knox, RPR, CRR
17	U.S. Court Reporter
18	
19	
20	
21	
22	
23	
24	
25	