# **REVIEW ARTICLE**

Taylor & Francis Taylor & Francis Group

# **∂** OPEN ACCESS

# Glyphosate in the general population and in applicators: a critical review of studies on exposures

# Keith R. Solomon

Centre for Toxicology, University of Guelph, Guelph, ON, Canada

#### ABSTRACT

The recent classification of glyphosate as a probable human carcinogen by the International Agency for Research on Cancer (IARC) was arrived at without a detailed assessment of exposure. Glyphosate is widely used as an herbicide, which might result in exposures of the general public and applicators. Exposures were estimated from information in the open literature and unpublished reports provided by Monsanto Company. Based on the maximum measured concentration in air, an exposure dose of  $1.04 \times 10^{-1}$ <sup>6</sup>mg/kg body mass (b.m.)/d was estimated. Assuming consumption of surface water without treatment, the 90th centile measured concentration would result in a consumed dose of  $2.25 \times 10^{-5}$  mg/kg b.m./d. Estimates by the Food and Agriculture Organization of the United Nations (FAO) of consumed doses in food provided a median exposure of 0.005 mg/kg b.m./d (range 0.002-0.013). Based on tolerance levels, the conservative estimate by the US Environmental Protection Agency (US EPA) for exposure of the general population via food and water was 0.088 mg/kg b.m./d (range 0.058-0.23). For applicators, 90th centiles for systemic exposures based on biomonitoring and dosimetry (normalized for penetration through the skin) were 0.0014 and 0.021 mg/kg b.m./d, respectively. All of these exposures are less than the reference dose and the acceptable daily intakes proposed by several regulatory agencies, thus supporting a conclusion that even for these highly exposed populations the exposures were within regulatory limits.

**ARTICLE HISTORY** 

Received 8 April 2016 Revised 24 May 2016 Accepted 15 July 2016

#### **KEYWORDS**

Residues; dietary; surfacewater; air; biomonitoring; dosimetry

> Dewayne Johnson v. B Monsanto Company

Case No: CGC-16-550128

**Table of contents** 

Introduction	21
Methods	22
Air	22
Water	22
Food and bystanders	
Applicators	23
Normalization of the RfD and ADI for systemic dose	23
Results	24
Air	24
Water	24
Food and bystanders	24
Applicators	24
Conclusions	25
Acknowledgments	
Declaration of interest	26
Supplemental material	
References	26

# Introduction

The recent classification of glyphosate as a probable human carcinogen by the International Agency for Research on Cancer (IARC 2015) has generated considerable interest,

particularly as the IARC classification was arrived at without a detailed assessment of risk to applicators and the general public. Glyphosate is widely used for control of weeds in agriculture, forestry, and in the management of public and private landscapes. These uses might result in exposures of the general public as well as applicators. Unfortunately, the IARC monograph merely focused on the potential hazards of glyphosate and not on the risks. Exposure is a critical component of risk assessment and, without measured values; it is difficult to provide guidance on the appropriate uses of glyphosate or, for that matter, any pesticide. It is also not possible to properly assess toxicity and hazard data for relevance to humans and the environment. As per their mandate, none of the IARC evaluations characterize exposures analytically or in the context of risk; the monograph on glyphosate (IARC 2015) summarizes several exposure studies from the open literature, but does not use these values to estimate risks. This is different from the approach used by most regulatory agencies such as the US EPA, the Food and Agricultural Agency (FAO) of the United Nations, and the European Food Safety Agency (EFSA) where exposures are compared to Reference Doses (RfDs) or Acceptable Daily Intake (ADIs).

There are several sources of exposure of humans to glyphosate in the environment. These are: air, water, application

CONTACT Keith R. Solomon 🖾 ksolomon@uoguelph.ca 🝙 Center for Toxicology, School of Environmental Sciences, University of Guelph, Guelph, ON N1G 2W1, Canada

 $<sup>\</sup>ensuremath{\mathbb{C}}$  2016 The Author(s). Published by Informa UK Limited, trading as Taylor & Francis Group.

This is an Open Access article distributed under the terms of the Creative Commons Attribution-NonCommercial-NoDerivatives License (http://creativecommons.org/licenses/by-nc-nd/4.0/), which permits non-commercial re-use, distribution, and reproduction in any medium, provided the original work is properly cited, and is not altered, transformed, or built upon in any way.

to crops and target weeds, and food. The following sections are an analysis of exposures of humans to glyphosate from these sources. Data for these exposures were obtained from papers published in the open literature and from unpublished reports provided by the Monsanto Company. These sources of information are listed in the references and summary data are provided in the Supplemental information (SI).

# **Methods**

Unpublished reports of studies on exposure to glyphosate in applicators were provided by the Monsanto Company and covered uses in agriculture and forestry. Other data on exposures were obtained from the open literature as a result of searches in PubMed<sup>®</sup>, references in reviews, and Google Scholar<sup>®</sup>. These papers and reports were grouped into sources of exposures and the data analyzed as described below.

# Air

Only one paper reported concentrations of glyphosate in air. In a study conducted in Iowa, Mississippi, and Indiana in 2007 and 2008, concentrations of glyphosate and its major environmental degradation, aminomethylphosphonic acid (AMPA) were measured in air and precipitation (Chang et al. 2011). Detections of AMPA were infrequent and the concentrations were small. These are not discussed further. The frequency of detection of glyphosate ranged from 60 to 100% in air and rainwater. Concentrations in air ranged from <0.01 to 9.1 ng/m<sup>3</sup>, while those in rain were from < 0.1 to 2.5  $\mu$ g/L. Unless rainwater was collected as drinking water, this would be an incomplete pathway for exposure of humans. Once in contact with soil, exposures would be via surface waters (see below). Concentrations in air were seasonal and the sources were likely associated with application to crops in the growing season. For estimation of human exposure, it was assumed that there was total absorption of glyphosate from the air into the body of a 70 kg human breathing 8  $m^3$  air (half a day for an adult, US EPA 2009). These values were then used to calculate the systemic dose, based on a worstcase assumption of 100% uptake via the respiratory tract.

# Water

Glyphosate can enter surface waters through use on aquatic weeds, runoff from sprayed soils, and from drift of spray. Glyphosate is very soluble in water and, although it binds strongly to soils and sediments, small concentrations have been measured on surface waters in the United States. These measurements are part of the US Geological Survey (USGS) National Water-Quality Assessment (NAWQA) program (USGS 2015), which has been in place since the 1980s. Glyphosate was added to the large range of analytes measured in surface water in 2002. These data were downloaded from the NAWQA data warehouse (USGS 2015) and then sorted by concentration. All values measured across the US between 2002 and 2014 were pooled for the analysis. Where concentrations were less than the level of detection ( $0.02 \mu g$  glyphosate (ace.)/L), these values were substituted

with a dummy value of "zero". The values were ranked from the smallest to the largest and a cumulative frequency distribution was derived. These values were processed using the Weibull formula to estimate ranks and plotted on a logprobability scale (Solomon and Takacs 2002). The 90th centile values were calculated from the raw data using the Excel function < =percentile>. Systemic dose was estimated from the assumption of consumption of 2 L of water per day by a 70 kg human with 20% absorption from the gastrointestinal (GI) tract (EFSA 2015). Although chlorine and ozone are highly effective for removing glyphosate and AMPA during purification of drinking water (Jönsson et al. 2013), it was assumed that treatment did not remove any glyphosate. The estimated concentrations are thus a worst-case.

# Food and bystanders

Several studies have measured concentration of glyphosate in "bystanders" and people not involved in application of glyphosate. Bystanders are presumable exposed via food, water, and air (see above). It is also assumed that bystanders are exposed on a daily basis through the environment and/or food and drinking water, and that these exposures are constant and not episodic as in an applicator. Here, a single daily sample of urine is a reasonable surrogate for daily exposures, although uncertainty would be reduced with more frequent samples and analysis of total daily urinary output. Several of these studies were critically reviewed in 2015 (Niemann et al. 2015). This review was thorough, but the strengths of the methods of the original studies were variable. In addition, the authors did not correct for incomplete excretion of glyphosate (95%) as has been done for the applicator studies. In a study of farm and non-farm households in Iowa (Curwin et al. 2007), urine samples were analyzed from 95 adults and 117 children. A study in Europe (Mesnage et al. 2012) measured exposures in a farm family (two adults and three children). A report on the analysis of urine of 182 people from 18 countries (Hoppe 2013) provided data on concentrations in urine. In another study, urine concentrations of 40 male and female German students were measured (Markard 2014). The original study was in German and the value used here for the systemic dose is from the review of Niemann et al. (2015). A study using enzyme linked immunosorbent assay (ELISA) analysis with an unstated level of quantitation (LOQ) was used to measure the concentrations of glyphosate in samples of urine from more than 300 individuals in the EU (most from Germany) (Krüger et al. 2014). A report of a study in the US on 35 individuals using an ELISA analysis (Honeycutt and Rowlands 2014) provided data from which a systemic dose of glyphosate was estimated.

Where the systemic dose was calculated, it was used. Where dietary exposures were provided, the urinary concentration was used to calculate the systemic dose on the assumption of 2L of urine per day and a 60 kg person (Niemann et al. 2015).

Under the auspices of the Food and Agricultural Organization of the United Nations, the Joint Meeting on Pesticide Residues (JMPR) conducts routine assessments of residues of pesticides in food (JMPR 2014). These are evaluated in relation to diets in various regions of the world and exposure *via* food compared to an ADI. In 2013, the JMPR reviewed dietary exposures to glyphosate, its major metabolites, and breakdown products (N-acetyl glyphosate, AMPA, and N-acetyl AMPA) and calculated the international estimated daily intakes (IEDI) of glyphosate for 13 regional food diets (JMPR 2014). These IEDIs were based on estimated mean residues from supervised trails under normal or good agricultural practice. These values were for a 60 kg person but were used without modification.

The US Environmental Protection Agency (US EPA) has calculated exposures to glyphosate using the Dietary Exposure Evaluation Model (DEEM, ver 7.81), which is based on tolerance levels for all commodities and modeled estimates of exposures from food and drinking water for the overall US population (US EPA 2012).

There is some uncertainty in all of these studies and approaches. All of the monitoring studies used relatively few participants (<300), which increases uncertainty and lack of raw data in most studies does not allow variance to be fully characterized. Modeling approaches (US EPA and JMPR) based on maximum residue limits and assumptions of good agricultural practices are also subject to uncertainty; however, the assumptions used are more likely to result in overestimation. However, proportion of foods consumed is based on the statistical analyses of diets and this does incorporate, but not quantify, uncertainty.

# **Applicators**

A relatively large number of studies on exposures of applicators to glyphosate have been conducted (see SI for a full list). Older studies tended to use passive dosimetry, either as whole-body dosimeters or patches. Some of the studies with dosimeters used tracers (dyes or other surrogates) and others analyzed dosimeters for glyphosate itself. Some more recent studies used biological monitoring and some a mixture of biological monitoring and dosimeter-patches. For compounds, such as glyphosate, where the excretion kinetics is well understood, biological monitoring provides a measure of the actual amount of the chemical in the body. For this reason, data from these studies are most appropriate for risk assessment. However, data from dosimetry studies can be used to estimate systemic dose. This allows comparison of exposures from different studies to a benchmark for exposure i.e. the reference dose (RfD) or ADI.

For studies using dosimetry, the normalization to systemic dose was conducted using the procedure outlined in Table 1. This was done for the dosimetry studies listed in SI Table 1. The estimated systemic doses were ranked from smallest to

largest and a cumulative frequency distribution was derived. These values were plotted on a log-probability scale as above. The 90th centile values were calculated from the raw data using the  $\text{Excel}^{\textcircled{B}}$  function <= percentile >.

Where an applicator makes a single application, the systemic dose of glyphosate can be estimated from the total amount of glyphosate excreted in the urine over the four or five days following and including the day of application (Acquavella et al. 2004). Glyphosate is rapidly excreted and does not bioaccumulate. If applications are conducted every day, the amount excreted each day provides a timeweighted average for daily exposures. Because glyphosate is applied infrequently in normal agricultural practice, the assumption of a single initial exposure is appropriate for risk assessment.

The procedure of normalization for biomonitoring studies is complicated by the fact that many studies reported concentrations of glyphosate that are less than the LOQ, even on the day of application (d-0), when exposures would be expected to be greatest. Similarly, even if residues were detected on d-0, those on subsequent days might have values less than the LOQ. The common practice of using half the level of detection as a default value might be acceptable for the first observation day, but this fails to account for excretion that would reduce the amount in the body on each successive day. Use of half the LOQ on each day would grossly overestimate the systemic dose. Because of this, normalization of systemic doses was modeled using excretion kinetics and followed the steps outlined in Table 2.

If concentrations in urine are > LOQ for one or more days, the actual elimination rate for the individual can be used to correct for days where concentration is < LOQ. Unless already carried out in the study itself, these corrections were applied to the data in SI Table 2.

Because raw data were available for the studies on applicators, uncertainty could be considered. Total number of participants was large (249, See SI Table 2) and range of the values provided the upper and lower bounds of uncertainty. To be conservative, the 90th centiles of the data were used to characterize reasonable worst-case exposures.

## Normalization of the RfD and ADI for systemic dose

Regulatory agencies set allowable limits for consumption of residues of glyphosate exposure based on toxicity studies. The US EPA RfD is 1.75 mg/kg body mass (b.m.)/day (US EPA 2012). The ADI for JMPR/WHO is 1 mg/kg b.m./d (JMPR 2014), while the ADI used by EFSA is 0.5 mg/kg b.m./d (EFSA 2015). In a recent review (summary published on 16 May 2016),

Table 1. Procedure for normalization of dosimetry data to estimate systemic dose.

Step	From		То	Explanation
1	Total residue on patches µg/cm <sup>2</sup> )	to	Potential body exposure (µg)	2.1 m <sup>2</sup> surface area for a 70 kg male (US EPA 2009)
2	Potential body exposure (µg)	to	Actual body exposure (µg)	Measured penetration through clothing or default of 10%
3	Actual body exposure (µg)	to	Systemic body exposure (µg)	1% dermal penetration (from the value used by EFSA 2015)
4	Systemic body exposure (µg)	to	Systemic dose (mg/kg body weight/day)	70 kg adult

Table 2. Procedure for normalization of biomonitoring data to estimate systemic dose of glyphosate.

Step	Data	Action
1	LOD = 10 $\mu$ g/kg urine	Assume half the LOD = 5 $\mu$ g/kg
2	Adjust estimated dose to amount of urine	Multiple kg urine produced on day by 1/2 LOD
3	D-0 value amount estimated	C <sub>o</sub> amount
4	D-1 value estimated from remainder of d-0 concentration after excretion	Elimination rate constant (k) of 0.86 $d^{-1}$ from (Acquavella et al. 2004) use $C_{t^\star}=C_0\times e^{-kt}$
5	D-2 value estimated from remainder of d-1 concentration after excretion	
6	D-3 value estimated from remainder of d-2 concentration after excretion	
7	D-4 value estimated from remainder of d-3 concentration after excretion	
8	D-5 value estimated from remainder of d-4 concentration after excretion	
9	Sum of amounts for each day of urine collected	
10	Correction for monitoring period from elimination rate constant and number of days	For example, 99% for 5 d, divide by 0.99
11	Correction for incomplete excretion (95%)	Based on observations in TK studies in monkeys, which showed that 95% of total systemic dose was excreted <i>via</i> urine (Wester et al. 1991), divided by 0.95
12	Correction for dosimeters, if used	Increase dose by percentage of body area represented by the dosimeters
13	Correction for hand wash or gloves, if used	Increase dose by percentage of body area represented by hands
14	Calculate systemic dose	Divide total systemic dose by body mass

C<sub>0</sub>: initial concentration; C<sub>t</sub>: concentration at time t; LOD: level of detection; TK: toxicokinetic.

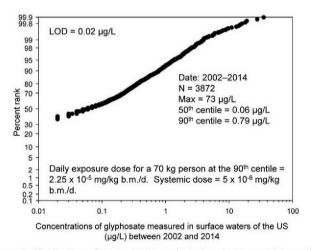


Figure 1. Distribution of concentrations of glyphosate measured in surface waters across the US.

JMPR (2016) has reaffirmed their ADI of 1 mg/kg b.m./d. These values are suitable for comparison to the dietary intake, but for comparison to systemic doses as estimated from biological monitoring (urinary excretion), the ADIs and RfD were divided by five to account for only 20% absorption from the GI tract (EFSA 2015). These normalized values are 0.35, 0.2, and 0.1 mg/kg b.m./d, for US EPA, JMPR, and EFSA, respectively.

#### **Results**

#### Air

Based on the above assumptions of respiratory volume and total absorption, inhaling glyphosate in air at the maximum measured concentration would result in an exposure dose of  $1.04 \times 10^{-6}$  mg/kg b.m./d. This is about five orders of magnitude less than the systemic ADI proposed by EFSA (2015).

# Water

The cumulative frequency distribution of concentrations of glyphosate measured in surface waters of the US are shown in Figure 1. The 90th centile was 0.79 µg/L. The maximum concentration measured was 73 µg/L. Consumption of 2L of drinking water by a 70 kg person at the 90th centile concentration is estimated to result in a consumed dose of  $2.25 \times 10^{-5}$  mg/kg b.m./d, more than four orders of magnitude less than the EFSA ADI.

#### Food and bystanders

Estimates of the systemic dose resulting from exposures of bystanders and the general public to glyphosate are shown in Table 3. All of these systemic doses are more than 150-times less than the EFSA ADI, normalized for reduced uptake from the gut.

Based on the estimates of daily intake from the FAO/JMPR, the minimum IEDI was  $124 \mu g/person/d$ , the median was 301, and maximum was 762 (JMPR 2014). These values were normalized to a 60 kg person (0.002, 0.005, and 0.013 mg/kg b.m./d, respectively) for comparison to the ADI. Median exposures are 100-times less than the ADI suggested by EFSA.

The dietary exposure of the general population in the US was estimated by US EPA to be 0.088 mg/kg b.m./d and the range of values was from 0.058 to 0.23 mg/kg b.m./d across a range of age-groups from adults to toddlers. These values are all less than the ADI suggested by EFSA.

## **Applicators**

For the applicator studies, the corrections were applied as in Table 1 or Table 2 and the results are presented graphically in Figure 2. Raw data are provided in SI Tables 1 and 2.

Table 3. Summary of exposures to glyphosate in bystanders and the general public.

		Urinary concentration (µg/L)		Systemic dose (mg/kg b.m./d)		
Study	Source of exposure	Greatest mean	Maximum	Greatest mean	Maximum	Comment
Table 2 from Curwin et al. 2007	Presumably food and water from non-farm households in Iowa	2.7	9.4	0.00009	0.00031	Highest mean and max was in non-farm children
Table 3 from Curwin et al. 2007	Bystanders from farm house- holds in Iowa	2.1	-	0.00007	-	Highest median was in farm children. Max not reported.
Mesnage et al. 2012	Bystander, farm family of five	-	2	-	0.00007	Maximum concentration in child
Hoppe 2013	Presumably food and water	0.82	1.82	0.000027	0.000061	Highest mean was in samples from Malta
Markard 2014	Presumably food and water	-	0.65	-	0.000022	Maximum concentration
Krüger et al. 2014	Presumably food and water	-	5	-	0.00017	Maximum concentration
Honeycutt and Rowlands 2014	Presumably food and water	-	18.8	H	0.00063	Maximum concentration

Systemic dose (mg/kg b.m./d): Urinary concentration ( $\mu$ g/L)  $\times$  2 L urine/day  $\div$ 60 kg body mass  $\times$ 1000. b.m.,.

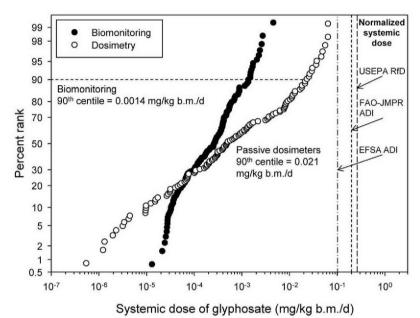


Figure 2. Systemic doses of glyphosate measured in exposure studies conducted in applicators.

The range of values for systemic doses measured in the dosimeter studies (90th centile =0.021 mg/kg b.m./d) was greater than in the biomonitoring studies (90th centile =0.0014 mg/kg b.m./d). Given the corrections applied to the data, this is surprising; however, there are a number of assumptions used in the normalization of the systemic doses that might result in overestimation of exposure. These are likely in the amount of absorption though skin and the penetration of clothing. The assumption of 1% penetration through the skin is greater than the value of 0.7% suggested from observations in an *in vitro* model with human skin (Bo Nielsen et al. 2009). The 90th centile in the dosimetry studies was 0.021 mg/kg b.m./d; about five-times less than the systemic EFSA ADI.

The range of values for the systemic doses determined by biomonitoring was smaller than for the passive dosimeters and more accurately reflects the true exposures. The 90th centile was 0.0014 mg/kg b.m./d; about 70-times less than the systemic EFSA ADI.

#### Conclusions

Even when using a number of reasonable worst-case assumptions, systemic doses of glyphosate in human applicators, bystanders, and the general public are small. Exposures to glyphosate in the general public are less than EFSA's ADI. The same conclusion applies to applicators. As an overall summary, exposures and ADIs are compared graphically in Figure 3. It should be noted that the ADIs and RFDs used in this assessment are derived from the most sensitive response in long-term feeding studies in the most sensitive laboratory test species and that an uncertainty factor is applied to these values. Furthermore, the biomonitoring exposures measured in applicators aggregate all sources of exposures (air, food, water, and dermal contact) and are still less than the most conservative ADI. Based on the current RfDs and ADIs, there is no hazard and no intolerable risk from exposure to glyphosate via its normal use in agriculture and management of weeds in landscapes.

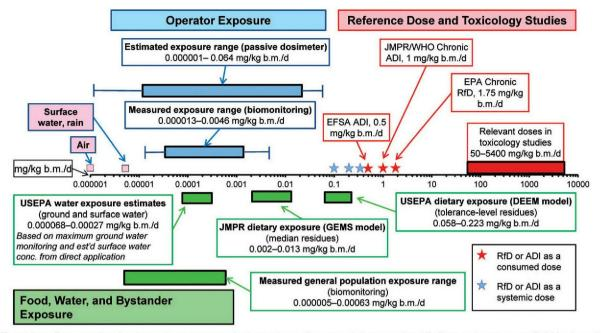


Figure 3. Illustration of measured and estimated exposures to glyphosate in applicators and the general public from various sources. Solid horizontal bars show 10–90th centiles, whiskers show minimum and maximum.

# Acknowledgments

The author gratefully acknowledges the extensive comments offered by five reviewers selected by the Editor and presented anonymously to the author. These comments were useful in revising the paper. I thank Monsanto Inc. for providing access to reports from exposure studies for glyphosate in applicators. I wish to thank the authors of the other papers in this series for their constructive suggestions and comments.

# **Declaration of interest**

The employment affiliation of the author is shown on the cover page. However, it should be recognized that the author participated in the review process and preparation of this paper as an independent professional and not as a representative of his employer. Keith R. Solomon previously served as an independent consultant for the Monsanto Company on the European Glyphosate Task Force. KS has not been involved in any litigation procedures involving Monsanto Company and glyphosate. KS's recruitment and evaluation of the data was organized and conducted by Intertek Scientific & Regulatory Consultancy (Intertek). KS acted as a consultant for Intertek. Intertek (previously Cantox) is a consultancy firm that provides scientific and regulatory advice, as well as safety and efficacy evaluations for the chemical, food and pharmaceutical industries.

While Intertek Scientific & Regulatory Consultancy has not previously worked on glyphosate related matters for the Monsanto Company, previous employees of Cantox had worked in this capacity. Funding for this evaluation was provided by the Monsanto Company which is a primary producer of glyphosate and products containing this active ingredient. Neither any Monsanto company employees nor any attorney reviewed any of the Expert Panel's manuscripts prior to submission to the journal.

This article is part of a supplement, sponsored and supported by Intertek Scientific & Regulatory Consultancy. Funding for the sponsorship of this supplement was provided to Intertek by the Monsanto Company, which is a primary producer of glyphosate and products containing this active ingredient.

# Supplemental material

Supplemental material for this article is available online here.

# References

- Acquavella JF, Alexander BH, Mandel JS, Gustin C, Baker B, Chapman P, Bleeke M. 2004. Glyphosate biomonitoring for farmers and their families: results from the farm family exposure study. Environ Health Perspect. 112:321–326.
- Bo Nielsen J, Ahm Sorensen J, Nielsen F. 2009. The usual suspects-influence of physicochemical properties on lag time, skin deposition, percutaneous penetration of nine model compounds. J Toxicol Environ Health A. 72:315–323.
- Chang FC, Simcik MF, Capel PD. 2011. Occurrence and fate of the herbicide glyphosate and its degradate aminomethylphosphonic acid in the atmosphere. Environ Toxicol Chem. 30:548–555.
- Curwin BD, Hein MJ, Sanderson WT, Striley C, Heederik D, Kromhout H, Reynolds SJ, Alavanja MC. 2007. Urinary pesticide concentrations among children, mothers and fathers living in farm and non-farm households in Iowa. Ann Occup Hyg. 51:53–65.
- EFSA. 2015. Conclusion on the peer review of the pesticide risk assessment of the active substance glyphosate (EFSA-Q-2014-00546, EFSA-Q-2015-00279, approved on 30 October 2015 by European Food Safety Authority). EFSA J. 13:4302; p. 107. doi:10.2903/j.efsa.2015.4302. Available from: http://www.efsa.europa.eu/en/efsajournal/pub/4302.
- Honeycutt Z, Rowlands H. 2014. Glyphosate testing report: findings in American mothers' breast milk, urine and water. Moms Across America & Sustainable Pulse; p. 19. Available from: https://d3n8a8pro7vhmx. cloudfront.net/yesmaam/pages/774/attachments/original/1396803706/ Glyphosate\_Final\_in\_the\_breast\_milk\_of\_American\_women\_Draft6\_. pdf?1396803706.
- Hoppe H-W. 2013. Determination of glyphosate residue in human urine samples from 18 European countries. Bremen (Germany): medical laboratory Bremen. (Report Glyphosate MLHB-2013-06-06); p. 18. Available from: https://www.bund.net/fileadmin/bundnet/pdfs/gentechnik/130612\_gentechnik\_bund\_glyphosat\_urin\_analyse.pdf.
- IARC. 2015. Glyphosate. In: Some organophosphate insecticides and herbicides: diazinon, glyphosate, malathion, parathion, tetrachlorvinphos. IARC working group, March 3-10, 2015. Lyon (France): World Health Organization (WHO), International Agency for Research on Cancer (IARC). (IARC monographs on the evaluation of carcinogen risks to humans, vol 112); p. 1–92. Available from: http://monographs.iarc.fr/ ENG/Monographs/vol112/index.php.

- JMPR. 2014. 5.21. Glyphosate (158) and metabolites. In: Pesticide residues in food 2013. Joint FAO/WHO meeting on pesticide residues and the WHO core assessment group on pesticide residues, Geneva, 17 to 26 September 2013. Rome: Food and Agriculture Organization of the United Nations/Geneva, World Health Organization (WHO). (FAO Plant Production and Protection Paper No. 219); p. 225–228, 484–486. Available from: http://www.fao.org/publications/card/en/c/299ca869ae51-5093-8407-9cb30782b9f5/.
- JMPR. 2016. Summary report for diazinon, glyphosate, malathion. Geneva, Switzerland: Food and agriculture organization of the United Nations/ Geneva, World Health Organization (WHO). Joint FAO/WHO meeting on pesticide residues (JMPR); p. 6. Available from: http://www.who.int/ foodsafety/jmprsummary2016.pdf?ua =1.
- Jönsson J, Camm R, Hall T. 2013. Removal and degradation of glyphosate in water treatment: a review. Aqua. 62:395–408.
- Krüger M, Schledorn P, Shrödl W, Wolfgang Hoppe H, Lutz W, Shehata AA. 2014. Detection of glyphosate residues in animals and humans. J Environ Anal Toxicol. 4:210. doi: 10.4172/2161-0525.1000210.
- Markard C. 2014. Ergebnisse der Vorstudie HBM von Glyphosat. Dessau-Roßlau (Germany): Federal Environmental Agency (UBA), Umweltprobenbank des Bundes. [Unpublished Report provided to] Berlin (Germany): German Federal Institute for Risk Assessment (BfR).
- Mesnage R, Moesch C, Grand R, Lauthier G, Vendômois J, Gress S, Séralini G. 2012. Glyphosate exposure in a farmer's family. J Environ Protect. 3:1001–1003.

- Niemann L, Sieke C, Pfeil R, Solecki R. 2015. A critical review of glyphosate findings in human urine samples and comparison with the exposure of operators and consumers. J Verbr Lebensm. 10:3–12.
- Solomon KR, Takacs P. 2002. Probabilistic risk assessment using species sensitivity distributions. In: Posthuma L, Suter GW, Traas T, editors. Species sensitivity distributions in ecotoxicology. Boca Raton (FL): CRC Press; p. 285–313.
- US EPA. 2009. Exposure factors handbook: review draft. Washington (DC): U.S. Environmental Protection Agency (US EPA), Office of Research and Development, National Center for Environmental Assessment. (No. EPA/600/R-09/052A); p. 1265. Available from: http://cfpub.epa.gov/ ncea/cfm/recordisplay.cfm?deid =209866.
- US EPA. 2012. Glyphosate. section 3 registration concerning the application of glyphosate to carrots, sweet potato, teff, oilseeds (crop group (CG) 20) and to update the CG definitions for bulb vegetable (CG 3-07), fruiting vegetable (CG 8-10), citrus fruit (CG 10-10), porne fruit (CG 11-10), berry (CG 13-07), human health risk assessment. Washington (DC): U.S. Environmental Protection Agency (US EPA), Office of Chemical Safety and Pollution Prevention. (No. Decision No.: 459870); p. 28.
- USGS. 2015. NAWQA Database. Reston (VA): United States Geological Survey (USGS); [cited 2015 Sep 2]. Available from: http://cida.usgs.gov/ nawqa\_public/apex/f?p=136:1:0.
- Wester RC, Melendres J, Sarason R, McMaster J, Maibach HI. 1991. Glyphosate skin binding, absorption, residual tissue distribution, and skin decontamination. Fundam Appl Toxicol. 16:725–732.

# Supplemental information

Study	Event	Technique	ID	Test Item	Sys-dose mg/kg/d
Kramer 1978	Re-entry day 7	Other	Patch	Glyphosate	5.43E-07
Kramer 1978	Handgun - tractor	Tractor	Patch	Glyphosate	1.22E-06
Kramer 1978	Boom spray	Tractor	Patch	Glyphosate	1.31E-06
Kramer 1978	Handgun - tractor	Tractor	Patch	Glyphosate	1.95E-06
Cowell and Steinmetz 1990a	Scout	Other	Patch	Glyphosate	2.30E-06
Kramer 1978	Boom spray	Tractor	Patch	Glyphosate	3.16E-06
Kramer 1978	Re-entry day 1-2	Other	Patch	Glyphosate	3.39E-06
Kramer 1978	Backpack	Handheld	Patch	Glyphosate	4.22E-06
Machado-Neto et al. 2000	Spray application	Tractor	Patch	Tracer	4.47E-06
Machado-Neto et al. 2000	Mixer	Mixer	Patch	Tracer	9.49E-06
Machado-Neto et al. 2000	Spray application	Tractor	Patch	Tracer	9.57E-06
Kramer 1978	Tank fill	Mixer	Patch	Glyphosate	9.71E-06
Kramer 1978	Handgun - tractor	Tractor	Patch	Glyphosate	9.74E-06
Kramer 1978	Backpack	Handheld	Patch	Glyphosate	1.23E-05
Kramer 1978	Handgun	Handheld	Patch	Glyphosate	1.51E-05
Kramer 1978	Re-entry day 1-1	Other	Patch	Glyphosate	1.55E-05
Kramer 1978	Re-entry day 3	Other	Patch	Glyphosate	1.72E-05
Kramer 1978	Backpack	Handheld	Patch	Glyphosate	2.66E-05
Johnson et al. 2005	CDA	Handheld	Patch	Glyphosate	2.82E-05
Cowell and Steinmetz 1990b	Backpack	Handheld	Patch	Glyphosate	3.09E-05
Cowell and Steinmetz 1990b	Backpack	Handheld	Patch	Glyphosate	3.14E-05
Kramer 1978	Boom spray	Tractor	Patch	Glyphosate	3.15E-05
Machado-Neto et al. 2000	Backpack	Handheld	Patch	Tracer	3.99E-05
Cowell and Steinmetz 1990a	Appl.	Tractor	Patch	Glyphosate	4.52E-05
Machado-Neto et al. 2000	Spray application	Tractor	Patch	Tracer	4.99E-05
Machado-Neto et al. 2000	Backpack	Handheld	Patch	Tracer	5.40E-05
Cowell and Steinmetz 1990b	Mixer	Mixer	Patch	Glyphosate	6.30E-05
Cowell and Steinmetz 1990b	Backpack	Handheld	Patch	Glyphosate	6.66E-05
Machado-Neto et al. 2000	Spray application	Tractor	Patch	Tracer	7.10E-05
Johnson et al. 2005	CDA	Handheld	Patch	Glyphosate	7.25E-05
Kramer 1978	Handgun	Handheld	Patch	Glyphosate	7.37E-05
Cowell and Steinmetz 1990b	Backpack	Handheld	Patch	Glyphosate	7.44E-05
Cowell and Steinmetz 1990b	Backpack	Handheld	Patch	Glyphosate	7.64E-05
Johnson et al. 2005	CDA	Handheld	Patch	Glyphosate	1.01E-04
Cowell and Steinmetz 1990b	Backpack	Handheld	Patch	Glyphosate	1.05E-04
Cowell and Steinmetz 1990b	Backpack	Handheld	Patch	Glyphosate	1.07E-04
Cowell and Steinmetz 1990b	Backpack	Handheld	Patch	Glyphosate	1.31E-04
Cowell and Steinmetz 1990b	Mixer	Mixer	Patch	Glyphosate	1.63E-04
Cowell and Steinmetz 1990b	Backpack	Handheld	Patch	Glyphosate	1.76E-04
Machado-Neto et al. 2000	Mixer	Mixer	Patch	Tracer	1.85E-04
Johnson et al. 2005	CDA	Handheld	Patch	Glyphosate	1.85E-04
Cowell and Steinmetz 1990b	Backpack	Handheld	Patch	Glyphosate	2.03E-04
Johnson et al. 2005	CDA	Handheld	Patch	Glyphosate	2.06E-04

SI Table 1. Normalized systemic exposures to glyphosate conducted with passive dosimetry

Study	Event	Technique	ID	Test Item	Sys-dose mg/kg/d
Machado-Neto et al. 2000	Spray application	Tractor	Patch	Tracer	2.11E-04
Edmiston et al. 1995	Mix/load/application	Right of way	Whole	Glyphosate	2.37E-04
Edmiston et al. 1995	Mix/load/application	Right of way	Whole	Glyphosate	2.48E-04
Edmiston et al. 1995	Mix/load/application	Right of way	Whole	Glyphosate	2.71E-04
Edmiston et al. 1995	Mix/load/application	Right of way	Whole	Glyphosate	2.78E-04
Edmiston et al. 1995	Mix/load/application	Right of way	Whole	Glyphosate	2.94E-04
Edmiston et al. 1995	Mix/load/application	Right of way	Whole	Glyphosate	3.07E-04
Edmiston et al. 1995	Mix/load/application	Right of way	Whole	Glyphosate	3.07E-04
Machado-Neto et al. 2000	Spray application	Tractor	Patch	Tracer	3.09E-04
Edmiston et al. 1995	Mix/load/application	Right of way	Whole	Glyphosate	3.09E-04
Machado-Neto et al. 2000	Spray application	Tractor	Patch	Tracer	3.42E-04
Johnson et al. 2005	CDA	Handheld	Patch	Glyphosate	3.88E-04
Edmiston et al. 1995	Mix/load/application	Right of way	Whole	Glyphosate	4.03E-04
Kramer 1978	Handgun	Handheld	Patch	Glyphosate	4.13E-04
Kramer 1978	Mixer	Mixer	Patch	Glyphosate	4.25E-04
Cowell and Steinmetz 1990b	Backpack	Handheld	Patch	Glyphosate	4.63E-04
Edmiston et al. 1995	Mix/load/application	Right of way	Whole	Glyphosate	4.66E-04
Edmiston et al. 1995	Mix/load/application	Right of way	Whole	Glyphosate	4.84E-04
Edmiston et al. 1995	Mix/load/application	Right of way	Whole	Glyphosate	4.99E-04
Edmiston et al. 1995	Mix/load/application	Right of way	Whole	Glyphosate	5.05E-04
Edmiston et al. 1995	Mix/load/application	Right of way	Whole	Glyphosate	5.66E-04
Cowell and Steinmetz 1990b	Backpack	Handheld	Patch	Glyphosate	6.37E-04
Cowell and Steinmetz 1990b	Backpack	Handheld	Patch	Glyphosate	6.81E-04
Edmiston et al. 1995	Mix/load/application	Right of way	Whole	Glyphosate	7.28E-04
Edmiston et al. 1995	Mix/load/application	Right of way	Whole	Glyphosate	7.56E-04
Johnson et al. 2005	CDA	Handheld	Patch	Glyphosate	8.50E-04
Edmiston et al. 1995	Mix/load/application	Right of way	Whole	Glyphosate	8.94E-04
Edmiston et al. 1995	Mix/load/application	Right of way	Whole	Glyphosate	9.38E-04
Tan et al. 1987	Mixer	Mixer	Day 3	Tracer	1.01E-03
Johnson et al. 2005	CDA	Handheld	Patch	Glyphosate	1.12E-03
Johnson et al. 2005	CDA	Handheld	Patch	Glyphosate	1.13E-03
Manning 1991	Mistblower	Handheld	Patch	Glyphosate	1.25E-03
Cowell and Steinmetz 1990a	Appl.	Tractor	Patch	Glyphosate	1.29E-03
Cowell and Steinmetz 1990a	Weeder	Other	Patch	Glyphosate	1.34E-03
Kramer 1978	Mixer	Mixer	Plot 4,5,6	Glyphosate	1.45E-03
Tan et al. 1987	Mixer	Mixer	Patch	Tracer	1.46E-03
Johnson et al. 2005	CDA	Handheld	Patch	Glyphosate	1.61E-03
Cowell and Steinmetz 1990a	Weeder	Other	Patch	Glyphosate	1.74E-03
Manning 1991	Mistblower	Handheld	Patch	Glyphosate	2.16E-03
Manning 1991	Mistblower	Handheld	Patch	Glyphosate	3.11E-03
Kramer 1978	Mixer	Mixer	Patch	Glyphosate	3.42E-03
Tan et al. 1987	Mixer	Mixer	Patch	Tracer	3.65E-03
Manning 1991	Mistblower	Handheld	Patch	Glyphosate	3.71E-03
Manning 1991	Mistblower	Handheld	Patch	Glyphosate	4.28E-03
Tan et al. 1987	Backpack	Handheld	Patch	Tracer	4.53E-03
Manning 1991	Mistblower	Handheld	Patch	Glyphosate	5.16E-03

Study	Event	Technique	ID	Test Item	Sys-dose mg/kg/d
Johnson et al. 2005	CDA	Handheld	Patch	Glyphosate	6.28E-03
Manning 1991	Mistblower	Handheld	Patch	Glyphosate	6.29E-03
Momesso and Machado Neto 2003	Application	Tractor	Whole	Tracer	7.58E-03
Momesso and Machado Neto 2003	Application	Tractor	Whole	Tracer	7.74E-03
Manning 1991	Mistblower	Handheld	Patch	Glyphosate	8.01 E-03
Momesso and Machado Neto 2003	Application	Tractor	Whole	Tracer	8.19E-03
Momesso and Machado Neto 2003	Application	Tractor	Whole	Tracer	8.32E-03
Tan et al. 1987	Backpack	Handheld	Patch	Tracer	8.66E-03
Momesso and Machado Neto 2003	Application	Tractor	Whole	Tracer	9.15E-03
Momesso and Machado Neto 2003	Application	Tractor	Whole	Tracer	1.02E-02
Tan et al. 1987	Backpack	Handheld	Patch	Tracer	1.11E-02
Tan et al. 1987	Backpack	Handheld	Patch	Tracer	1.14E-02
Tan et al. 1987	Backpack	Handheld	Patch	Tracer	1.18E-02
Momesso and Machado Neto 2003	Application	Tractor	Whole	Tracer	1.29E-02
Tan et al. 1987	CDA	Handheld	Patch	Tracer	1.30E-02
Johnson et al. 2005	CDA	Handheld	Patch	Glyphosate	1.65E-02
Momesso and Machado Neto 2003	Application	Tractor	Whole	Tracer	1.81E-02
Tan et al. 1987	CDA	Handheld	Patch	Tracer	1.82E-02
Tan et al. 1987	CDA	Handheld	Patch	Tracer	2.11E-02
Tan et al. 1987	Backpack	Handheld	Patch	Tracer	2.13E-02
Momesso and Machado Neto 2003	Application	Tractor	Whole	Tracer	2.30E-02
Momesso and Machado Neto 2003	Application	Tractor	Whole	Tracer	2.56E-02
Momesso and Machado Neto 2003	Application	Tractor	Whole	Tracer	2.64E-02
Momesso and Machado Neto 2003	Application	Tractor	Whole	Tracer	2.94E-02
Tan et al. 1987	CDA	Handheld	Patch	Tracer	3.01E-02
Tan et al. 1987	Mixer	Mixer	Patch	Tracer	3.61E-02
Tan et al. 1987	CDA	Handheld	Patch	Tracer	3.73E-02
Cowell and Steinmetz 1990a	Appl	Tractor	Patch	Glyphosate	4.64E-02
Tan et al. 1987	Mixer	Mixer	Patch	Tracer	4.93E-02
Momesso and Machado Neto 2003	Application	Tractor	Whole	Tracer	5.61 E-02
Tan et al. 1987	CDA	Handheld	Patch	Tracer	6.39E-02
Tan et al. 1987	Mixer	Mixer	Patch	Tracer	6.40E-02
				50 <sup>th</sup> centile	0.0005
				90 <sup>th</sup> centile	0.021

CDA = Controlled Droplet Applicator

Study	Activity	Application technique	Dosimeter	Test item	Sys-dose mg/kg/d
Bleek 2007	Backpack	Mixer	Urine	Glyphosate	1.30E-05
Bleek 2007	Backpack	Mixer	Urine	Glyphosate	2.13E-05
Acquavella et al. 2004	Spray application	Tractor	Urine	Glyphosate	2.41E-05
Acquavella et al. 2004	Spray application	Tractor	Urine	Glyphosate	2.54E-05
Acquavella et al. 2004	Spray application	Tractor	Urine	Glyphosate	2.64E-05
Bleek 2007	Backpack	Mixer	Urine	Glyphosate	2.69E-05

Study	Activity	Application technique	Dosimeter	Test item	Sys-dose mg/kg/d
Bleek 2007	Backpack	Mixer	Urine	Glyphosate	2.74E-05
Acquavella et al. 2004	Spray application	Tractor	Urine	Glyphosate	2.76E-05
Acquavella et al. 2004	Spray application	Tractor	Urine	Glyphosate	2.80E-05
Acquavella et al. 2004	Spray application	Tractor	Urine	Glyphosate	2.92E-05
Acquavella et al. 2004	Spray application	Tractor	Urine	Glyphosate	3.09E-05
Acquavella et al. 2004	Spray application	Tractor	Urine	Glyphosate	3.24E-05
Acquavella et al. 2004	Spray application	Tractor	Urine	Glyphosate	3.26E-05
Bleek 2007	Backpack	Mixer	Urine	Glyphosate	3.40E-05
Acquavella et al. 2004	Spray application	Tractor	Urine	Glyphosate	3.58E-05
Bleek 2007	Backpack	Mixer	Urine	Glyphosate	3.63E-05
Acquavella et al. 2004	Spray application	Tractor	Urine	Glyphosate	3.74E-05
Acquavella et al. 2004	Spray application	Tractor	Urine	Glyphosate	3.81 E-05
Acquavella et al. 2004	Spray application	Tractor	Urine	Glyphosate	4.11E-05
Acquavella et al. 2004	Spray application	Tractor	Urine	Glyphosate	4.28E-05
Acquavella et al. 2004	Spray application	Tractor	Urine	Glyphosate	4.45E-05
Acquavella et al. 2004	Spray application	Tractor	Urine	Glyphosate	4.63E-05
Acquavella et al. 2004	Spray application	Tractor	Urine	Glyphosate	4.66E-05
Bleek 2007	Backpack	Puro shielded	Urine	Glyphosate	5.21E-05
Acquavella et al. 2004	Spray application	Tractor	Urine	Glyphosate	5.36E-05
Acquavella et al. 2004	Spray application	Tractor	Urine	Glyphosate	5.80E-05
Acquavella et al. 2004	Spray application	Tractor	Urine	Glyphosate	5.88E-05
Acquavella et al. 2004	Spray application	Tractor	Urine	Glyphosate	6.38E-05
Acquavella et al. 2004	Spray application	Tractor	Urine	Glyphosate	6.54E-05
Bleek 2007	Backpack	Applicator	Urine	Glyphosate	6.59E-05
Acquavella et al. 2004	Spray application	Tractor	Urine	Glyphosate	6.60E-05
Acquavella et al. 2004	Spray application	Tractor	Urine	Glyphosate	6.75E-05
Acquavella et al. 2004	Spray application	Tractor	Urine	Glyphosate	7.00E-05
Acquavella et al. 2004	Spray application	Tractor	Urine	Glyphosate	7.09E-05
Acquavella et al. 2004	Spray application	Tractor	Urine	Glyphosate	7.26E-05
Bleek 2007	Backpack	Puro shielded	Urine	Glyphosate	7.62E-05
Bleek 2007	Backpack	Mixer	Urine	Glyphosate	8.28E-05
Bleek 2007	Backpack	Applicator	Urine	Glyphosate	9.48E-05
Bleek 2007	Backpack	Puro shielded	Urine	Glyphosate	1.01E-04
Acquavella et al. 2004	Spray application	Tractor	Urine	Glyphosate	1.03E-04
Acquavella et al. 2004	Spray application	Tractor	Urine	Glyphosate	1.05E-04
Bleek 2007	Backpack	Mixer	Urine	Glyphosate	1.11E-04
Bleek 2007	Backpack	Puro unshielded	Urine	Glyphosate	1.15E-04
Abdelghani 1995	Spray application	Right of way	Urine	Glyphosate	1.18E-04
Acquavella et al. 2004	Spray application	Tractor	Urine	Glyphosate	1.19E-04
Bleek 2007	Backpack	Applicator	Urine	Glyphosate	1.28E-04
Cowell and Steinmetz 1990a	Appl.	Tractor	Urine	Glyphosate	1.29E-04
Bleek 2007	Backpack	Puro unshielded	Urine	Glyphosate	1.39E-04
Cowell and Steinmetz 1990a	Appl.	Tractor	Urine	Glyphosate	1.40E-04
Bleek 2007	Backpack	Puro shielded	Urine	Glyphosate	1.44E-04

Study	Activity	Application technique	Dosimeter	Test item	Sys-dose mg/kg/d
Bleek 2007	Backpack	Applicator	Urine	Glyphosate	1.61E-04
Bleek 2007	Backpack	Puro shielded	Urine	Glyphosate	1.67E-04
Bleek 2007	Backpack	Mixer	Urine	Glyphosate	1.71E-04
Acquavella et al. 2004	Spray application	Tractor	Urine	Glyphosate	1.74E-04
Cowell and Steinmetz 1990b	Backpack	Handheld	Urine	Glyphosate	1.80E-04
Acquavella et al. 2004	Spray application	Tractor	Urine	Glyphosate	1.84E-04
Acquavella et al. 2004	Spray application	Tractor	Urine	Glyphosate	1.92E-04
Acquavella et al. 2004	Spray application	Tractor	Urine	Glyphosate	2.06E-04
Bleek 2007	Backpack	Applicator	Urine	Glyphosate	2.12E-04
Acquavella et al. 2004	Spray application	Tractor	Urine	Glyphosate	2.20E-04
Cowell and Steinmetz 1990b	Backpack	Handheld	Urine	Glyphosate	2.50E-04
Acquavella et al. 2004	Spray application	Tractor	Patch	Glyphosate	2.52E-04
Bleek 2007	Backpack	Puro unshielded	Urine	Glyphosate	2.53E-04
Bleek 2007	Backpack	Puro shielded	Urine	Glyphosate	2.58E-04
Bleek 2007	Backpack	Applicator	Urine	Glyphosate	2.64E-04
Cowell and Steinmetz 1990b	Backpack	Handheld	Urine	Glyphosate	2.74E-04
Bleek 2007	Backpack	Mixer	Urine	Glyphosate	2.76E-04
Bleek 2007	Backpack	Puro unshielded	Urine	Glyphosate	2.80E-04
Abdelghani 1995	Spray application	Right of way	Urine	Glyphosate	2.84E-04
Acquavella et al. 2004	Spray application	Tractor	Urine	Glyphosate	2.91E-04
Abdelghani 1995	Spray application	Right of way	Urine	Glyphosate	2.96E-04
Bleek 2007	Backpack	Applicator	Urine	Glyphosate	3.12E-04
Abdelghani 1995	Spray application	Right of way	Urine	Glyphosate	3.20E-04
Bleek 2007	Backpack	Puro shielded	Urine	Glyphosate	3.29E-04
Abdelghani 1995	Spray application	Right of way	Urine	Glyphosate	3.44E-04
Bleek 2007	Backpack	Mixer	Urine	Glyphosate	3.52E-04
Bleek 2007	Backpack	Applicator	Urine	Glyphosate	3.55E-04
Bleek 2007	Backpack	Applicator	Urine	Glyphosate	3.68E-04
Acquavella et al. 2004	Spray application	Tractor	Urine	Glyphosate	3.71E-04
Cowell and Steinmetz 1990b	Mixer	Mixer	Urine	Glyphosate	3.74E-04
Bleek 2007	Backpack	Applicator	Urine	Glyphosate	3.85E-04
Cowell and Steinmetz 1990b	Backpack	Handheld	Urine	Glyphosate	3.91E-04
Abdelghani 1995	Spray application	Right of way	Urine	Glyphosate	3.91E-04
Bleek 2007	Backpack	Puro unshielded	Urine	Glyphosate	3.95E-04
Cowell and Steinmetz 1990b	Backpack	Handheld	Urine	Glyphosate	4.01E-04
Acquavella et al. 2004	Spray application	Tractor	Urine	Glyphosate	4.01E-04
Abdelghani 1995	Spray application	Right of way	Urine	Glyphosate	4.15E-04
Abdelghani 1995	Spray application	Right of way	Urine	Glyphosate	4.15E-04
Cowell and Steinmetz 1990b	Backpack	Handheld	Urine	Glyphosate	4.19E-04
Bleek 2007	Backpack	Applicator	Urine	Glyphosate	4.20E-04
Bleek 2007	Backpack	Puro unshielded	Urine	Glyphosate	4.39E-04
Cowell and Steinmetz 1990b	Backpack	Handheld	Urine	Glyphosate	4.69E-04
Acquavella et al. 2004	Spray application	Tractor	Urine	Glyphosate	4.74E-04

Study	Activity	Application technique	Dosimeter	Test item	Sys-dose mg/kg/d
Acquavella et al. 2004	Spray application	Tractor	Urine	Glyphosate	4.80E-04
Acquavella et al. 2004	Spray application	Tractor	Urine	Glyphosate	4.81E-04
Cowell and Steinmetz 1990a	Appl.	Tractor	Urine	Glyphosate	5.09E-04
Cowell and Steinmetz 1990b	Backpack	Handheld	Urine	Glyphosate	5.34E-04
Cowell and Steinmetz 1990b	Backpack	Handheld	Urine	Glyphosate	5.43E-04
Bleek 2007	Backpack	Puro shielded	Urine	Glyphosate	5.50E-04
Bleek 2007	Backpack	Puro shielded	Urine	Glyphosate	5.51E-04
Acquavella et al. 2004	Spray application	Tractor	Urine	Glyphosate	5.71E-04
Bleek 2007	Backpack	Puro unshielded	Urine	Glyphosate	5.89E-04
Abdelghani 1995	Spray application	Right of way	Urine	Glyphosate	6.16E-04
Cowell and Steinmetz 1990b	Mixer	Mixer	Urine	Glyphosate	6.82E-04
Bleek 2007	Backpack	Puro unshielded	Urine	Glyphosate	6.98E-04
Cowell and Steinmetz 1990b	Backpack	Handheld	Urine	Glyphosate	7.04E-04
Abdelghani 1995	Spray application	Right of way	Urine	Glyphosate	7.35E-04
Acquavella et al. 2004	Spray application	Tractor	Urine	Glyphosate	8.33E-04
Bleek 2007	Backpack	Applicator	Urine	Glyphosate	8.48E-04
Bleek 2007	Backpack	Puro unshielded	Urine	Glyphosate	8.80E-04
Acquavella et al. 2004	Spray application	Tractor	Urine	Glyphosate	8.83E-04
Abdelghani 1995	Spray application	Right of way	Urine	Glyphosate	8.89E-04
Acquavella et al. 2004	Spray application	Tractor	Urine	Glyphosate	1.15E-03
Cowell and Steinmetz 1990a	Appl.	Tractor	Urine	Glyphosate	1.27E-03
Bleek 2007	Backpack	Puro unshielded	Urine	Glyphosate	1.37E-03
Bleek 2007	Backpack	Puro shielded	Urine	Glyphosate	1.37E-03
Bleek 2007	Backpack	Puro unshielded	Urine	Glyphosate	1.50E-03
Acquavella et al. 2004	Spray application	Tractor	Urine	Glyphosate	1.51E-03
Cowell and Steinmetz 1990b	Backpack	Handheld	Urine	Glyphosate	1.53E-03
Cowell and Steinmetz 1990b	Backpack	Handheld	Urine	Glyphosate	1.59E-03
Abdelghani 1995	Spray application	Right of way	Urine	Glyphosate	1.68E-03
Bleek 2007	Backpack	Puro unshielded	Urine	Glyphosate	1.72E-03
Bleek 2007	Backpack	Mixer	Urine	Glyphosate	2.07E-03
Acquavella et al. 2004	Spray application	Tractor	Urine	Glyphosate	2.28E-03
Abdelghani 1995	Spray application	Right of way	Urine	Glyphosate	2.39E-03
Jauhiainen et al. 1991	Brush-saw	Handheld	Urine	Glyphosate	2.61 E-03
Cowell and Steinmetz 1990b	Backpack	Handheld	Urine	Glyphosate	2.74E-03
Abdelghani 1995	Spray application	Right of way	Urine	Glyphosate	4.56E-03
				50 <sup>th</sup> centile	0.0003
				90 <sup>th</sup> centile	0.0014

# **SI References**

Abdelghani AA. 1995. Assessment of the exposure of workers applying herbicide mixtures (2,4-D\_Roundup, garlon-3A\_Roundup) toxicity and fate of these mixtures in the environment (summary report). [Unpublished Report] New Orleans (LA): Louisiana Transportation Research Center. (No. State Project ] 736-14-0067), 60 p.

Acquavella JF, Alexander BH, Mandel JS, Gustin C, Baker B, Chapman P, Bleeke M. 2004. Glyphosate biomonitoring for farmers and their families: results from the Farm Family Exposure Study. Environ Health Perspect. 112:321-326.

Bleek MS. 2007. MON 78294: an applicator exposure study conducted in Spain (Autumn 2005) using biomonitoring. [Unpublished Report] St. Louis (MO): Monsanto Company. (No. MSL-19888), 539 p.

Cowell JE, Steinmetz JR. 1990a. Assessment of forestry nursery workers exposure to glyphosate during normal operations. [Unpublished Report] St. Louis (MO): Monsanto Company. (No. MSL-9655), 195 p.

Cowell JE, Steinmetz JR. 1990b. Assessment of forest worker exposures to glyphosate during backpack foliar applications of Roundup herbicide. [Unpublished Report] St. Louis (MO): Monsanto Company. (No. MSL-9656), 167 p.

Hoppe H-W. 2013. Determination of glyphosate residue in human urine samples from 18 European countries. Bremen (Germany): Medical Laboratory Bremen. (Report Glyphosate MLHB-2013-06-06), 18 p. Available from:

https://www.bund.net/fileadmin/bundnet/pdfs/gentechnik/130612\_gentechnik\_bund\_glyphosat\_u rin\_analyse.pdf.

Jauhiainen A, Rasanen K, Sarantila R, Nuutinen J, Kangas J. 1991. Occupational exposure of forest workers to glyphosate during brush saw spraying work. Am Ind Hyg Assoc J. 52:61-64.

Johnson PD, Rimmer DA, Garrod AN, Helps JE, Mawdsley C. 2005. Operator exposure when applying amenity herbicides by all-terrain vehicles and controlled droplet applicators. Ann Occup Hyg. 49:25-32.

Kramer RM. 1978. Herbicide applicator exposure to n-nitroso-glyphosate during application of Roundup herbicide and field re-entry. [Unpublished Report] St. Louis (MO): Monsanto Company. (No. MSL-0288).

Machado-Neto JG, Bassini AJ, Aguiar LC. 2000. Safety of working conditions of glyphosate applicators on Eucalyptus forests using knapsack and tractor powered sprayers. Bull Environ Contam Toxicol. 64:309-315.

Manning MJ. 1991. Assessment of worker exposure to glyphosate during mist blower application of Roundup herbicide. [Unpublished Report] St. Louis (MO): Monsanto Company. (No. MSL-10904), 120 p.

Momesso JC, Machado Neto JG. 2003. Efeitos do per <u>o</u>do e volume de aplica <u>o</u> na seguran<u>a</u> dos tratoristas aplicando herbicidas na cultura de cana-de-a<u>c</u>ar (*Saccharum* sp.) [Effects of herbicide spraying period and volume on the safety of tractor drivers spraying herbicides on sugarcane (*Saccharum* sp.) crop]. Planta Daninha. 21:467-478.

Tan S, Ramasamy S, Yeoh C, Ahmad K. 1987. A comparative study on the occupational exposure of spray workers using knapsack and spinning disc sprayers. In: Teng PS, Heong KL, ed. Pesticide management and integrated pest management in Southeast Asia: Proceedings of the Southeast Asia Management and Integrated Pest Management Workshop, 23-27 February 1987, Pattaya, Thailand. Manila, Philippines: Island Publishing House, p. 407-415.