- 05 - - 24

#### Confidential - Subject to Protective Order

Page 337

UNITED STATES DISTRICT COURT NORTHERN DISTRICT OF CALIFORNIA

IN RE: ROUNDUP ) PRODUCTS LIABILITY ) MDL No. 2741 LITIGATION ) Case No.

THIS DOCUMENT RELATES ) 16-md-02741-VC TO ALL CASES )

SATURDAY, APRIL 8, 2017 CONFIDENTIAL - SUBJECT TO PROTECTIVE ORDER

Videotaped deposition of John Acquavella, Ph.D., Volume II, held at the offices of HUSCH BLACKWELL, L.L.C., 190 Carondelet Plaza, Suite 600, St. Louis, Missouri, commencing at 9:11 a.m., on the above date, before Carrie A. Campbell, Registered Diplomate Reporter, Certified Realtime Reporter, Illinois, California & Texas Certified Shorthand Reporter, Missouri & Kansas Certified Court Reporter.



Golkow Technologies, Inc. - 1.877.370.DEPS

#### Case 3:16-md-02741-VC Document 651-5 Filed 10/28/17 Page 2 of 82

Confidential - Subject to Protective Order

	Page 472
1	MR. MILLER: Excuse me,
2	Counsel. I don't have a copy yet.
3	Thank you. All right. I have
4	it now.
5	QUESTIONS BY MR. COPLE:
6	Q. Do you remember that exhibit,
7	10-5?
8	A. Yes.
9	Q. Now, do you remember yesterday
10	with respect to Exhibit 10-5 counsel asking
11	you questions regarding California's
12	Proposition 65?
13	A. Yes.
14	Q. Now, as a nonlawyer, are you
15	aware whether Prop 65 was triggered by a
16	finding issued by IARC?
17	A. You know, I've heard that. It
18	didn't occur to me yesterday when I was
19	giving testimony, but I know that IARC
20	decisions have an effect in lots of
21	jurisdictions, and California is one of them.
22	Q. IARC determined, based on
23	hazard identification, that glyphosate, in
24	its view, is a probable carcinogen.
25	Is that a correct finding?

Golkow Technologies, Inc. - 1.877.370.DEPS

#### Case 3:16-md-02741-VC Document 651-5 Filed 10/28/17 Page 3 of 82

Confidential - Subject to Protective Order

	Page 473
1	A. Right. So I say yes in the
2	context that they don't consider, you know,
3	feasibility, necessarily, or plausibility,
4	first, based on the amount of likely exposure
5	and the frequency of exposure that people who
6	have contact with the chemical are likely to
7	have.
8	So that's the shorthand for
9	that is hazard identification, so, yes, in
10	that context.
11	Q. Did IARC get the science
12	correct?
13	A. We think science we think
14	IARC got the science wrong, and we think they
15	got the science wrong in many different
16	areas, toxicology, genotoxicity, and also had
17	a different interpretation of the
18	epidemiology than the IARC epidemiology
19	working group.
20	Q. Based on your scientific review
21	for your expert epi panel as part of
22	Intertek, did you find that there's evidence
23	of carcinogenicity with exposure to
24	glyphosate?
25	MR. MILLER: Expert.

Golkow Technologies, Inc. - 1.877.370.DEPS



Occupational Cancer Research Centre

# An Detailed Evaluation of Glyphosate Use and the Risk of Non-Hodgkin Lymphoma in the North American Pooled Project (NAPP)

CSEB Conference | Mississauga, ON | June 3, 2015



# **About NHL and Glyphosate**

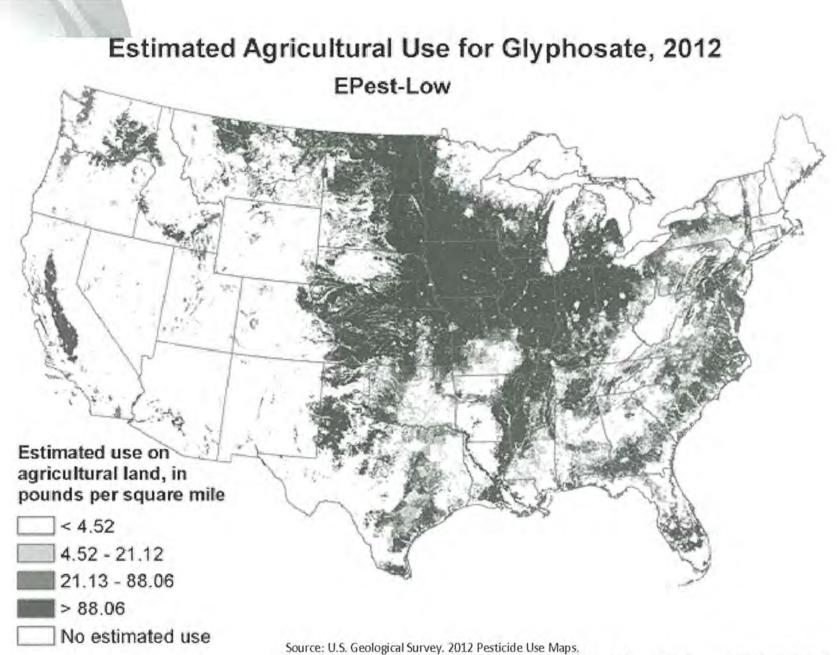
### NHL is...

- A cancer that starts in the lymphocytes
- Heterogeneous, according to type of cell affected

### Glyphosate is...

- A broad-spectrum herbicide
- Commonly known as "Roundup"
- The most frequently used herbicide in the world





https://water.usgs.gov/nawqa/pnsp/usage/maps/show\_map.php?year=2012&map=GLYPHOSATE&hilo=L

# **IARC Evaluation of Glyphosate**

- Limited evidence of NHL in humans and sufficient evidence of cancer in animals
- Mechanistic evidence of genotoxicity and oxidative stress
- Classified as Group 2A (probably carcinogenic)

#### Carcinogenicity of tetrachlorvinphos, parathion, malathion, diazinon, and glyphosate

In March 2015, 17 experts from to the bioactive metabolite, paraexon, 11 countries met at the International Agency for Research on Cancer (IARC; bacterial mutagenesis tests were Lyon, France) to assess the carcinogenicity of the organophosphate posticidos tetrachlorviophos, paralhion, malathion, diazinon, and glyphosate (table). These assessments will be bud density." Parathion use has been published as volume 112 of the IARC severely restricted since the 1980s. Monographs.<sup>1</sup>

The insecticides tetrachlorvinphos diazinon were classified as "probably

is similar across species. Although negative, parathion induced DNA and chromosomal damage in human cells in vilro, Paralhion markedy increased rat mammary gland terminal end

The insecticides malathion and

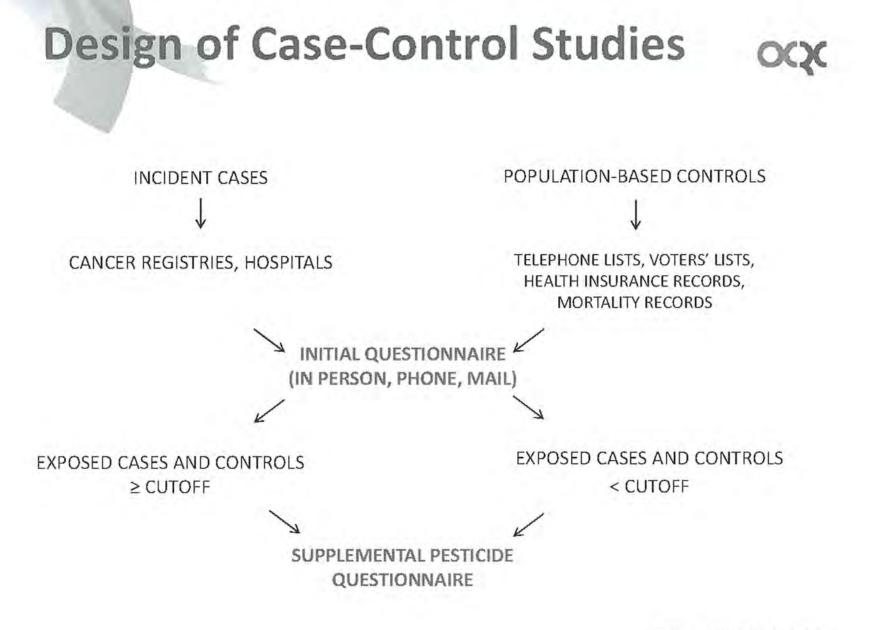
aggressive cancers after adjustment for other pesticides.º In mice, malathion increased hepatocellular adenoma or carcinoma (combined).20 In rats, it increased thyroid carcinema in males, hepatocellular adenoma or carcinoma (combined) in females, and mainmary gland adencearcinomaafter subcutaneous injection in handst oned 2023 females." Malathion is rapidly absorbed Published Deline and distributed. Metabolism to the March 20, 2015



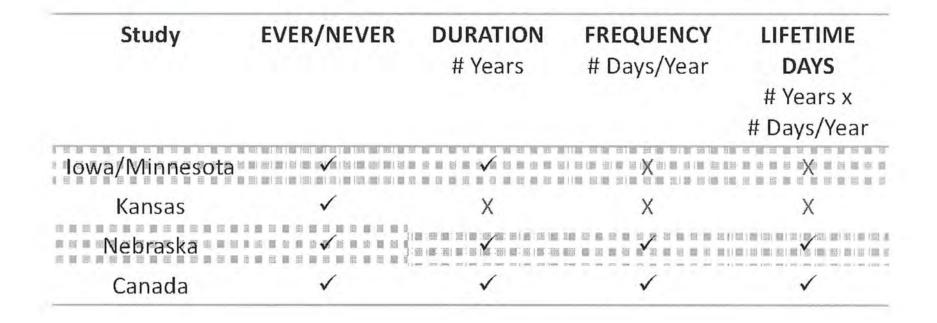
httm ada der mel 10 1516/

## **North American Pooled Project**









### **Conceptual Framework for Analysis**

#### **Glyphosate Use**

Ever/Never Duration Frequency Lifetime days **NHL Risk** 

Overall FL DLBCL SLL Other

Age, sex, state/province, lymphatic/hematopoietic cancer in a firstdegree relative, use of proxy respondent, use of any PPE, use of 2,4-D, use of dicamba, use of malathion

Covariates

# **Proxy Respondent Analysis**

#### **Glyphosate Use**

Ever/Never Duration Frequency Lifetime days Proxy and self-respondents Self-respondents only **NHL Risk** 

Overall FL DLBCL SLL Other

Age, sex, state/province, lymphatic/hematopoietic cancer in a firstdegree relative, use of any PPE, use of 2,4-D, use of dicamba, use of malathion

Covariates

# Selected Characteristics of NHL Cases occ and Controls

Variable	Cases (N)	Controls (N)	OR (95% CI)
N Histological sub-type	1690	***5131	1 100 1 102 (100 102) 100 1 121 100 1221 100 1 122 100 1231 100 1 123 100 1231 100 1231 100 1231 100 1231 100 1 123 1 100 (123 100 1231 100 1231 100 1231 100 1231 100 1233 100 1233 100 1233 100 1233 100 1233 100 1233 100 123
Follicular (FL) Diffuse (DLBCL)	468 647		(2)       (
Small lymphocytic (SLL) Other Location			
U.S. Canada	1177 513	3625 1506	
Respondent type Proxy Self	<b>533</b>	<b>1692</b> 3372	1.05 (0,92, 1,19) 1
Unknown/missing	17	67	

# Selected Characteristics of NHL Cases occ and Controls (Continued)

Variable	Cases (N)	Controls (N)	OR (95% CI)
Lymphatic or hematopoie	etic cancer in a f	irst-degree rela	tive
Yes	139	202	2.10 (1.67, 2.63)
Unknown/missing	1493 58	139 139	
Ever lived or worked on a	farm or ranch		國 法国 如 (時 時) 章 白 都 山 南 夜) 章 白 章 雪
Yes	1102	3276	1.07 (0.94, 1.20)
No Unknown/missing	11	1840 15	

# **Glyphosate Use and NHL Risks**

NHL sub-type	Number of cases who reportedly ever used glyphosate	OR* (95% CI)
Overall	113	1.22 (0.91, 1.63)
FL	28	0.74 (0.44, 1.23)
DLBCL	45	1.32 (0.87, 2.02)
SLL	15	1.87 (0.91, 3.85)
Other	25	1.75 (1.01, 3.03)

\*ORs adjusted for age, sex, state/province, lymphatic or hematopoietic cancer in a first-degree relative, use of a proxy respondent, use of any personal protective equipment, use of 2,4-D, use of dicamba, use of malathion

### Duration (#Years) of Glyphosate Use occ and NHL Risks

# years	and the second	2	OR* (95% CI)		
	Overall	. <u></u>	DLBCL	n a a <b>S<u>h</u>lana a</b>	Other
0	1	1	1	1	1
>0 and ≤3.5	1.40 (0.97, 2.04)	0.72 (0.37, 1.41)	1.77 (1.06, 2.96)	1.53 (0.59, 3.98)	2.23 (1.15, 4.32)
>3.5	1.02 (0.67, 1.54)	0.66 (0.32, 1.35)	1.03 (0.55, 1.93)	2.01 (0.82, 4.95)	1.31 (0.59, 2.90)
P-trend	0.19	0.40	0.09	0.28	0.06

\*ORs adjusted for age, sex, state/province, lymphatic or hematopoietic cancer in a first-degree relative, use of a proxy respondent, use of any personal protective equipment, use of 2,4-D, use of dicamba, use of malathion

## Frequency (#Days/Year) of Glyphosate Handling and NHL Risks

# days/year handled			OR* (95% CI)		
	Overall	FL.	DLBCL		Other
0	1	1	1	1	1
>0 and ≤2	sent in the set of the set of the set of the	a set of the set of the set of the set	0.77 (0.37, 1.58)	1.40 (0.41, 4.74)	1.38 (0.58, 3.30)
>2	1.98 (1.16, 3.40)	1.52 (0.63, 3.67)	2.49 (1.23, 5.04)	2.48	2.21 (0.78, 6.22)
P-trend					0.29

\*ORs adjusted for age, sex, state/province, lymphatic or hematopoietic cancer in a first-degree relative, use of a proxy respondent, use of any personal protective equipment, use of 2,4-D, use of dicamba, use of malathion

## Lifetime Days (#Years x #Days/Year) of Glyphosate Use and NHL Risks

Lifetime days			OR* (95% CI)		
			DLBCL		Other
0	1	1	1	1	1
>0 and ≤7 >7 P-trend	1.00 (0.59, 1.68) 1.19 (0.72, 1.97) 0.79	0.73 (0.29, 1.86) 0.81 (0.34, 1.95) 0.76	0.92 (0.42, 2.01) 1.25 (0.62, 2.52) 0.79	1.17 (0.25, 5.52) 2.31 (0.74, 7.26) 0.35	1.85 (0.75, 4.60) 1.56 (0.59, 4.18) 0.33

\*ORs adjusted for age, sex, state/province, lymphatic or hematopoietic cancer in a first-degree relative, use of a proxy respondent, use of any personal protective equipment, use of 2,4-D, use of dicamba, use of malathion

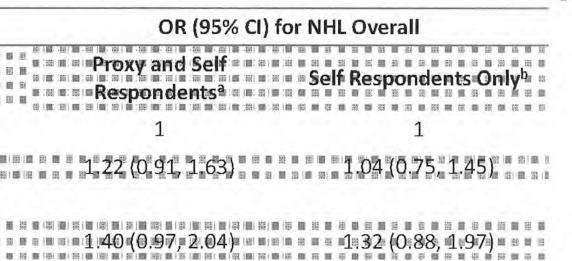


hosate U

Never used

Ever used

Duration (# years)



>3.5	1.02 (0.67, 1.54)	0.85 (0.53, 1.35)
Frequency (# days/year)	eer ( 100 : eer 100 : ees 100 : ees 100 : ees 100 : 100 ( 100 :	
>0 and ≤2	0.83 (0.51, 1.34)	0.76 (0.45, 1.31)

	N IBN		a 📾			189	8	108		£	8	1		11	鸌	1				1	1	118	1					巖		<b>\$</b> 1	<b>III</b> (	891 II			11	100	獼	顅	TER		198 1		E B			100	1			ä (		1	611
I				1	2014 8014 8014	驘			2					108 108 108						1			96	3	(1	1	6		3.	4		in ii	eni d	11	1	KBF		<b>BHI</b>	12		)5		1	1	3.	Ē		710	自		Ø 1	1 3	101
10	题 1		8 🛤	1	-	85	庾	顯		舞 1		R (11	튫	-	展	8	W 1		R 1	1	1	1 (8	1) m	11 服	1.000			展	anti-		圖)	BRI II	DU É DA	181 ) Ø	0) î 199	10	鼮	88	鬪	101	H .	n h	5 10	B	. 10	朣	員	匪	ú.	華『	a	E (8	10
	Li	fe	eti	m	le	C	la	y	5 (	#	y	e	ar	S	х	#	d	ay	/S	1	ye	ea	nr)	)																													
1							8 1	1	1 1	讔	臣	1891		1	II AB	E) 100	88		IRB)	1	188	顓	308		188	1	AB 🔳	Ra	1	B			圜		摄							H			B	IE 13			()		(圖)	[顧]	1

>7
1.19 (0.72, 1.97)
1.17 (0.68, 2.02)

a. ORs adjusted for age, sex, state/province, lymphatic or hematopoietic cancer in a first-degree relative, use of a proxy respondent, use of any PPE, use of 2,4-D, use of dicamba, use of malathion. b. ORs adjusted for age, sex, state/province, lymphatic or hematopoietic cancer in a first-degree relative, use of any PPE, use of 2,4-D, use of malathion

## Challenges



- Slight variations in study designs
- Missing information about intensity, duration, and frequency of glyphosate use
- Measurement error
- Small numbers for certain stratified analyses



- Slight variations in study designs
- Missing information about intensity, duration, and frequency of glyphosate use
- Measurement error
- Small numbers for certain stratified analyses

### Larger sample size = more statistical power

### Conclusions



- Glyphosate use may be associated with 个 NHL risk
- Some differences in risk by sub-type, but not consistent across different glyphosate use metrics
- Large sample size yielded more precise results than possible in previous smaller studies



# **Future Research Priorities**





- Evaluation of other agricultural exposures, confounding, and interactions
- Non-occupational exposure
- Factors that modify exposure, e.g. immune conditions

### Acknowledgements



Canadian investigators

- Shelley A. Harris
- John J. Spinelli
- Punam Pahwa
- James A. Dosman
- John R. McLaughlin

**US** investigators

- Laura Beane Freeman
- Aaron Blair
- Shelia Hoar Zahm
- Kenneth P. Cantor
- Dennis D. Weisenburger



Case 3:16-md-02741-VC Document 651-5 Filed 10/28/17 Page 25 of 82





## Towards a cancer free workplace

www.occupationalcancer.ca

#### Case 3:16-md-02741-VC Document 651-5 Filed 10/28/17 Page 26 of 82

Val. 10. 1155-1163, November 2001



Cancer Epidemiology, Biomarkers & Prevention 1155

#### Non-Hodgkin's Lymphoma and Specific Pesticide Exposures in Men: Cross-Canada Study of Pesticides and Health<sup>1</sup>

Helen H. McDuffie,<sup>2</sup> Punam Pabwa, John R. McLaughlin, John J. Spinelli, Shirley Fincham, James A. Dosman, Diane Robson, Leo F. Skinnider, Norman W. Choi<sup>3</sup>

Centre for Agricultural Medicine, University of Saskatchewan, Saskatoon, Saskatchewan, S7N 0W8 [H. H. M., P. P., J. A. D.]; National Cancer Institute of Canada, Epidemiology Unit, University of Toronto, Taronto, Ontario, MSS 1A8 [J. R. M.]; Centre for Health Evaluation and Outcome Sciences, St. Pauls Hospital, Vancouver, British Columbia, V62 1Y6 [J. S.]; Alberta Cancer Board, Division of Epidemiology, Prevention and Screening, Edmonton, Alberta, T6G 122 [S. F.]; Saskatchewan Cancer Agency, Allan Blair Memorial Centre, Regina, Saskatchewan, S4T 7T1 [D. R.]; Department of Pathology, University of Saskatchewan, Saskatoon, Saskatchewan, S7N 0W8 [L. F. S.]; and Manitoba Cancer Treatment and Research Foundation, Winnipeg, Manitoba, R3E 0V9 [N. W. C.], Canada

#### Abstract

Our objective in the study was to investigate the putative associations of specific pesticides with non-Hodgkin's Lymphoma [NHL; International Classification of Diseases, version 9 (ICD-9) 200, 202]. We conducted a Canadian multicenter population-based incident, case (n = 517)-control (n = 1506) study among men in a diversity of occupations using an initial postal questionnaire followed by a telephone interview for those reporting pesticide exposure of 10 h/year or more, and a 15% random sample of the remainder. Adjusted odds ratios (ORs) were computed using conditional logistic regression stratified by the matching variables of age and province of residence, and subsequently adjusted for statistically significant medical variables (history of measles, mumps, cancer, allergy desensitization treatment, and a positive history of cancer in first-degree relatives). We found that among major chemical classes of herbicides, the risk of NHL was statistically significantly increased by exposure to phenoxyherbicides [OR, 1.38; 95% confidence interval (CI), 1.06-1.81] and to dicamba (OR, 1.88; 95% CI, 1.32-2.68). Exposure to carbamate (OR, 1.92; 95% CI, 1.22-3.04) and to organophosphorus insecticides (OR, 1.73; 95% CL 1.27-2.36), amide fungicides, and the fumigant carbon tetrachloride (OR, 2.42; 95% CI, 1.19-5.14) statistically significantly increased risk. Among individual

compounds, in multivariate analyses, the risk of NHL was statistically significantly increased by exposure to the herbicides 2,4-dichlorophenoxyacetic acid (2,4-D; OR, 1.32; 95% CI, 1.01-1.73), mecoprop (OR, 2.33; 95% CI, 1.58-3.44), and dicamba (OR, 1.68; 95% CI, 1.00-2.81); to the insecticides malathion (OR, 1.83; 95% CI, 1.31-2.55), 1,1,1-trichloro-2,2-bis (4-chlorophenyl) ethane (DDT), carbaryl (OR, 2.11; 95% CI, 1.21-3.69), aldrin, and lindane; and to the fungicides captan and sulfur compounds. In additional multivariate models, which included exposure to other major chemical classes or individual pesticides, personal antecedent cancer, a history of cancer among first-degree relatives, and exposure to mixtures containing dicamba (OR, 1.96; 95% CI, 1.40-2.75) or to mecoprop (OR, 2.22; 95% CI, 1.49-3.29) and to aldrin (OR, 3.42; 95% CI, 1.18-9.95) were significant independent predictors of an increased risk for NHL, whereas a personal history of measles and of allergy desensitization treatments lowered the risk. We concluded that NHL was associated with specific pesticides after adjustment for other independent predictors.

#### Introduction

NHL4 has been epidemiologically associated with farming (1-8), with certain farm practices (9), with pesticide exposure (10-13), and with certain other occupations (14-17). The term pesticide is used to denote a wide variety of chemicals used to destroy weeds (herbicides), insects (insecticides), and mold (fungicides). Such chemicals are widely used in agriculture, horticulture, and forestry, and in the secondary processing of the products of these primary industries. Many of the NHL and pesticide case-control or cohort studies focused either on a small geographical area (1, 2, 4) or on one occupational group (2, 4, 5, 9). Our study encompassed six provinces of Canada with diverse agricultural practices and a number of different types of occupational and nonoccupational exposures to pesticides. Non-Hodgkin's lymphoma incidence rates have been increasing in Canada for the last 25 years reflecting a worldwide trend (18) that has not been explained by improved diagnostic (19) methods or record-keeping (20).

#### Materials and Methods

Study Population. We conducted a population-based casecontrol study among men resident in six Canadian provinces to

<sup>&</sup>lt;sup>1</sup> This research was funded by Health Cauada Grant 6608-1258, the British Columbia Health Research Foundation, and the Centre for Agricultural Medicine, University of Saskatchewan.

<sup>&</sup>lt;sup>2</sup> To whom requests for reprints should addressed, at Centre for Agricultural Medicine, 103 Hospital Drive, P. O. Box 120, Royal University Hospital, Saskatoon, S. K., S7N 0W8, Canada, Phone: (306) 966-6154; Fax: (306) 966-8799; E-mail: mcduffie@sask.usask.ca.

Received 12/20/00; revised 8/13/01: accepted 8/22/01.

The costs of publication of this article were defrayed in part by the payment of page charges. This article must therefore be hereby marked advertisement in accordance with 18 U.S.C. Section 1734 solely to indicate this fact.

<sup>&</sup>lt;sup>3</sup> Dr. Choi was a collaborator who is now deceased.

<sup>&</sup>lt;sup>4</sup> The abbreviations used are: NHL, non-Hodgkin's lymphoma; DDT, 1,1,1-trichloro-2,2-bis (4-chlorophenyl) ethane; STS, soft tissue sarcoma; HD, Hodgkin's disease; MM, multiple myeloma; 2,4-D, 2,4-dichlorophenoxyacetic acid; MCPA, 4-chloro-2-methylphenoxyacetic acid; 2,4,5-T, 2,4,5-trichlorophenoxyacetic acid; OR, odds natio; OR<sub>ndl</sub>, adjusted OR; 95% CI, 95% confidence merval.

7756 NIIL and Pesticides

test the pesticide-exposure hypothesis related to four rare tumors. Incident cases among men, ages 19 years or over, with a first diagnosis of STS, HD, NHL [International Classification of Diseases, version 9 (ICD-9), code 200 pr 202], or MM diagnosed between September 1, 1991, and December 31, 1994, were eligible. To balance the number of cases by geographical regions, each province was assigned a target number of cases in each tumor category. Each province ceased to ascertain cases when their preassigned target was reached. This report is based solely on cases diagnosed with NHL. Cases were ascertained from provincial Cancer Registries except in Quebec, for which hospital ascertainment was used. The Cancer Registries and hospitals provided information, including pathology reports, to confirm the diagnosis. Pathological material was reviewed and classified according to the working formulation by the reference pathologist. Misclassified and ineligible (e.g., Kaposi's sarcoma, known HIV-positive) cases were excluded. Subjects for whom pathological material was unavailable remained in the study. After physician consent was received, postal questionnaires and informed consent forms were mailed to potential cases. Surrogates for deceased cases were not contacted.

Men, ages 19 years and older, selected at random within age constraints from the provincial Health Insurance records (Alberta, Saskatchewan, Manitoba, Quebec), computerized telephone listings (Ontario), or voters' lists (British Columbia) were potential controls. The random control subject selection was stratified by age  $\pm$  2 years to be comparable with the age distribution of the entire case group (STS, HD, NHL, and MM) within each province. Postal questionnaires and informed consent forms were mailed to potential controls. Surrogates for deceased persons were ineligible as controls. All of the participating control subjects were used in the statistical analyses of each cancer site.

Pilot Study. We conducted a pilot study (21) in each provincial region to test study procedures and to determine an operational definition of pesticide exposure to distinguish between environmental (which includes bystander and incidental) and more intensive exposure. Nonoccupational use of pesticides (home, garden, hobby) was included. There were few individuals who were completely free of being exposed to pesticides. Therefore, we constructed graphs that demonstrated that the most efficient definition of pesticide exposure, which discriminated (a) between incidental, bystander, and environmental exposure as compared with more intensive exposure and (b) between cases and controls, was a cumulative total of 10 h peryear to any combination of pesticides. The screening questions in the postal questionnaire were used to trigger telephone interviews among those with cumulative exposure of ≥10 h/year to any combination of herbicides, insecticides, fungicides, fumigants, and/or algicides. The 68 cases and 103 controls who participated in the pilot study are not included in this report.

Pesticides, Pesticide is a generic term describing a variety of compounds of diverse chemical structures and biological modes of action. In this study, the term pesticide refers primarily to herbicides, insecticides, fungicides, and fumigants.

We conducted a validation pilot study of the modified questionnaires (21). Volunteer farmers (n = 27) completed the questionnaires and granted permission for us to access their records of purchases through their local agrochemical supplier. The concordance between the two sources was excellent and discordance was explainable by (*a*) the farmer paid in cash and the supplier discarded the record; (*b*) the farmer purchased the agrochemical in the United States, and, therefore, the local supplier did not have a record; (c) the farmer paid for professional ground or aerial spruying, and the account was listed in another name; or (d) the supplier had destroyed the records.

Questionnaires. The questionnaires were modified versions of the telephone interview questionnaire that was used in studies of pesticide exposure and rare tumors in Kansas (11) and Nebraska (13). With permission, we modified the questionnaire to create postal and telephone interview questionnaires. To control for the effects of other variables known or suspected to be associated with the development of NHL after conducting an extensive literature review, we used the postal questionnaire to capture demographic characteristics, antecedent medical history, family history of cancer, detailed lifetime job history, and occupational exposure history to selected substances, accidental pesticide spills, and use of protective equipment, as well as details of cigarette smoking history. The telephone questionnaire characterized exposure to individual pesticides. The pesticide data were collected at several levels beginning with the broadest categories (e.g., minimal exposure, occupations with potential pesticide exposure) and progressing sequentially to major classes (e.g., herbicides); to chemical groups (e.g., phenoxy herbicides); and finally to individual compounds (e.g., 2,4-D, MCPA, and 2,4,5-T).

In this report, we focus on lifetime exposure to individual pesticides classified by active ingredients and to major chemical classes of herbicides, insecticides, fungicides, and fumigants. We classified exposure by the number of herbicides, insecticides, fungicides, and fumigants reported by cases and controls as well as by the number of days per year of exposure to individual compounds.

Each subject who reported 10 h per year or more of exposure to pesticides (any combination of compounds) as defined by the screening questions, and a 15% random sample of the remainder was mailed a list of pesticides (both chemical and brand names) and an information letter. Each subject was subsequently telephoned to obtain details of pesticide use.

The listed pesticides were chosen for inclusion (22-25); (*u*) if the compound was ever registered for use in Canada and reviewed by the IARC; (*b*) if the pesticide was recently banned or restricted in Canada by the federal licensing agency; or (*c*) if the pesticide was commonly used in Canada for specific purposes.

To ensure consistency, we developed and distributed manuals for provincial study coordinators, interviewers, and data managers. Before commencing data collection, we held a 2-day workshop with provincial coordinators to review data collection procedures and policies, to practice interviewing skills, and to review SPSS-DE (Statistical Packages for the Social Sciences-Data Entry),<sup>5</sup> the custom data entry program that we used. On receipt of a postal questionnaire, the provincial coordinator reviewed it for internal consistency and completeness. Data were computer-entered and verified in the province of origin, transported to the coordinating center, and rechecked for completeness, after which statistical analyses were performed.

Copies of the questionnaires and additional information on pesticides that were not included in this report are available from the corresponding author.

Pathology Review. Pathologists in participating provinces were requested to send blocks or slides of tumor tissue removed at surgery to the reference pathologist. Ten subjects with Ka-

<sup>&</sup>lt;sup>3</sup> SPSS-Data Entry II Statistical Package for the Social Sciences: Statistical Data analysis, SPSS Inc., Chicago, Illinois, 1998.

	NHL, $n =$	517	Controls, n	= 1506	OR# (95% CI)		
	n	16	n	%	OK- (95% CI)		
Age, yr							
<30	64	12.4	356	23.6			
30-39	87	16.8	255	16.9			
40-49	111	21.5	238	15.8			
50-59	143	27.7	370	25.6			
>60	112	21.7	287	19.0			
Mean ± SD	$57.7 \pm 14$		$55.0 \pm 16$				
Residence on a farm at any time							
Yes	235	45.5	673	44.7			
No (reference)	279	54.0	828	55.0	1,00 (0.86-1,20)		
Missing	3	0.6	5	0.3			
Pesticide exposure (screening question)							
<10 h/yr (reference)	379	73.3	1142	75,8			
≥10 h/yr	138	26.7	364	24.2	1.22 (0.96-1.55)		
Smoking History							
Nonsmoker (reference)	160	30.9	526	34,9			
Ex-smoker	254	49.1	648	43.0	1.10 (0.86-1.41)		
Current smoker	91	17.6	298	19.8	0.98 (0.72-1.33)		
Missing data	12	2.3	34	2.3			
Current or ex-smoker	345	66.7	946	62.8	1,06 (0.86-1,20)		
Medical History <sup>®</sup>							
Measles (yes)	251	48.5	888	59.0	0.64 (0.51-0.79)		
Mumps (yes)	194	37.5	588	39.0	0.75 (0.60-0.93)		
Previous cancer (yes)	73	14.1	.87	5,8	2.43 (1.71-3.44)		
Skin-prick allergy test	34	6.6	196	13.0	0.52 (0.34-0.76)		
Allergy desensitization shots (yes)	18	3.5	114	7.6	0.49 (0.29-0.83)		
Family history of cancer any first- degree relative (yes)	219	42.4	497	33,0	1.31 (1.05-1.62)		

Comparisons of demographic, antecedent personal medical, general pesticide exposures and cigarette smoking history between cases of NHL and control Table 1

"OR stratified by age and by province of residence.

<sup>b</sup> Also tested and found to be unassociated; acne; asthma; celiac disease; chickenpox; diabetes; hay fever; mononucleosis; fieumatic fever; rheumatoid arthritis; ringworm; shingles; syphilis; tuberculosis; urinary tract infections; whooping cough; allergies; drug treatment for overactive thyroid; treatment for head lice, body lice, or scabies; medical implants; drug treatment for epilepsy; tonsillectomy; positive allergy prick skin test, patch skin test, or positive patch skin test for allergy.

posi's sarcoma were omitted on the basis of the etiological association with HIV infection. Any other known HIV-positive subjects had been previously excluded. Eighty-four % (436 of 517) of the NHL tumors were validated. Because of a change midstudy in some hospitals' policies regarding supplying pathological material without charge, we were unable to obtain the remaining samples.

Statistical Analyses. Data from the postal and telephone interviews were merged by using the identification number. Of the individuals selected randomly for a telephone interview, most had used one or no chemical pesticides. We reviewed these data and decided to include them in the statistical analyses because they might be informative with respect to low levels of exposure to pesticides and their inclusion maximized our sample size with respect to other known or suspected risk factors for NHL. We conducted descriptive analyses of each variable, which included, where applicable, frequencies, ranges, means ± SD, and median values for cases and controls separately.

To evaluate putative risk factors for NHL, conditional logistic regression was used to compute ORs and 95% CIs, stratifying by age groups and province of residence.6 ORs were calculated for categorical variables related to medical history that were selected based on previous studies (e.g., measles,

mumps, previous cancer, allergy desensitization treatment, skin prick allergy test); pesticide exposure (<10 and ≥10 h per year); and smoking history. Using conditional logistic regression, ORs were also calculated for (a) major chemical classes of herbicides, insecticides, fungicides, and fumigants; and (b) for individual active chemicals. The statistically significant (P < 0.05) medical variables were used to adjust the effect of exposure to pesticides classified by major chemical group and by individual active chemical. Given the study sample size and the case-control ratio, a priori power calculations indicated that we had sufficient statistical power to detect an OR of 2 when at least 1% of the controls was exposed to a specific pesticide or chemical class of pesticide. Conditional logistic analyses (26) were conducted that retained in the model, all covariates for which the P was  $\leq .05$ . The criterion for entry into models was a  $P \leq 0.20$  in bivariate age and province stratified analyses.

We created dose-response levels based on days/year of personally mixing or applying selected herbicides, insecticides, fungicides, and fumigants. We reported ORs stratified by age and province of residence. We created exposure categories for exposures to multiple different herbicides, insecticides, fungicides, and fumigants. For these analyses, the unexposed category was specific to the class of pesticide. We also created exposure categories for exposures to combinations of herbicides, insecticides, fungicides, and fumigants for which the reference group did not report exposure to any of those classes of pesticides.

<sup>6</sup> EGRET Intuitive Software for DOS Micros Statistics and Epidemiology Research Corporation, 1993.

list includes only those reported by 1%	or more of respo	nders.				
Major chemical classes	NHL /	. = 517	Controls	n = 1506	OR <sup>o</sup> (95% Cl)	OR <sub>adi</sub> <sup>6</sup> (95% CI
major chemical classes	n exposed	% exposed	n exposed	% exposed	OK. (42% CI)	OKadj 19576 C1
Phenoxyherbicides,' exposed	131	25.3	319	21.2	1.46 (1.09-1.82)	1.38 (1.06-1.81)
Individual phenoxyherbicides						
2,4-D	111	21,5	293	19.5	1.26 (0.97-1.64)	1.32 (1.01-1.73)
Mecoprop	53	10,2	81	5,4	2.23 (1.38-3.07)	2.33 (1.58-3.44)
MCPA	17	3.3	46	3.1	1.08 (0.59-1.94)	1.10 (0.60-2.00
Diclofopmethyl	9	1.7	25	1.7	0.96 (0.42-2.20)	0.95 (0.41-2.22
Phosphonic acid, <sup>d</sup> exposed Individual phosphonic herbicides	63	12.2	147	9,8	1.42 (0.95-1.90)	1.40 (0.94-1.89
Glyphosate (Round-up)	-51	9.9	133	8.8	1,26 (0.87-1.80)	1,20 (0.83-1.74
Thiocarbamates, <sup>e</sup> exposed Individual thiocarbamate herbicides	21	4.1	49	3.3	1.41 (0.62-2.20)	1.46 (0.82-2.58
Diallate (n exposed)	11	2.1	29	1.9	1.26 (0.59–2.67)	1.46 (0.68-3.14
Phenols: Bromoxynil,/ exposed	61	3.1	48	3.2	1.05 (0.41 1.69)	1.07 (0.58-1.99
Dicamba, <sup>se</sup> exposed Individual dicamba herbicides	73	14.1	131	8.7	1.92 (1.39-2.66)	1.88 (1.32-2.68
Dicamba (Banvel or Target)	26	5.0	50	3.3	1.59 (0.95-2,63)	1.68 (1.00-2.81
Dinitroaniline, <sup>h</sup> exposed Individual dinitroaniline herbicides	11	2.1	31	2.1	1.17 (0.56-2.41)	1.20 (0.61-2.35
Trifluralin	11	2,1	31	2,1	1.17 (0.56-2.41)	1.06 (0.50-2.22)

"ORs calculated with strata for the variables of age and province of residence.

"ORs adjusted for statistically significant medical variables (history of measles, mumps, cancer, allergy desensitization shots, and a positive family history of cancer in a first-degree relative), and with strata for the variables of age and province of residence.

<sup>6</sup> Phenoxyherbicides include the phenoxyacetic acids (e.g., 2,4-D and MCPA), the phenoxy-2-propionic acids (e.g., mecoprop); the phenoxybutanoic acids (e.g., 2,4-DB) and other phenoxyalkanoic acids (e.g., diclofopmethyl).

"Glyphosate is the only phosphonic acid herbicide reported by more than 1% of responders. Round-up, Touchdown, Victor, Wrangler, Laredo do not include dicamba, and Rustler is a mixture of dicamba and glyphosate.

" Thiocarbamate herbicides include diallate and triallate.

<sup>7</sup>Bromoxynil is the only phenol herbicide included.

\* Dicamba as a major chemical class includes Banvel, and Target, and a mixture of dicamba and glyphosate (Rustler), or mixtures of dicamba, 2,4-D, and mecoprop (Dynel DS, Killex).

\* Dinitroaniline herbicides include ethalfluralin and trifluralin.

Ethics. The protocol, letters of informed consent, questionnaires, and all other correspondence with potential subjects were approved by the relevant agencies in each province. All of the information that could be used to identify individuals remained within the province of origin under the control of the provincial principal investigators.

#### Results

Data from postal questionnaires based on responses from 517 NHL cases (67.1% of those contacted) and 1506 control subjects (48.0% of those contacted) were analyzed. Similar percentages of potential subjects resident in rural and urban areas responded. There were higher percentages of responders in the middle-age group than at either extreme among both cases and controls. Detailed information related to their pesticide exposure history was obtained by telephone interview from 119 NHL cases and 301 control subjects who indicated pesticide exposure of 10 h per year or more. A 15% random sample of cases and controls who indicated pesticide exposure of less than 10 h/year was also interviewed by telephone, resulting in detailed pesticide exposure information on 60 cases of NHL and on 155 controls. The total telephone interviewed sample consisted of 179 cases of NHL and 456 controls.

A summary of selected demographic, antecedent personal and familial medical history, general pesticide exposure as measured by the screening questions, and cigarette smoking history comparisons of NHL cases and population-based controls is shown in Table 1. Because all of the controls (agematched for STS, MM, HD, and NHL) were used in the analysis, cases were older than controls. Cases and controls were similar in their smoking patterns. Cases were less likely to have a history of measles or mumps and more likely to have a personal history of a previous primary cancer. Cases were more likely than controls to have a positive family history of cancer, whereas more controls had undergone allergy desensitization injections. A slightly higher proportion of cases than controls indicated cumulative exposure to pesticides of  $\geq 10$  h per year.

Table 2 summarizes reported exposure to herbicides classified by major chemical classes (phenoxy, phosphonic acid, thiocarbamates, phenols, dicamba, and dinitroaniline) and by individual compounds for which at least 1% of responders reported exposure. ORs are also shown after adjustment for the statistically significant (P < 0.05) variables reviewed in Table 1, which included a history of measles, mumps, cancer, and allergy desensitization shots and a positive history of cancer in a first-degree relative. Cases experienced a significantly higher frequency of exposure to phenoxyherbicides, to dicamba or a mixture including dicamba, to 2,4-D, and to mecoprop.

Table 3 summarizes the insecticide exposure data. Exposure to two major chemical classes, carbamates and organophosphates, was statistically significantly associated with NHL, whereas exposure to organochlorines as a group was not.

Martin Contact Trans	NHL /	n = 517	Controls	n = 1506	000 0000 00	on hinter of
Major chemical classes	n exposed	% exposed	n exposed	% exposed	OR" (95% CI)	OR <sub>adj</sub> <sup>b</sup> (95% CI
Carbamates, <sup>c</sup> exposed	37	7.2	60	4.0	1.95 (1.25-3.05)	1.92 (1.22-3.04)
Individual carbamate insecticides						
Carbaryl	25	4.8	34	2.3	2.05 (1.18-3.55)	2.11 (1.21-3.69)
Carbofuran	9	1.7	18	1.2	1.58 (0.68-3.67)	1.64 (0.70-3.85)
Methomyl	6	1.2	13	0.9	1.86 (0.67-5,17)	1.65 (0.54-5.03)
Organochlorine, (1) <sup>d</sup> exposed	50	9.7	134	8.9	1.16 (0.81-1.66)	1.27 (0.87-1.84)
Individual organochlorine (1) insecticides						
Chlordane	36	7.0	105	7.0	1.06 (0.71-1.59)	1.11 (0.74-1.69)
Lindane	15	2.9	23	1.5	2.05 (1.01-4.16)	2.06 (1.01-4.22)
Aldrin	10	1.9	6	0.4	3.81 (1.34-10.79)	4.19 (1.48-11.96
Organochlorine (2) diphenylchlorides" exposed	86	16.6	233	15.5	1.24 (0.94-1.65)	1.21 (0.90-1.62)
Individual organochlorine (2) diphenylchlorides						
Methoxychlor	65	12.6	201	13,3	1.08 (0.79-1.47)	1.02 (0.74-1.41)
DDT	32	6.2	59	3.9	1.63 (1.03-2.57)	1.73 (1.08-2.76)
Organophosphorus,/ exposed	90	17.4	167	11.1	1.69 (1.26-2.27)	1.73 (1.27-2.36)
Individual organophosphorus insecticides						
Malathion	72	13.9	127	-8,4	1.77 (1.28-2.46)	1.83 (1.31-2.55)
Dimethoate	22	4.3	50	3.3	1.20 (0.71-2.03)	1.20 (0.70-2.06)
Diazinon	18	3.5	28	1.9	1.72 (0.92-3.19)	1.69 (0.88-3.24)

"ORs calculated with strata for the variables of age and province of residence.

\* ORs adjusted for statistically significant medical variables (history of measles, numps, cancer, allergy desensitization shots and a positive family history of cancer in a first-degree relative), and with strata for the variables of age and province of residence. <sup>6</sup> Carbamate insecticides include carbaryl, carbofuran, and methomyl.

"Organochlorine insecticides class one includes aldrin; chlordane; dieldrin; endrin; heptachlor; lindane; and a mixture of lindane, carbathiin, and thiram (Vitavex). " Organochlorine (2) diphenylchloride insecticides include DDT and methoxychlor.

<sup>d</sup> Organophosphorus insecticides include malathion, chlorpyrifos, diazinon, dimethoate, parathion, methidathion, and trichlorfon.

Major chemical classes	NHL /	r = 517	Controls	n = 1506	OR <sup>a</sup> (95% CI)	00 4 000 00
Major chemical classes	n exposed	% exposed	n exposed	% exposed	OIC. (42% CT)	OR <sub>adj</sub> <sup>6</sup> (95% CI)
Amide," exposed	30	5.8	58	3.9	1.69 (1.05-2.73)	1.70 (1.04-2.78)
Individual amide fungicides						
Captan	20	3.9	24	1.6	2.48 (1.33-4.63)	2.51 (1.32-4.76)
Vitavax	10	1.9	39	2.6	0.88 (0.42-1.85)	0.88 (0.41-1.87)
Aldehyde," exposed	7	1.4	25	1.7	0.85 (0.35-2.07)	0.92 (0.37-2.29)
Individual aldehyde fungicides						
Formaldehyde	7	1.4	255	1.7	0.85 (0.35-2.07)	0.92 (0.37-2.29)
Mercury Containing," exposed	18	3.5	48	3.2	1.09 (0.61-1.95)	1.28 (0.70-2.27)
Mercury-containing fungicides					and the second second	
Mercury dust (n exposed)	15	2.9	39	2,6	1.08 (0.57-2.04)	1.23 (0.64-2.35)
Mercury liquid (n exposed)	15 8	1.5	22	1.5	1.15 (0.49-2.69)	1.40 (0.74-3.22)
Sulphur Compounds	17	3.3	21	1.4	2.26 (1.16-4.40)	2.80 (1.41-5.57)

"ORs calculated with strata for the variables of age and province of residence.

<sup>b</sup> ORs adjusted for statistically significant medical variables (history of measles, mumps, cancer, allergy desensitization shots, and a positive family history of cancer in a first-degree relative), and with strata for the variables of age and province of residence.

Amide fungicides include captan and a mixture of carbathiin, thiram, and lindane (Vitavax).

"Aldehyde fungicides include formaldehyde and a mixture of formaldehyde and iprodione (Rovral Flo).

" Mercury-containing fungicides include mercury dusts (Ceresan, Reytosan, and Agrox) and mercury liquids (Panogen, Leytosol, and PMAS).

Among individual carbamate compounds, exposure to carbaryl was statistically significantly associated with NHL. Among organochlorines, exposure to lindane, to aldrin, and to DDT was significantly associated with NHL. Malathion was the only individual organophosphate exposure statistically significantly associated with NHL.

Exposure to fungicides is summarized in Table 4. The fungicides with an amide group (ORadj, 1.70; 95% CI, 1.04-2.78) were associated with NHL, whereas aldehydes and those containing mercury were not. Among individual amidecontaining compounds, exposure to captan (ORadi, 2.51; 95% CI, 1.32-4.76) was associated with NHL.

Malathion used as a fumigant was not associated with NHL (Table 5). There were fewer users of malathion as a fumigant compared with its use on crops. Carbon tetrachloride fumigant exposure (OR<sub>adj</sub>, 2.42; 95% CI, 1.19-5.14) was associated with NHL.

Table 6 shows the results of a conditional logistic regres-

	Tabl	i Frequency of e	xposure to fumigant	s; individual compound	inds	
Individual compounds+	NHL /	n = 517	Controls	n = 1506	OR# (95% CT)	00 . 1055 7th
individual compounds+	n exposed	% exposed	n exposed	% exposed	CVR - (43% C1)	QR <sub>sol</sub> <sup>*</sup> (95% CI)
Malathion	12	2.3	23	1.5	1,49 (0,72-3,11)	[.54 (0.74-3.22]
Carbon tetrachlorided	13	2.5	18	1.2	2.13 (1.02-4.47)	2.42 (1.19-5.14)

"ORs calculated with strata for the variables age and province of residence.

<sup>6</sup> ORs adjusted for statistically significant medical variables (history of measles, mumps, cancer, allergy desensitization shots, and a positive family history of cancer in a first-degree relative) and with strata for the variables age and province of residence.

<sup>o</sup> Malathion is an organophosphorus insecticide which has been used indoors as a fumigant.

"Carbon tetrachloride was used as a grain fumigant.

Table 6 Most parsimonious model: conditional logistic regression analyses that contained major chemical classes of pesticides and important covariates (P < 0.05)

Phenoxyherbicides as a group, carbamate, and organophosphate insecticides, amide group containing fungicides, and carbou tetrachloride users/nonusers were included in the initial multivariate model and found not to contribute significantly to the risk of NHL.

Variable	Parameter Estimaté = SE	OR (95% C1)
Measles (yes)	$-0.47 \pm 0.11$	0.62 (0.50-0.78)
Previous cancer (yes)	$0.79 \pm 0.18$	2.20 (1.54-3.15)
First-degree relative with canver (yes)	$0.32 \pm 0.11$	1.37 (1.10-1.71)
Allergy desensitization shots (yes)	$-0.65 \pm 0.27$	0.52 (0.31-0.89)
Dicamba mixtures (user)	$0.67 \pm 0.17$	1.96 (1.40-2.75)

Table 7 Most parsimonious model: conditional logistic regression analyses that contained individual chemical pesticides and important covariates (P < 0.05)</p>

Among individual pesticides, carbaryl, lindane, DDT, and malathion insecticides, and captan fungicide user/nonuser were included in the initial multivariate model and found not to contribute significantly to the risk of NHL.

$\begin{array}{l} Parameter\\ estimate ~\pm~ SB \end{array}$	OR (95% CI)
$-0.48 \pm 0.11$	0.50 (0.45-0.83)
$0.80 \pm 0.18$	2.23 (1.56-3.19)
$0.32 \pm 0.11$	1.38 (1.11-1.72)
$-0.68 \pm 0.27$	0.51 (0.30-0.87)
$0.80 \pm 0.20$	2.22 (1.49-3.29)
$1.23 \pm 0.54$	3.42 (1.18-9.95)
	$\begin{array}{l} \text{estimate} \pm \text{SB} \\ \hline -0.48 \pm 0.11 \\ 0.80 \pm 0.18 \\ 0.32 \pm 0.11 \\ -0.68 \pm 0.27 \\ 0.80 \pm 0.20 \end{array}$

sion model that included major chemical classes of pesticides and all other covariates for which P < 0.05. The variables that remained statistically significantly associated with increased risk of NHL were a previous personal history of another malignancy, a history of cancer among first-degree relatives, and exposure to dicamba and mixtures containing dicamba. ORs for a personal history of measles or of allergy desensitization injections were significantly lower than those without this history. Table 7 summarizes a similar model that included individual pesticides and all of the other covariates for which P < 0.05 and in which mecoprop and aldrin exposure as well as the same covariates as in Table 6 were associated with NHL.

Table 8 shows the frequency of exposure to selected individual herbicides, insecticides, fungicides, and fumigants, stratified by the average number of days per year of exposure. In general, the results of these dose-response analyses are consistent with the exposed/nonexposed findings. Those compounds for which we found statistically significant case-control differences also have elevated ORs based on strata of the variable "days per year of exposure" (mecoprop, dicamba, malathion, DDT, captan, carbon tetrachloride, and sulfur). The exceptions were 2,4-D, for which there was no dose-response relationship, and glyphosate, which was not significant for exposure but for which we demonstrated a dose-response relationship.

Table 9 compares the frequencies of multiple herbicide, insecticide, fungicide, and furnigant use among cases and controls. Cases are significantly more likely to report exposure to between two and four herbicides or insecticides but not to five and more of either. An elevated OR was found for exposure to two or more fungicides. Table 9 also shows a dose-response relationship in comparisons of subjects who reported no pesticide exposure and those who reported using five or more pesticides.

#### Discussion

The hypothesis that farming (1-8), agricultural practices (9), and pesticide exposure (10-13, 22-25) are associated with NHL has been tested in a number of occupational studies. Not all of the studies confirm an association (27-29). Pesticides have diverse chemistry and biological modes of action. In addition to the active ingredients, there are emulsifiers, carriers, dispersants, and a variety of agents used to formulate liquids, granular and mists. The major chemical classes of a priori interest based on epidemiological studies (10-13, 22-25) were phenoxyherbicides, organophosphorus, organochlorines, aldehydes, and carbon tetrachloride. Occupational exposure to 2,4-D, 2,4,5-T, carbaryl, chlordane, DDT, diazinon, dichlorvos, lindane, malathion, nicotine, and toxaphene has been reported to be associated with NHL. In addition, our interest focused on pesticides classified as possibly or probably carcinogenic to humans based on evaluations by the IARC expert panels (Refs. 22-25; phenoxyherbicides including 2,4-D, MCPA, and 2,4,5-T as a group, atrazine, chlordane, DDT, dichlorvos, heptachlor, and pentachlorophenol). Our bivariate results for exposure to groups of phenoxyherbicides or dicamba-containing herbicides. for carbamates and organophosphorus insecticides, and for amide fungicides and for carbon tetrachloride were not attenuated when simultaneously adjusted for the important medical covariates (history of measles, mumps, cancer, allergy desensitization shots, and a positive history of cancer in a first-degree relative).

Among individual compounds, our results that related to exposure to 2,4-D, mecoprop, dicamba, malathion, DDT, carbaryl, lindane, aldrin, captan, and sulfur compounds were not attenuated after simultaneous adjustment for the same medical covariates. Clearly, we had few exposed men whose exposure was limited to one pesticide or to one class of pesticides. Our results show elevated risk for exposure to multiple herbicides, insecticides, and fangicides. Models that included the time variable "days per year" and stratification for age and province of residence were also assessed for the individual herbicide compounds bromoxynil, 2,4-DB, diallate, MCPA, miallate, and treflan. No significant associations were found. NHL Controls Individual compounds Davs/yr OR" (95% CI) 1% n 1% n Herbicides 406 24D 78 5 1213 80.5 Unexposed >0 and <2 55 10.6 160 10.6 1.17 (0.83-1.64) >2 and \$5 36 7,0 82 5.4 1.39 (0.91-2.13) 1.38 (0.60-3.15) >5 and ≤7 9 1.7 20 1.3 >7 11 2.1 31 21 1,22 (0.60-2.49) 1425 94.6 Mecoprop Unexposed 464 89.8 >0 and  $\leq 2$ 31 6.0 48 3.2 2.27 (1.40-3.68)  $\geq 2$ 22 33 2.2 2.06 (1.17-3.61) 43 Phosphonic acid: glyphosate Unexposed 466 90.1 1373 91.2 >0 and ≤? 28 5.4 97 6.4 1.00 (0.63-1.57) 2.4 23 36 2.12 (1.20-3.73) >7 4.5 Dicamba 491 95.0 1456 96.7 Unexposed 21 26 3.3 1,58 (0,96-2,62) 5.0 50 Insecticides Malathion Unexposed 445 87.0 1379 91.6 1.00 50 >0 and ≤2 97 88 5.8 1.82 (1.25-2.68) 22 4.3 39 22 2.6 1.75 (1.02-3.03) DDT 93.8 96.1 Unexposed 485 1447 1.00 >0 and <2 18 3.5 32 2.11.75 (0.96-3.21) >2 14 2.7 27 1.8 1.50 (0.77-2.91) Fungicides 497 1482 Captan Unexposed 96.1 98.4 1.00 >0 and ≤2 11 2.1 12 0.8 2.69 (1.17-6.19) 12 0.8 2.80 (1.13-6.90) >2 9 1.7 Sulphur Unexposed 500 96.7 1485 98.6 1.00 Exposed ≥1 17 3.3 21 2.26 (1.16-4.40) 1.4 Fumigant Carbon tetrachloride Unexposed 504 97.5 1488 2.80 1.00 >0 and ≤2 13 2.5 18 1.2 2.13 (1.02-4.47)

Frequency of exposure to selected herbicides, insecticides, fungicides, and furnigants stratified by the number of days per year of exposure Table 8

"ORs calculated with strata for the variables age and province of residence.

The strength of our results is enhanced by their internal consistency as we applied the strategy of assessing risk by different analytic approaches progressing from exposure to: (a) major chemical classes of herbicides, insecticides, fungicides, and fumigants; (b) individual compounds within those major chemical classes; and (c) individual compounds stratified by days per year of exposure. We constructed models that included potential confounders (e.g., positive history of cancer in a first-degree relative). Generally, the same individual compounds or class of compounds was associated with case status. The risk estimates based on exposure to major chemical classes or to individual compounds tended to be precise, as indicated by the 95% CIs.

Our results confirm previously reported associations of NHL and a personal history of cancer (30, 31), of NHL and a history of cancer among first-degree relatives (32, 33), and of NHL and exposure to selected pesticides (1, 3, 5, 9-13). We were unable to find a previous report suggesting a protective effect of allergy desensitization shots. Koepsell et al. reported little association of the number of allergy desensitization shots and MM (34). The relationship between allergy and cancer is complex with well-designed studies reporting opposite results (35-38). Cigarette smoking was not a risk factor overall, confirming one study (39) and contradicting others (40, 41), although certain subtypes (39, 40) of NHL may be associated with cigarette smoking.

The limitations of this study relate to those inherent in the case-control design, specifically the potential for recall bias and for misclassification of pesticide exposure. Hoar et al. and Zahm et al. (11, 13), as well as others (27-29, 42-45), have dealt extensively with these issues among farmers. We have included individuals in many different occupations as well as home and garden users. These are groups for whom we did not find extensive validation studies. Their inclusion may have biased our dose-response findings toward the null, although the yes/no responses to individual pesticides would be less affected. We reduced the number of surrogate responders by excluding deceased persons from our definition of eligible subjects. This strategy was useful in decreasing the potential for misclassification of exposure.

A second limitation is the less-than-optimal response rates. We continued to recruit subjects in each province until the target numbers were achieved. We compared respondents to nonrespondents using postal codes as an indicator of rural residence, and we did not find a rural bias among respondents.

We reported results for a number of chemical agents and exposures, not all of which were specified in the hypothesis. Therefore, the statistical analyses related to these unspecified agents should be considered exploratory. As a consequence of conducting multiple comparisons, a small number of statistically significant results may be attributable to chance.

The two-tiered study design permitted us to obtain detailed information related to factors other than pesticides that are known or suspected of being etiologically associated with NHL. The mailing of a list of pesticides with both trade and generic chemical names followed by a telephone interview

		01	<b>C</b> 14	1.1.1	
	N	HL.	Con	trols	ORº (95% CI)
	n	™a	<i>ti</i>	1%	210 6 614 24
Multiple herbicide use					
Unexposed <sup>h</sup>	374	72.3	1148	76.2	1.00
Exposed 1	45	8.7	146	9.7	1.02 (0.70-1.47)
Exposed 2-4	73	14.1	151	10.0	1.75 (1,27-2.42)
Exposed ≥5	25	4.8	61	4.1	1.41 (0.84-2.35)
Multiple insecticide use					
Unexposed	370	71,6	1154	76.6	1.00
Exposed 1	-4-4	8.5	127	8.4	1.24 (0.85-1.80)
Exposed 2-4	86	16.6	189	12.6	1.58 (1.17-2.13)
Exposed ≥5	17	3.3	36	2,4	1.46 (0.79-2.69)
Multiple fungicide use					
Unexposed	457	88.4	1361	90.4	00.1
Exposed 1	32	6.2	90	6.0	1.08 (0.70-1.67)
Exposed ≥2	28	5.4	55	3.7	1.61 (.99-2.63)
Multiple fumigant use					
Unexposed	487	94.2	1440	95.6	1,00
Exposed ≥1	30	5,8	66	4.4	1.45 (0.91-2.63)
Multiple pesticide use <sup>e</sup>					
Unexposed	357	69.1	1095	72.7	1.00
Exposed 1-4	77	14.9	230	15.3	1.09 (0.81-1.46)
Exposed ≥5	83	16.1	181	12.0	1.57 (1.16-2.14)

"ORs calculated with strata for the variables age and province of residence.

<sup>b</sup> With the exception of the variable multiple pesticide use, the "unexposed" referent category is specific to the class of pesticides.

" The unexposed referent category contains those who did not report exposure to herbicides, insecticides, fungicides, or furnigants.

allowed the collection of detailed information concerning pesticide exposure. The statistical power of our study was enhanced by the large number of cases and controls. In instances of rare exposures (<1% exposed), we had limited statistical power to detect associations. We restricted our analyses of individual pesticide compounds to those for which at least 1% of respondents indicated exposure.

The study was not restricted to pesticide exposure experienced by a specific occupational group. Occupational exposure was quite diverse; single versus multiple pesticides; indoor versus outdoor applications. For example, men who work in animal confinement buildings, grain elevators, and pesticide manufacturing have different exposure patterns in comparison with grain farmers and commercial applicators. Because this study encompassed a large geographical area of Canada, there was substantial diversity among agricultural enterprises and in the patterns and types of pesticide exposure.

Delineating the putative relationship between exposure to pesticides and NHL is complicated; (a) by the subject's exposure to a variety of different pesticides many of which are not mutagenic, teratogenic, or carcinogenic when tested as a single compound; (b) by the complexity of formulations of pesticides, the details of which are privileged proprietary information; (c) by the diversity of routes of possible exposure, which include ingestion, dermal, inhalation, and ocular; (d) by unexpected interactions among seemingly unrelated exposures, such as the increased permeability of rubber gloves to 2,4-D when exposed simultaneously to the insect repellent DEET and sunlight (46); and (e) by the role of differential genetic susceptibility.

Garry et al. (47) describe a potential mechanism to explain the relationship between exposure to specific pesticides and an increased risk of developing NHL. They have demonstrated specific chromosomal alterations in the peripheral lymphocytes of pesticide applicators exposed to a variety of pesticide classes. A higher frequency of chromosomal breaks involving band 18q21 was found in men who applied only herbicides compared with nonoccupationally exposed controls. Higher frequencies of rearrangements and breaks involving band 14q32 were found among men who applied herbicides, insecticides, and furnigants compared with controls. Reciprocal translocations between chromosomes 14q32 and 18q21 are frequently found in NHL patients.

Our results support previous findings of an association between NHL and specific pesticide exposures. Our strategy of assessing risk by several different approaches, beginning with general categories (*e.g.*, herbicides), proceeding through cumulative pesticide exposure to specific chemical classes, and proceeding further to specific chemicals, proved effective in delineating complex relationships. In our final models, NHL was associated with a personal history of cancer; a history of cancer in first-degree relatives; and exposure to dicamba-containing herbicides, to mecoprop, and to aldrin. A personal history of measles and of allergy desensitization treatments lowered risk.

#### Acknowledgments

We are indebted to the members of the Advisory Committee for this project for the sharing of their experiences (Drs. G. B. Hill, A. Blair, L. Burmeister, H. Morrison, R. Gallagher, and D. White); to the provincial coordinators and data managers for their meticulous attention to detail (T. Switzer, M. Gantefor, J. Welyklolowa, J. Ediger, I. Fan, M. Ferron, E. Houle, S. de Freitas, K. Baerg, L. Lockinger, E. Hagel, P. Wang, and G. Dequiang), and to Dr, G. Theriault for supervising the collection of data in Quebec. We appreciate the care and dedication of S. de Freitas in preparation of the manuscript. The study participants gave freely of their time and shared personal details with us, and we sincerely thank each of them.

#### References

 Cantor, K. P., Blair, A., Everett, G., Gibson, R., Burmeister, L. F., Brown, L. M., Schuman, L., and Dick, F. R. Pesticides and other agricultural risk factors for non-Hodgkin's lymphoma among men in Iowa, and Minnesota. Cancer Res., 52: 2447–2455, 1992.

 Safilas, A. F., Blair, A., Cantor, K. P., Hanrahan, L., and Anderson, H. A. Cancer and other causes of death among Wisconsin farmers. Am. J. Ind. Med., 11: 119–129, 1987.  Pearce, N. E., Smith, A. H., and Fisher, D. O. Malignant lymphoma and multiple myeloma linked with agricultural occupation in a New Zealand cancer registration-based study. Am. J. Epidemiol., 121: 225–237, 1985.

 Burmeister, L. F., Everett, G. D., Van Lier, S. P., and Isacson, P. Selected cancer mortality and farm practices in Iowa. Am. J. Epidemiol., 118: 72–77, 1983.

 Cantor, K. P. Farming and mortality from non-Hodgkin's lymphoma: a casecontrol study. Int. J. Cancer, 29: 239–247, 1982.

 Delzell, E., and Grufferman, S. Mortality among white and non-white farmers in North Carolina 1976–78. Am. J. Epidemiol., 121: 391–402, 1985.

 Buesching, D. P., and Wallstadt, L. Cancer mortality among farmers. J. Natl. Cancer Inst. (Bethesda), 72: 503–504, 1984.

 Schumacher, M. C. Farming occupations and mortality from non-Hodgkin's lymphoma in Utah: a case-control study. J. Occup. Med., 27: 580-584, 1985.

 Wigle, D. T., Semenciw, R. M., Wilkins, K., Riedel, D., Ritter, L., Morrison, H., and Mao, Y. Mortality study of Canadian farm operators: non-Hodgkin's lymphoma mortality and agricultural practices in Saskatehewan. J. Natl. Cancer Inst. (Betheada), 82: 575–580, 1990.

 Hardell, L., Eriksson, M., Lenner, P., and Lundgren, E. Malignant lymphoma and exposure to chemicals especially organic solvents, chlorophenols and phenoxy acids: a case-control study. Br. J. Cancer, 43: 169–176, 1981.

 Hoar, S. K., Blair, A., Holmes, F., Boysen, C., Robel, R. J., Hoover, R., and Fraumeni, J. F. Agricultural herbicide use and risk of lymphoma and soft tissue sarcoma, J. Am. Med. Assn., 256: 1141–1147, 1986.

 Woods, J. S., Polissar, L., Severson, R. K., Heuser, L. S., and Kulander, E. G. Soft tissue sarcoma and non-Hodgkin's lymphoma in relation to phenoxyherbicide and chlorinated phenol exposure. J. Natl. Cancer Inst., 78: 899-910, 1987.

 Zahm, S. H., Weisenburger, D. D., Babbit, P. A., Saal, R. C., Vauglut, J. B., Cantor, K. P., and Blair, A. A case control study of non-Hodgkin's lymphoma and agricultural factors in Eastern Nebraska. Epidemiology, 1: 349–356, 1990.

 Alavanja, M. C. R., Blair, A., Merkle, S., Teske, J., Eaton, B., and Reed, B. Mortality among forest and soil conservationists. Arch. Environ. Health, 44: 94–101, 1989.

 Gallagher, R. P., Threlfall, W. J., Band, P. R., and Spinelli, J. J. Cancer mortality experience of woodworkers, loggers, fishermen, farmers and miners in British Columbia. Natl. Cancer Inst. Monogr., 69: 163–167, 1985.

 Kross, B. C., Burmeister, L. P., Ogilvie, L. K., Fuories, L. J., and Fu, C. M. Proportionate mortality study of golf course superintendents. Am. J. Ind. Med., 29: 501–506, 1996.

Scherr, P. A., Hatebison, G. B., and Neiman, R. S. Non-Hodgkin's lymphoma and occupational exposure. Cancer Res., 52 (Suppl.): 55038–55098, 1992.
 Devesa, S. S., and Fears, T. Non-Hodgkin's lymphoma time trends: United

States and International data. Cancer Res., 52 (Suppl.): 5432#-5440s, 1992.
19. Banks, P. M. Changes in diagnosis of non-Hodgkin's lymphoma over time.

 Cancer Res., 52 (Suppl.); 5453s-5455s, 1992.
 Holford, T. R., Zheng, T., Magne, S. T., and McKay, L. A. Time trends of non-Hodgkin's lymphoma: are they real? what do they mean? Cancer Res., 52

(Suppl.): 5443a-5446a, 1992.
21. Dosman, J. A., McDufffe, H. H., Pahwa, P., Fincham, S., McLaughlin, J. R., Robson, D., and Theriault, G. Pesticides, Soft Tisaue Sarcoma, Lymphoma, and Multiple Myeloma. A Case Control Study in Three Regions of Canada. Report to Health and Welfare Canada on Project 6008-1223. Saskatoon, Canada: University of Saskatchewan, 1990.

 IARC Working Group. An evaluation of chemicals and industrial processes associated with cancer in humans based on human and animal data. Cancer Res., 40: 1–12, 1980.

 IARC, Some halogenated hydrocarbons and pesticide exposures. In: Monographs on the Evaluation of the Curcinogenic Risk of Chemicals to Humans, Vol. 41, Lyon, France: IARC, 1986.

 IARC, Overall Evaluation of Carcinogenicity: An Updating of JARC Monographs, Volumes 1–42, Suppl. 7. Lyon, France: IARC, 1987.

 IARC. Occupational exposures in insecticide application and some pesticides. In: Monographs on the Evaluation of Carcinogenic Risks to Humans, Vol. 53. Lyon, France: IARC, 1991.

 Breslow, N. E., and Day, N. E. The analysis of case-control studies. In: Statistical Methods in Cancer Research, Vol. 1, IARC Sci. Publ. 32, Lyon, France: IARC, 1980.  Bond, G. C., Bodner, K. M., and Cook, R. R. Phenoxy herbicides and cancer: insufficient epidemiologic evidence for a causal relationship. Fundam. Appl. Toxicol., 72: 172–188, 1989.

 Wiklund, K., Dich, J., and Holm, L-E. Risk of malignant lymphoma in Swedish posticide appliers. Br. J. Cancer, 56: 505-508, 1987.

29. Wiklund, K., and Holm, L-E. Trends in cancer risks among Swedish agricultural workers. J. Natl. Cancer Inst. (Bethesda), 77: 657-664, 1986.

 Cerhan, J. R., Wallace, R. B., Folsom, A. R., Potter, J. D., Sellers, T. A., Zheng, W., and Lutz, C. T. Medical history risk factors for non-Hodgkin's lymphoma in older women. J. Natl. Cancer Inst. (Bethesda), 89: 314–318, 1997.

 Berstein, R., and Ross, R. K. Prior medication use and health history as risk factors for non-Hodgkin's lymphoma: preliminary results from a case-control study in Los Angeles County. Cancer Res., 52 (Suppl.): 5510s–5515s, 1992.

 Linet, M. S., and Pottern, L. M. Familial aggregation of hematopoietic malignancies and risk of non-Hodgkin's lymphoma. Cancer Res., 52 (Suppl.): 54658–54738, 1992.

 Goldgar, D. E., Easton, D. F., Cannon-Allright, L. A., and Skolnick, M. H. Systematic population-based assessment of cancer risk in first degree relatives of cancer probands. J Natl Cancer Inst. (Bethesda), 86: 1600–1608, 1994.

 Koepsell, T. D., Daling, J. R., Weiss, N. S., Taylor, S. W., Olshan, A. F., Swanson, G. M., and Child, M. Antigenic stimulation and the occurrence of multiple mycloma. Am. J. Epidemiol., *126*: 1051–1062, 1987.

 Vena, J. E., Bona, J. R., Byers, T. E., Middleton, E., Swanson, M. K., and Graham, S. Allergy-related diseases and cancer: an inverse association. Am. J. Epidemiol., 122: 66–74, 1985.

 Mills, P. K., Beeson, W. L., Praser, G. E., and Phillips, R. L. Allergy and concer: organ site-specific results from the Adventist health study. Am. J. Epidemiol., 136: 287–295, 1992.

 Severson, R. K., Davis S., Thomas, D. B., Stevens, R. G., Heuser, L., and Sever, L. E. Acute myelocytic leukemia and prior allergies. J Clin. Epidemiol., 42: 995–1001, 1989.

 McDuffie, H. H., Cockerofi, D. W., Talebi, Z., Klaassen, D. J., and Dosman, J. A. Lower provalence of positive alopic skin tests in lung cancer patients. Chest, 93: 241–246, 1988.

 Herrinton, L. J., and Friedman, G. D. Cigarette smoking and risk of non-Hodgkin's lymphoma subtypes. Cancer Epidemiol. Biomark, Prev., 7: 25–28, 1998.

 Brown, L. M., Everett, G. D., Gibson, R., Burmeister, L. F., Schuman, L. M., and Blair, A. Smoking and risk of non-Hodgkin's lymphoma, and multiple myeloma. Cancer Causes Control, 3: 49–55, 1992.

 Linet, M. S., McLaughlin, J. K., Hsing, A. W., Wacholder, S., CoChien, H. T., Schuman, L. M., Bjelke, E., and Blot, W. J. Is cigarette smoking a cisk factor for non-Hodgkin's Jymphoma? results from the Lutheran Brotherhood Cohort Study, Leak. Res., 16: 621–624, 1992.

42. Blair, A., and Zahm, S. H. Epidemiologic studies of cancer among agricultural populations. In: H. H. McDuffie, J. A. Dosman, K. M. Semchuk, S. Olenchock, and A. Senthilselvan (eds.), Agricultural Health and Safety: Workplace, Environment, Sustainability, pp. 111–117. Boea Raton, FL: CRC Lewis Publishers, 1994.

 Brown, L. M., Dosemeci, M., Blair, A., and Burmeister, L. Comparability of data obtained from farmers and surrogate respondents on use of agricultural pesticides. Am. J. Epidemiol., 134: 348-355, 1991.

 Bluir, A., and Zahm, S. H. Herbicides and cancer: a review and discussion of methodologic issues. Recent Results Cancer Res., 120: 132–145, 1990.

 Blair, and A., Zahm, S. H. Methodologic issues in exposure assessment for case-control studies of cancer and herbicides. Am. J. Ind. Med., 18: 285–293, 1990.

46. Moody, R. P., and Nadeau, B. Effect of the mosquito repellent DEET and long-wave ultraviolet radiation on permeation of the herbicide 2,4-D and the insecticide DDT in natural rubber gloves. Am. Ind. Hyg. Assn. J., 53: 436-441, 1992.

 Garry, V. F., Tarone, R. E., Long, L., Griffith, J., Kelly, J. T., and Burroughs, B. Pesticide appliers with mixed pesticide exposure: G-banded analysis and possible relationship to non-Hodgkin's lymphoma. Cancer Epidemiol. Biomark. Prev., 5: 11-16, 1996.

#### AACR American Association for Cancer Research

### Cancer Epidemiology, Biomarkers & Prevention

#### Non-Hodgkin's Lymphoma and Specific Pesticide Exposures in Men: Cross-Canada Study of Pesticides and Health

Helen H. McDuffie, Punam Pahwa, John R. McLaughlin, et al.

Cancer Epidemiol Biomarkers Prev 2001;10:1155-1163.

Updated version Access the most recent version of this article at: http://cebp.aacrjournals.org/content/10/11/1155

Cited articles	This article cites 36 articles, 10 of which you can access for free at: http://cebp.aacrjournals.org/content/10/11/1155.full#ref-list-1
Citing articles	This article has been cited by 15 HighWire-hosted articles. Access the articles at: http://cebp.aacrjournals.org/content/10/11/1155.full#related-urls

E-mail alerts	Sign up to receive free email-alerts related to this article or journal.
Reprints and Subscriptions	To order reprints of this article or to subscribe to the journal, contact the AACR Publications Department at pubs@aacr.org.
Permissions	To request permission to re-use all or part of this article, contact the AACR Publications Department at permissions@aacr.org.



Leukemia & Lymphoma

Taylor & Francis

ISSN: 1042-8194 (Print) 1029-2403 (Online) Journal homepage: http://www.tandfonline.com/loi/ilal20

#### Exposure to Pesticides as Risk Factor for Non-Hodgkin's Lymphoma and Hairy Cell Leukemia: Pooled Analysis of Two Swedish Case-control Studies

Lennart Hardell, Mikael Eriksson & Marie Nordström

To cite this article: Lennart Hardell, Mikael Eriksson & Marie Nordström (2002) Exposure to Pesticides as Risk Factor for Non-Hodgkin's Lymphoma and Hairy Cell Leukemia: Pooled Analysis of Two Swedish Case-control Studies, Leukemia & Lymphoma, 43:5, 1043-1049, DOI: 10.1080/10428190290021560

To link to this article: http://dx.doi.org/10.1080/10428190290021560



Published online: 23 May 2011.

Submit your article to this journal 🗹

Article views: 112



View related articles

Citing articles: 8 View citing articles 🖻



Full Terms & Conditions of access and use can be found at http://www.tandfonline.com/action/journalInformation?journalCode=ilal20 Leukemia and Lymphaina, 2002 Vol., 43 (5), pp. 1043-1049

Taylor & Francis healthsciences

# Exposure to Pesticides as Risk Factor for Non-Hodgkin's Lymphoma and Hairy Cell Leukemia: Pooled Analysis of Two Swedish Case-control Studies

LENNART HARDELL<sup>a,b,\*</sup>, MIKAEL ERIKSSON<sup>c</sup> and MARIE NORDSTRÖM\*

\*Department of Oncology, Örebro University Hospital, 5-701 85 Örebro, Sweden: \*Department of Natural Sciences, Örebro University, 5-701 82 Örebro, Sweden: \*Department of Oncology, University Hospital, 5-221 85 Lund, Sweden

(In final form 30 October 2001)

Increased risk for non-Hodgkin's lymphoma (NHL) following exposure to certain pesticides has previously been reported. To further elucidate the importance of phenoxyacetic acids and other pesticides in the etiology of NHL a pooled analysis was performed on two case-control studies, one on NHL and another on hairy cell leukemia (HCL), a rare subtype of NHL. The studies were population based with cases identified from cancer registry and controls from population registry. Data assessment was ascertained by questionnaires supplemented over the telephone by specially trained interviewers. The pooled analysis of NHL and HCL was based on 515 cases and 1141 controls. Increased risks in univariate analysis were found for subjects exposed to herbicides (OR 1.75, CI 95% 1.26–2.42), insecticides (OR 1.43, CI 95% 1.08–1.87), fungicides (OR 3.11, CI 95% 1.56–6.27) and impregnating agents (OR 1.48, CI 95% 1.11–1.96). Among herbicides, significant associations were found for glyphosate (OR 3.04, CI 95% 1.08–8.52) and 4-chloro-2-methyl phenoxyacetic acid (MCPA) (OR 2.62, CI 95% 1.40–4.88). For several categories of pesticides the highest risk was found for exposure during the latest decades before diagnosis. However, in multivariate analyses the only significantly increased risk was for a heterogeneous category of other herbicides than above.

Keywords: Non-Hodgkin's lymphoma; Hairy cell leukemia; Pesticides: Phenoxyacetic acids; Glyphosate; Impregnating agents

### INTRODUCTION

Non-Hodgkin's lymphoma (NHL) is one of the malignant diseases with the most rapidly increasing incidence in the western world [1]. In Sweden, the mean age-adjusted incidence increased yearly by 3.6% in men and 2.9% in women during the time period 1958–1992 [2]. Hairy cell leukemia (HCL) was first described in 1958 and is regarded as a rare subgroup of NHL. HCL is more common in men with 23 male and 9 female patients reported to the Swedish Cancer Register in 1999 for the whole country [3].

The etiology of NHL is regarded to be multifactorial with different environmental exposures being part of it. Certain immunodefective conditions are established risk factors such as immunosuppressive medication after organ transplantation [4,5] and HIV-infection [6]. Also viral genesis, especially regarding Epstein-Barr virus (EBV) and endemic African Burkitt lymphoma has been indicated [7].

Regarding chemicals, exposure to phenoxyacetic acids, chlorophenols and organic solvents were associated with increased risk for NHL in Swedish studies [8-10]. In subsequent studies exposure to phenoxyacetic acids, particularly 2,4-dichlorophenoxyacetic acid (2,4-D), was associated with an increased risk for NHL [11,12]. These associations have been reviewed by us giving reference also to other studies [13].

We have now performed one case-control study on NHL, which did not include HCL [14], and another on HCL, specifically [15]. Both these studies focused interest especially on exposure to pesticides. In the NHL study, we found increased risks for subjects exposed to herbicides or fungicides. Among herbicides, phenoxyacetic acids

<sup>\*</sup>Corresponding author. Tel.: +46-19-602-15-46. Fax: +46-19-101768. E-mail: lennart.hardell@orebroll.se

ISSN 1042-8194 print/ISSN 1029-2403 online @ 2002 Taylor & Francis Ltd DOI: 10.1080/10428190290021560

1	k	۰.	÷		٠	
Ľ	l.	31	ı	ч	٠	
Λ.		۰.				

### L. HARDELL et al.

Agent	Number of exposed cases/controls	QR	CI
Herbicides	77/103	1.75	1.26-2.42
Phenoxyacetic acids	64/90	1.65	1.16-2.34
MCPA	21/23	2.62	1.40-4.88
2.4-D + 2.4.5-T	48/70	1.48	0.99-2.20
Glyphosate	8/8	3.04	1.08-8.52
Other	15/13	2.90	1.34-6.37
Insecticides	112/184	1.43	1.08 - 1.87
DDT	77/138	1.27	0.92 - 1.73
Mercurial seed dressing	20/33	1.40	0.77-2.47
Pyrethrins	13/27	1.16	0.57-2.25
Fungicides	18/17	3.11	1.56-6.27
Imprognating agents	104/162	1.48	1.11-1.96
Chlorophenols	66/106	1.37	(0.98 - 1.92)
Pentachlorophenol	64/101	1.40	0.99 - 1.98
Arsenic	8/10	1.75	0.66-4.54
Creosote	22/35	1.54	0.87-2.66
Other	40/67	1.35	0.88 - 2.04
Organic solvents	250/492	1.16	0.93-1.44

Downloaded by [Jeffrey Travers] at 12:14 16 May 2016

dominated. One subclass of these, 4-chloro-2-methyl phenoxyacetic acid (MCPA), turned out to be significantly associated with NHL. For several categories of herbicides, we observed that only exposure during the latest decades before diagnosis of NHL was associated with an increased risk for NHL. In the HCL study, we found increased risk for exposure to different categories of pesticides [15]. However, due to comparatively low number of study subjects, it was not meaningful to make further analyses of the tumor induction period.

Thus, the risk patterns for NHL and HCL in these studies, performed by the same methodology, showed similarities with respect to pesticides. Since the NHL study included patients with many different variants of NHL, it seemed motivated also to include HCL, as nowadays being regarded as a NHL subgroup, in a pooled analysis regarding risks in relation to pesticide exposure. The purpose was to enlarge the study size thereby allowing more precise risk estimates.

### MATERIALS AND METHODS

### Cases

The NHL study encompassed male cases aged  $\geq 25$  years with NHL diagnosed during 1987–1990 and living in the four most northern counties of Sweden and three counties in mid-Sweden [14]. They were recruited from the regional cancer registries and only cases with histopathologically verified NHL were included, in total 442 cases. Of these cases 192 were deceased.

From the national Swedish Cancer Registry, 121 male patients with HCL diagnosed during 1987-1992 were identified from the whole country [15]. One case later turned out to have been diagnosed in 1993, but was included in the study. Only living cases were included.

# Controls

For living NHL cases two male controls matched for age and county were recruited from the National Population Registry.

For each deceased case two deceased controls matched also for year of death were identified from the National Registry for Causes of Death. For deceased subjects interviews were performed with the next-of-kin.

Similarly, four male controls matched for age and county were drawn to each case of HCL from the National Population Registry.

#### Assessment of Exposure

In both studies a similar questionnaire was mailed to the study subjects or next-of-kin for deceased individuals. A complete working history was asked for as well as exposure to different chemicals. If the information was unclear a trained interviewer supplemented the answers over the phone, thereby using written instructions. Years and total number of days for exposure to various agents were assessed. Also names of different agents were carefully asked for. If necessary, the Swedish Chemical Inspectorate was contacted to obtain information on the chemical composition of different brands of pesticides and other agents. A minimum exposure of one working day (8 h) and a tumor induction period of at least one year were used in the coding of chemicals. Thus, total exposure less than one day as well as exposure within one year prior to diagnosis (corresponding time for the matched control) were disregarded. The questionnaires were blinded as to case or control status during the interviews and coding of data.

### Statistical Analysis

Conditional logistic regression analysis for matched studies was performed with the SAS statistical program (SAS Institute, Cary, NC). Thereby odds ratios (OR) and

#### NHL AND HCL AND PESTICIDES

OR (CI) Total OR (CI) Median number of days Low High Agent Herbicides 1.75 (1.26-2.42) 33 (1-709) 1.74 (1.10-2.71) 1.79 (1.15-2.79) 1.67 (1.02-2,69) 1.65 (1.16-2.34) 33 (1-709) 1.65 (1.01-2.66) Plienoxyacetic acids 2.62 (1.40-4.88) 25 (1-491) 1.94 (0.79-4.55) 3.61 (1.49-9.05) MCPA 1.48(0.99 - 2.20)30 (1-709) 1.87 (1.08-3.20) 1.20 (0.68-2.08) 24.D + 345.TOther 2.90 (1.34-6.37) 11(1-220)2.26 (0.76-6.77) 3.37 (1.08-11)

TABLE II Exposure to different types of herbicides with dose-response calculations. High exposure is defined as > median number of days for exposed subjects. Range of exposure in days given within parenthesis

95% confidence intervals (Cl) were obtained. Both univariate and multivariate analyses were done. In this pooled analysis adjustment was made for study, study area and vital status. When risk estimates for different pesticides were analyzed only subjects with no pesticide exposure were taken as unexposed, whereas subjects exposed to other pesticides were disregarded.

## RESULTS

The questionnaire was answered by 404 cases (91%) and 741 controls (84%) in the NHL study. Regarding HCL 111 cases (91%) and 400 controls (83%) participated. In the following results are given for the pooled analysis containing 515 cases and 1141 controls.

An increased risk was found for exposure to herbicides, insecticides, fungicides and impregnating agents. Table I. Regarding specific agents OR was highest for glyphosate and MCPA. For herbicides dose-response calculations were also performed by comparing high and low dose exposures divided by the median exposure time in days. Table 11. Exposure to MCPA gave a dose-response effect. Also for the group constituting of other herbicides than phenoxyacetic acids the risk was highest in the group with high exposure.

For herbicides in total and phenoxyacetic acids as a group the highest risks were seen when first exposure occurred 10-20 years before diagnosis, Table III. This was also the case for insecticides and impregnating agents. Within the latter group, however, an induction period of 20-30 years gave the highest risk for both creosote and pentachlorophenol.

Time to diagnosis from last exposure to different agents was also used in the calculation of risk estimates. Table IV. For phenoxyacetic acids the OR was highest for exposure 1-10 years prior to diagnosis whereas no increased risk was seen for those with last exposure >20 years from the time of diagnosis.

TABLE III Exposure to phenoxyacetic acids, insecticides, impregnating agents and organic solvents. Calculations are made with exposure divided according to time span from first exposure to diagnosis (induction period)

		Induction period, years							
Agent	1-10 OR (CI)	>10-20 OR (CI)	>20-30 OR (CI)	>30 OR (CI)					
Herbieldes	1.00	2.32	1.63	1.70					
	(0.05 - 11)	(1.04-5.16)	(0.87 - 2.98)	(1.12-2.58)					
Phenoxyacetic acids		2.88	1.54	1.50					
		(1.11-7.72)	(0.85 - 2.76)	(0.94 - 2.37)					
MCPA		5.36	0.89	3.77					
and the second s	-	(1.57-21)	(0.20-3.03)	(1.49-9.99)					
2,4-D + 2,4,5-T	-1	2.87	1.87	1.15					
0.0000	-	(0.81 - (1))	(0.98 - 3.53)	(0.67 - 1.93)					
Insecticides	1.20	2.84	2.19	1.31					
	(0.25-4.70)	(0.95-8.54)	(1.14-4.17)	(0.96 - 1.77)					
DDT	-t	2.64	1.63	1.17					
	-	(0.61 - 11)	(0.80 - 3.26)	(0.82 - 1.65)					
Impregnating agents	1.20	2.27	1.89	1.23					
and the second second	(0.37 - 3.49)	(1.15-4.49)	(1.07 - 3.30)	(0.85 - 1.75)					
Chlorophenols	-1	1.91	1.90	1.13					
contraction of the second		(0.82 - 4.44)	(0.98 - 3.65)	(0.73-1.71)					
Pentachlorophenol		1.91	2.13	1.13					
		(0.82 - 4.44)	(1.07-4.25)	(0.73-1.72)					
Creosote	_*	0.88	5.33	1.34					
1000 200 Carl		(0.04-7.27)	(1.26-27)	(0.69-2.49)					
Organic solvents	1.51	1.38	1.46	1.02					
and the second second	(0.65 - 3.37)	(0.84 - 2.24)	(1.00-2.12)	(0.79-1.30)					

+ No exposed cases, one exposed control-

\* No exposed subjects.

### 1046

### L. HARDELL et al.

TABLE IV Exposure to phenoxyacetic acids, impregnating agents and organic solvents. Calculations are made with exposure divided according to time span from last exposure to diagnosis

	Time span, last exposure-diagnosis, years							
Agent	1-10 OR (CI)	>10-20 OR (CI)	>20-30 OR (CI)	>30 OR (CI				
Herbicides	2.53	1.68	1.22	1.84				
	(1.38 - 4.64)	(0.88 - 3.14)	(0.66 - 2.19)	(0.95 - 3.51)				
Phenoxyacetic acids	3.22	2.06	1.01	1.26				
	(1.59 - 6.65)	(1.03 - 4.09)	(0.54 - 1.81)	(0.57 - 2.62)				
MCPA	3.52	2.33	0.92	-7				
	(1.58 - 7.99)	(0.56-9.09)	(0.13-4.39)					
2,4-D + 2,4,5-T	4.31	1.85	1.04	1.41				
	(1.12 - 21)	(0.90 - 3.78)	(0.54 - 1.94)	(0.65 - 2.92)				
nsecticides	2.37	0.87	1.45	1.46				
	(1, 40 - 4, 02)	(0.48 - 1.53)	(0.85 - 2.41)	(0.94 - 2.24)				
DDT	1.45	1.13	1.46	1.20				
	(0.65 - 3.10)	(0.62 - 1.97)	(0.83 - 2.50)	(0.69 - 2.02)				
impregnating agents	1.92	0.79	1.67	1.19				
1 0 0 0	(1.30 - 2.82)	(0.40 - 1.46)	(0.88 - 3.11)	(0.61 - 2.21)				
Chlorophenols	-1	1.52	1.36	0.84				
		(1.02 - 2.25)	(0.61 - 2.86)	(0.32 - 1.96)				
Pentachlorophenol	-†	1.59	1.28	0.81				
And the second second second		(1.06-2.37)	(0.58 - 2.67)	(0.29 - 2.01)				
Creosote	2.56	0.93	1.17	1.54				
	(0.85 - 7.67)	(0.13 - 4.17)	(0.36 - 3.43)	(0.60 - 3.75)				
Organic solvents	1.17	1.00	1.39	0,99				
Contraction of the second s	(0.91 - 1.50)	(0.66 - 1.50)	(0.84 - 2.25)	(0.56 - 1.69)				

\* one exposed case, one exposed control.

TNo exposed case or control.

cases).

Furthermore, exposure to phenoxyacetic acids during different decades from the 1940s was analyzed. Increased risk was found during recent decades, Table V.

## DISCUSSION

Table V. No statistically significant increased risk was found for the whole group of organic solvents in this pooled analysis, but when the solvents were subgrouped according to specific substances there were increased risks for vanolen (OR = 1.91, CI = 1.03-3.49; n = 20cases) and aviation fuel (OR = 3.56, CI = 1.03-12; n = 6

Multivariate analysis of exposure to phenoxyacetic acids, insecticides, fungicides and impregnating agents is presented in Table VI. An increased risk persisted for exposure to herbicides, fungicides and impregnating agents, however not statistically significant.

A separate multivariate analysis was performed on exposure to herbicides. Lower risk estimates were obtained although all herbicides still constituted risk factors for NHL, Table VII. The cases in this study were identified by using the Swedish Cancer Registry, which is composed by six regional registries. In Sweden, the reporting of malignant diseases to the Cancer Registry is compulsory, which makes it likely that most incident cases in the study area were identified. Controls were selected from the National Population Registry and, in order to minimize recall bias, deceased controls were used for deceased cases in one of the studies [14] which were the basis for this analysis. In the other only living cases were included [15]. Recall bias is always a matter of concern in a case-control study with self-reported exposures. Farmer as occupation did not increase the risk in this pooled analysis (OR = 1.19, CI = 0.95 - 1.49) which indicates that the risk increase for pesticides was not explained merely by misclassification of exposure. All interviews and coding of data were performed blinded as to case or control status in order to minimize observational bias.

TABLE V Exposure to phenoxyacetic acids during different decades. Note that one subject may occur during several decades

TABLE VI Multivariate unalysis of exposure to pesticides	TABLE VI	Multivariate	unalysis of ex	posure to	pesticides
--	----------	--------------	----------------	-----------	------------

Decade	Cases/controls	OR	Cl
1940s	-4/6	1.46	0.37-5.23
1950s	35/53	1.44	0.91-2.26
1960s	43/58	1.68	1.10-2.55
1970s	32/33	2.37	1.42-3.95
19805	16/33	3.25	1.53-7.07

	U	nivariate	Multivariate		
Agent	OR	CI	OR	CI	
Herbicides	1.75	1.25-2.42	1.39	0.96-2.02	
Insecticides	1.43	1.08 - 1.87	1.07	0.78-1.45	
Fungicides	3.11	1.56-6.27	2.02	0.97 - 4.23	
Impregnating agents	1.48	1.11-1.96	1.30	0.98 - 1.72	

NHL AND HCL AND PESTICIDES

TABLE VII Multivariate analysis of exposure to herbicides. Odds ratios (OR) and 95% confidence intervals (CI) are given

	12	ntsurinte	Multivariate		
Agent	OR	.C1	OR	CI	
MCPA	2.62	1.40-4.88	L.67	0.77-3.57	
2.4-D + 2.4.5-T	1.48	0.99-2.20	1.32	0.88-1.96	
Glyphosate	3.04	1.08-8.52	1.85	0.55-6.20	
Other herbicides	2.90	1.34-6.37	2.28	1.02-5.15	

This study was a pooled analysis of two case-control studies, one on NHL [14] and the other on HCL [15] to provide larger numbers, which would allow more detailed analyses regarding the timing of exposure and adjustment of multiple exposures. This method was justified since HCL is a type of NHL and similar methods and questionnaires were used in both studies. Also the findings regarding pesticide exposure were relatively homogenous for both studies. The smaller HCL study had a somewhat higher prevalence of exposure and therefore has in this pooled analysis more weight than one would expect.

Conditional logistic regression analysis was performed since both studies in this pooled analysis were matched. Heterogeneity in findings was averaged after stratification by study. Since the NHL study included also deceased cases and controls adjustment was made for vital status. Finally, in the HCL study the whole Sweden was included as study base whereas in the NHL study only parts of Sweden were included. Thus, adjustment was made for geographical area for cases and controls, i.e. county.

In the multivariate analysis exposure to herbicides, fungleides and impregnating agents increased the risk although OR was lower than in the univariate analysis. Significantly increased risk remained only for the heterogeneous group of "other herbicides". The results in multivariate analysis must be interpreted with caution since exposure to different types of pesticides correlate. Multivariate analysis is mainly useful to estimate the risk factors that seem to be most important.

Several previous studies have associated exposure to phenoxyacetic acids, primarily 2,4-D and 2.4.5-trichlorophenoxyacetic acid (2,4,5-T), with an increased risk for NHL [8–12,16–18]. Concerning MCPA data are sparse although in our first study on NHL, we found an increased risk [9,10].

In this pooled analysis, most subjects were regarding herbicides exposed to phenoxyacetic acids, mostly the combination of 2,4-D and 2,4,5-T. 2,4-D was withdrawn from the Swedish market in 1990 and 2,4,5-T was prohibited in 1977. Also MCPA, the phenoxy herbicide still commonly used in Sweden, increased the risk for NHL. Glyphosate is the herbicide now mostly used in Sweden. In this study, exposure to glyphosate was a risk factor for NHL. Thus, regarding herbicides lymphomagenesis seems not to be depending on contaminating dioxins, i.e. 2,3,7,8-TCDD in 2,4,5-T. A contributing effect of such exposure cannot be excluded, although not supported by mortality results in a cohort of workers exposed to 2.3,7,8-TCDD [19]. IARC classified recently 2,3,7,8-TCDD as a human carcinogen, Group I [20].

In the univariate analysis exposure to insecticides, mostly DDT, increased the risk for NHL. In the multivariate analysis no risk was found. This is in accordance with our previous results [9,10] and a pooled analysis of three case-control studies concluded that DDT is not a risk factor for NHL [21]. Furthermore, analysis of serum DDT/DDE has not given a clear association with NHL [22,24,25].

Regarding fungicides an increased risk for NHL has previously been reported from USA [11]. Our result with increased risk for NHL needs to be further studied since the finding was based on few subjects exposed to several types of fungicides.

Chlorophenols, which are chemically related to phenoxyacetic acids and have been used us e.g. wood preservatives, were banned in Sweden in 1978. An increased risk for NHL was found in this pooled analysis, but also for exposure to arsenic and creasole. Both chlorophenols and creasole have been associated with NHL [26,27].

An association between exposure to organic solvents and NHL has been described [9,10,28–30]. However, such an association was not confirmed now although an influence of tumor induction period can not be ruled out, *c.f.*, below. Another possibility might be that solvents used during later years are less toxic than previously, e.g. water based, and that they are more cautiously handled [31].

To further elucidate mechanisms in lymphomagenesis analysis of tumor-induction period (latency) and also time from last exposure to diagnosis was performed. Thereby the corresponding year for diagnosis was used for the matched control. For 2,4-D, 2,4.5-T and chlorophenols no subject had first exposure during 1–10 years prior to diagnosis due to restrictions in the use of these chemicals in Sweden during that time period. For fungicides such calculations were not meaningful due to low number of exposed subjects.

The highest risk for exposure to herbicides, insecticides and impregnating substances was found for last exposure 1-10 years prior to diagnosis. Correspondingly, in general the lowest risks were found for the longest tumor induction periods.

Do these results east further light on the etiology of NHL? Certainly, exposure to some chemicals is of significance in lymphomagenesis. Furthermore, bearing in mind that several of these chemicals are immunotoxic, e.g. certain pesticides and chlorophenols [27,32,33] and immunosuppression is an established risk factor for NHL [34] such toxicity might be of importance for chemical agents.

Viruses have been associated with lymphomas in animals [35,36] and more specifically EBV for humans [7,37]. Virus proliferation in lymphocytes is held back by the immune system and immunosuppression may be followed by development of both B-cell and T-cell 10.18

L BARDELL et ul

lymphoma in animals [38-39]. For renal transplant patients treated with immunosuppressive drugs the risk for NHL is highest during the first years after transplantation and then declines [40].

Timing of exposure in relation to risk of NHL, particularly in regard to higher risk for recent exposures, seemed to be an interesting result regarding lymphomagenesis. Several interpretations are possible such as chance finding, late stage in lymphomagenesis, type of exposure or interaction with other factors. Certainly immunuodulation by pesticides [32,33] is one hypothesis which should be more elaborated on, possibly with interaction with latent virus infection such as EBV. This might explain the short tumor induction period. In fact, results from the included HCL-study showed interaction between EBV-infection and exposure to such chemicals [4],42]. Additionally, polychlorinated biphenyls [22,24,25] and chlordanes [23,24], chemicals that are immunotoxic [43,44], have been associated with an increased risk for NHL.

The etiology of NHL is multifactorial and further studies should consider immunotoxic effects by the studied chemicals as well as tumor induction period and interaction with virus infection, e.g. EBV.

#### Acknowledgements

The authors thank Michael Carlberg, MSc, who participated in the statistical calculations. Contract grant sponsors: The Swedish Cancer Research Fund, the Swedish Medical Research Council, Örebro County Council Research Committee and Örebro Medical Centre Research Foundation.

#### References

- Rabkin, C.S., Devesa, S.S., Hoar Zahni, S. and Gail, M.H. (1995) "Increasing incidence of non-Hodgkin's lymphoma". *Semin. Humatol* 30, 286–296.
- [2] Nordström, M. (1996) "Increasing incidence of non-Hodgkin's lymphomas in Sweden 1958–1992", Oncol. Rep. 3, 615–649.
- [3] Anonymous (2001). Cancer Incidence in Sweden 1999. The National Board of Health and Welfare, Stockholm, Sweden.
- [4] Penn, L. Hammund, W., Brettschneider, I. and Startzl, T.E. (1969) "Malignant lymphomas in transplantation patients", *Transplant. Proc.* 1, 106–112.
- [5] Kinlen, L.J., Sheil, A.G.R., Pero, J. and Doll, R. (1979) "Collaborative United Kingdom-Australiasian study of cancer in patients treated with immunosuppressive drugs", *Br. Med. J.* 2, 1461–1466.
- [6] Ziegler, J.L., Beckstead, J.A., Volbarding, P.A., Abrams, D.J., Leyine, A.M., Lukev, R.J., Gill, P.S., Burkes, R.L., Meyur, P.R., Mitturka, C.E., Muuradian, J., Mitore, A., Riggs, S.A., Buller, J.J., Cabamilias, F.C., Hersh, E., Newell, G.R., Laubenstein, J.J., Knowles, D., Odanjuyk, C., Raphael, B., Koziner, B., Urmacher, C. and Clarkson, B. (1984) "Non-Hudgkin's lymphoma in 90 homosexual men: relationship to generalized lymphadenopathy and acquired immunodeficiency syndrome", N. Engl. J. Med. 311, 565–570.
- [7] Evons, A.S. and Mueller, N.E. (1090) "Viruses and concert causal associations", Ann. Epidemiol. 1, 71–92.
- [8] Hardell, L. (1979) "Malignani tymphoma of histocytic type and exposure to phenoxyacetic acids or chlorophenols". *Lancet* 1, 55–56.

- [9] Hardell, L., Eriksson, M., Lemier, P. and Lundgren, E. (1981) "Malignant lymphoma and exposure to chemicals, especially organic solvents, chlorophenois and phenoxy acids: a case-control study", Br. J. Concer 43, 169–176.
- [10] Hardell, L., Eriloson, M. and Degerman, A. (1994) "Exposure to phenoxyaceuc acids, ebborophenois, or organic solvents in relation to histopathology, stage, and anatomical localization of men-Hodgkin's lymphoma", *Cancer Res.* 54, 2386–2389.
- [11] Hoar, S.K., Blair, A., Holmes, F.F., Boyson, C.D., Robel, R.J., Hoover, R. and Fraumeni, Ir. J.F. (1986) "Agricultural herbleide use and risk of lymphoma and soft-tissue sarconta", *JAMA* 256, 1141–1147.
- [12] Hum Zuhm, S., Weisenburger, D.D., Babbin, P.A., Saal, R.C., Vaught, J.B., Cantor, K.P. and Blair, A. (1990) "A case-control study of non-Hodgkin's lymphoma and the herbicide 2,4-dichtorophenoxyacctic acid (2,4-D) in Eastern Nebraska", Epidemiology 1, 349–356.
- [13] Hardell, L., Eriksson, M., Axelson, O. and Hoar Zahm, S. (1994) "Cancer epidemiology", In: Scheeter, A., ed, Dioxins and Health (Plenum Press, New York), pp 525-547.
- [14] Hardell, L. and Eriksson, M. (1999) "A case-control study of non-Hodgkin lymphonon and exposure to pesticides", *Canner* 85, 1353-1360.
- [15] Nordström, M., Hardell, L., Magnuson, A., Haghirg, H. and Rask-Andersen, A. (1998) "Occupational exposures, animal exposure and smoking as risk factors for hairy cell leukaenna evaluated in a casecontrol study". Br. J. Conver 77, 2048–2052.
- [16] Kogevinas, M., Kauppinen, T., Winkelmann, R., Johnson, E.S., Bernozi, P.A. and Buneo de Mesquita, B.H. (1995) "Soft fissue sarcoma and non-Hodgkin's lymphoma in workers exposed to phenoxy herbicides, chlorophenols, and dioxins: two nested casecontrols studies", *Epidemiology* 6, 396–402.
- [17] Becher, H., Flesch-Janys, D., Kauppinen, T., Kogevinas, M., Steindorf, K., Manz, A. and Wahrendorf, J. (1996) "Cancer mortality in German nuale workers exposed to phenoxy herbicides and diaxins", *Cancer Causes Control* 7, 312–32).
- [18] Fontana, A., Picoco, C., Masala, G., Prastaro, C. and Vincis, P. (1998) "Incidence rates of lymphomas and environmental measurements of phenoxy herbicides: ecological analysis and case-control study", Arch. Environ. Health 53, 384–387.
- [19] Steenland, K., Piacitelli, L., Deddens, J., Fingerhut, M. and Chang, I. J. (1999) "Cancer, heart disease, and diabetes in workers exposed to 2,3,7,8-tetrachforodibenzo-p-dioxin", J. Natl Cancer Inst. 91, 779–786.
- [20] International Agency for Research on Canoer (1997). IARC Monography on the Evaluation of Carcinogenic Risks to Humans. Vol. 69, Polychlor(nated Dibenzo-para-Dioxins and Polychlorinated Dibenzofurans, Lyon, France.
- [21] Baris, D., Huar Zahm, S., Chuter, K. and Blair, A. (1998) "Agricollural use of DDT and risk of non-Hodgklu's lymphoma: pooled analyses of three case-control studies in the United States", Occup. Environ. Med. 55, 522–527.
- [22] Hardell, L., van Bavel, B., Lindström, G., Predrikson, M., Hagberg, H., Liljegren, G., Nordström, M. and Johansson, B. (1996) "Higher concentrations of specific polychlorinated biphenyl congeners in adipose tissue from non-Hodgkin's lymphoma patients compared with controls without a malignant disease", Int. J. Oncol. 9, 603–608.
- [23] Hardell, L., Liljegren, G., Lindström, G., Van Bavel, B., Broman, K., Fredrikson, M., Hagberg, H., Nurdström, M. and Johansson, B. (1996) "Increased concentrations of chlordane in adipose tissue from non-Holgkin's lymphoma patients compared with controls without a malignant disease", Int. J. Oncol. 9, 1139–1142.
- [24] Hardell, L., Eriksson, M., Lindström, G., van Bavel, B., Linde, A., Carlberg, M. and Liljegren, G. (2001) "Cnse-control study on concentrations of organohalogen compounds and filters of antibodies to Epstein-Barr virus antigens in the etiology of non-Hodgkin lymphoma", *Leuk. Lymph.* 42(4), 619–629.
- [25] Rothman, N., Cantor, K.P., Blair, A., Bush, D., Brock, J.W., Helzlsower, K., Zahm, S.H., Needhain, L.L., Pearson, G.R., Hoover, R.N., Comstock, G.W. and Strickland, P.T. (1997) "A nested casecontrol study of non-Hodgkin lymphoma and serien organochlorine residues", *Luncel* 350, 240–244.
- [26] Persson, B., Dahlander, A.M., Fredriksson, M., Noordlind-Brage, H., Ohlson, C.G. and Axelson, O. (1989) "Malignant lymphomas and occupational exposures", *Br. J. Ind. Med.* 46, 516–520.

# Case 3:16-md-02741-VC Document 651-5 Filed 10/28/17 Page 43 of 82

### NHL AND HCL AND PESTICIDES

- [27] Hardell, L. and Axelson, O. (1998) "Environmental and occupational aspects on the etiology of non-Hodgkin's lymphoma", *Oncol. Res.* 10, 1–5.
- [28] Vianna, N.J. and Polan, A. (1979) "Lymphomas and occupational benzene exposure", *Lancet* li, 1394–1395.
- [29] Olsson, H. and Brandt, L. (1988) "Risk of uon-Hodgkin's lymphoma among men occupationally exposed to organic solvents", Scand. J. Work, Environ. Health 14, 246-251.
- [30] Yin, S.N., Hayes, R.B., Linet, M.S., Le, G.L., Dosemeci, M., Travis, L.B., Zhang, Z.N., Li, D.G., Chow, W.H., Wacholder, S. and Blot, W.J. (1996) "An expanded cohort study of cancer among benzeneexposed workers in China". *Environ. Health Perspect.* 104(Suppl. 6), 1339–1341.
- [31] Axelson, O. and Hogstedt, C. (1994) "The health effects of solvents", In: Zenz, C., Dickerson, O.B. and Horvath, Jr, E.P., eds. Occupational Medicine (St Louis, Mosby), pp 764-778.
- [32] Faustini, A., Settimi, L., Pacifici, R., Fano, V., Zuccaro, P. and Forastiere, F. (1996) "Immunological charges among farmers exposed to phenoxy herbicides: preliminary observations", *Occup. Environ. Med.* 53, 583–585.
- [33] Stiller-Winkler, R., Hadnagy, W., Leng, G., Straube, E. and Idel, H. (1999) "Immunological parameters in humans exposed to pesticides in the agricultural environment", *Toxicol. Lett.* 107, 219–224.
- [34] Scherr, P.A. and Mueller, N.E. (1996) "Non-Hodgkin's lymphoma", In: Shottenfeld, D. and Fraumeni, Jr., J.F., eds, Cancer Epidemiology and Prevention (Oxford University Press, New York), pp 920–945.
- [35] Kaplan, H.S. (1978) "From experimental animal models to human lymphoid tissue neoplasia: search for viral etiology. Recent Results", Cancer Res. 64, 325–336.
- [36] Armenian, H.K. and Hamaden, R.R. (1983) "Epidemiology of non-Hodgkin's lymphoma". In: Lilienfeldt, A.M., ed., Reviews In Cancer Epidemiology (Elsevier, New York) 2, pp 141–169.

- [37] Lehtinen, T., Luntio, J., Dillner, J., Hakamma, M., Knekt, P., Lehtinen, M., Teppo, L. and Lenkki, P. (1993) "Increased risk of malignant lymphoma indicated by elevated Epstein-Barr virus antibodies—a prospective study", *Cancer Causes Control* 4, 187–193.
- [38] Manzari, V., Gismondi, A., Barillari, G., Morrone, S., Modesti, G., Albonici, L., De Marchis, L., Fazio, V., Gradilone, A., Zani, M., Frati, L. and Santoni, A. (1987) "HTLV-V: a new human retrovirus isolated in a TAC-negative T-cell lymphoma/leukemia". *Science* 238, 1581–1583.
- [39] Potter, M. (1992) "Pathogenetic mechanisms in B-cell non-Hodgkin's lymphoma in humans", *Cancer Res.* 52(Suppl), 5522s-5528s.
- [40] Newstend, C.G. (1998) "Assessment of risk of cancer after renat transplanatation", *Lancet* 351, 610-611.
- [41] Nordström, M., Näsman, Å., Linde, A., Schloss, L. and Hardell, L. (1999) "Elevated antibody levels to Epstein–Barr virus antigens in patients with hairy cell leukaemia compared to controls in relation to exposure to pesticides, organic solvents, animals and exhausts", Oncol. Res. 11, 539–544.
- [42] Nordström, M., Hardell, L., Näsman, Å., Wingfors, H., Hardell, K., Lindström, G. and Linde, A. (2000) "Concentrations of organochlorines related to levels of antibodies to Epstein-Barr virus antigens as risk factors for hairy cell leukemia", *Environ. Health Perspect*, 108, 441–445.
- [43] Lu, Y.C. and Wu, Y.C. (1985) "Clinical findings and immunological abnormalities in Yo-Cheng patients", Environ. Health Perspect. 59, 17–29.
- [44] McConnachie, P.R. and Zahalsky, A.C. (1992) "Immune alterations in humans exposed to the termiticide technical chlordane", Arch. Environ. Health 47, 295–301.

1849

# ELECTRONIC PAPER

# Integrative assessment of multiple pesticides as risk factors for non-Hodgkin's lymphoma among men

A J De Roos, S H Zahm, K P Cantor, D D Weisenburger, F F Holmes, L F Burmeister, A Blair



See end of article for authors' affiliations

Correspondence to, Dr A J De Roos, 1100 Fairview Avenue North, MP-474, PO Box 19024, Seattle, WA 98109, USA; aderoos@fhcrc.org

Accepted 27 March 2003

Occup Environ Med 2003;60:e11[http://www.occenvmed.com/cgi/content/full/60/9/e11]

**Background:** An increased rate of non-Hodgkin's lymphoma (NHL) has been repeatedly observed among farmers, but identification of specific exposures that explain this observation has proven difficult.

**Methods:** During the 1980s, the National Cancer Institute conducted three case-control studies of NHL in the midwestern United States. These pooled data were used to examine pesticide exposures in farming as risk factors for NHL in men. The large sample size (n = 3417) allowed analysis of 47 pesticides simultaneously, controlling for potential confounding by other pesticides in the model, and adjusting the estimates based on a prespecified variance to make them more stable.

**Results:** Reported use of several individual pesticides was associated with increased NHL incidence, including organophosphate insecticides coumaphos, diazinon, and fanafos, insecticides chlordane, dieldrin, and copper acetoarsenite, and herbicides atrazine, glyphosate, and sodium chlorate. A subanalysis of these "potentially carcinogenic" pesticides suggested a positive trend of risk with exposure to increasing numbers.

**Conclusion:** Consideration of multiple exposures is important in accurately estimating specific effects and in evaluating realistic exposure scenarios.

Fisk of non-Hodgkin's lymphoma (NHL) in the United States and other countries.<sup>54</sup> Specific farming exposures contributing to the excess risk have not been clearly discerned, but pesticides have received considerable attention. Associations have been observed between NHL risk and exposure to phenosyacetic acids, most notably 2,4-dichlorophenoxyacetic acid (2,4-D).<sup>546</sup> Organochlorine, organophosphate, carbamate, and triazine pesticides have also been implicated.<sup>8 × 17-14</sup>

There are several analytical challenges in studying health effects of pesticide exposures among farmers. Farmers are typically exposed to multiple pesticides during a lifetime, and pesticides are frequently used together or during the same growing season, posing a challenge for identifying specific risk factors. Although multiple and simultaneous exposures are common in epidemiology and the situation regarding pesticides is not unique, they do require large numbers to successfully identify risks from specific exposures. Many of the past studies of NHL and pesticides had limited power to adjust for potential confounding by associated pesticide exposures. Limited study power has also hindered investigation of the risk associated with common pesticide combinations.

In principle, multiple pesticide exposures should be modelled simultaneously to account for their probable correlation; however, modelling multiple pesticides can lead to imprecise estimates, particularly where exposures are infrequent. In addition, some estimates are expected to be very inaccurate, either due to chance or systematic error (such as recall bias). Hierarchical regression models, also known as multilevel or multistage models, allow the researcher to specify prior distributions for multiple effect parameters of interest (for example, pesticide effects), and to adjust the observed likelihood estimates towards these prior distributions with the objective of obtaining increased precision and accuracy for the ensemble of estimates.<sup>0-17</sup> Although the true prior distributions are rarely known, factors hypothesised to determine or explain the magnitude of the true effects of interest can be used to specify the form of the prior distributions, whose magnitudes are then estimated.<sup>10</sup>

During the 1980s, the National Cancer Institute conducted three population based case-control studies of NHL in Nebraska,<sup>5</sup> Iowa and Minnesota,<sup>11</sup> and Kansas.<sup>7</sup> Each of these studies focused on farming exposure to pesticides, and data from the three studies have been pooled. In the pooled data, certain organophosphate<sup>11</sup> and carbamate<sup>11</sup> insecticides were positively associated with the risk of NHL. Lindane use was associated with slightly increased incidence of NHL,<sup>47</sup> whereas DDT use was not.<sup>49</sup> There was also a slightly increased incidence associated with atrazine exposure.<sup>40</sup>

We used these pooled data to conduct an analysis of exposure to multiple pesticides in farming as risk factors for NHL among men. The larger sample size provided adequate numbers of exposed persons to analyse a set of pesticide exposures simultaneously, using hierarchical regression to adjust estimates based on prior distributions for the pesticide effects. In addition, effects of the number of pesticides used and of common pesticide combinations were explored to assess the risk associated with realistic scenarios of farmers' exposures to multiple pesticides.

### METHODS Study population

The three case-control studies had slightly different methods of subject recruitment. In Nebraska,' all cases of NHL diagnosed between July 1983 and June 1986 among white subjects 21 years of age and older, and living in one of the 66 counties of eastern Nebraska were identified through the Nebraska Lymphoma Study Group and area hospitals. In Iowa and Minnesota,<sup>10</sup> all newly diagnosed 'cases of NHL among

Abbreviations: 2,4-D, 2,4-dichlorophenoxyacetic acid; NHL, non-Hadgkin's lymphoma; OP, arganophosphorus white men aged 30 years or older were ascertained from records of the Iowa State Health Registry from 1981 to 1983, and a special surveillance system of Minnesota hospitals and pathology laboratories from 1980 to 1982. In Kansas," a random sample of cases diagnosed between 1979 and 1981 among white men age 21 years or older was selected from the statewide cancer registry run by the University of Kansas Cancer Data Service. Population based controls were randomly selected from the same geographical areas as the cases, frequency matched to cases by race, sex, age, and vital status at the time of interview. Potential controls were identified by random digit dialing and from Medicare records, and for deceased cases, from state mortality files.

Only one study included women; in this pooled analysis we excluded female cases and controls. Those who lived or worked on a farm when younger than 18 years of age, but not after age 18, were not asked about their pesticide use in the Nebraska study; persons with this history from any of the three studies were therefore excluded from analyses of the pooled data. Following exclusions, the study population included 870 cases and 2569 controls.

#### Interviews

Interviews were conducted with the subjects or their next of kin if the subjects were dead or incapacitated. In each study, detailed questions were asked about the use of agricultural pesticides as well as other known or suspected risk factors for NHL. In Nebraska, information was obtained through questioning about the use of any pesticide, followed by prompting for selected specific pesticides, with details on the total number of years of use and average number of days per year. In Iowa and Minnesota, use was assessed by a direct question about a selected list of specific pesticides. Pesticide users were also asked the first and last year each pesticide was used. In Kansas, use of pesticides was assessed by an open ended question without prompting for specific pesticides, and duration of use and days per year were obtained for groups of pesticides (herbicides, insecticides, and fungicides), but not for each pesticide individually.

#### Statistical analyses

Each pesticide for which there were data from all three studies, and to which 20 or more persons were exposed, was included in the pooled analysis. The set of pesticides examined included 47 insecticides and herbicides. Exposure to each pesticide was coded as an indicator variable for exposed (1) or not exposed (0). Because these analyses of multiple pesticides modelled the pesticides simultaneously, any subject with a missing or "don't know" response for any one of the 47 pesticides of interest was excluded from all analyses. Following exclusion of subjects with missing data, analyses of multiple pesticides included 650 cases (74.7%) and 1933 controls (75.2%). We employed two approaches to our analyses: standard logistic regression (maximum likelihood estimation) and hierarchical regression, calculating odds ratios to estimate the relative risk associated with each pesticide. All models included variables for age (coded as a quadratic spline variable with one knot at 50 years)20 and indicator variables for study site. Other factors known or suspected to be associated with NHL, including first degree relative with haematopoietic cancer, education, and smoking, were evaluated and found not to be important confounders of the associations between NHL and pesticides. The standard logistic regression models did not assume any prior distribution of pesticide effects, in contrast to the hierarchical regression modelling.

### Hierarchical regression of multiple pesticide exposures

In the first-level model of the hierarchical regression analysis, NHL disease status was regressed simultaneously on the 47 pesticide exposures, age, and study site. The maximum likelihood estimates for the 47 pesticides from the first-level model were regressed in a second-level linear regression model as a function of prespecified prior covariates for each of the pesticides. The second-level model should incorporate what is known about each true effect parameter prior to seeing the study data,14 22 Information derived from the second-level model was used to adjust the beta coefficient for each pesticideexposure according to its "prior distribution": the beta for each pesticide was adjusted in the direction of its prior mean, or expected value (from the second-level model), with the magnitude of shrinkage dependent on the precision of its likelihood estimate (from the first-level model) and a prespecified variance of the assumed normal distribution for that parameter. SAS Proc GLIMMIX was used to run the hierarchical models. This program can be adapted for the purpose of hierarchical modelling of multiple exposures, and uses a penalised likelihood function to lit the first- and second-level models by an iterative procedure,"

Information on pesticides that would give a priori reason to believe that the true effect parameters for certain specific pesticides would be more or less similar to each other was constructed into a matrix for use in the second level of the hierarchical regression analysis (table 1). The second-level, or prior covariates, were factors hypothesised to determine the magnitude of, or explain some of the variability between, the Individual true effects. The covariates were indicators of pesticide class, structure, and toxicity, used to define categories of pesticide effects which would be regarded as "exchangeable", or as draws from a common prior distribution." " These "categories of exchangeability" included the groupings: insecticides (versus herbicides), organochlorines, organophosphates, carbamates, phenoxyacetic acids, triazines, amides, and benzoic acids (see table 1). In addition to categories of exchangeability, we defined a prior covariate incorporating prior evidence for carcinogenicity of the pesticide. Based on data from the United States Environmental Protection Agency's (US EFA) Integrated Risk Information System (http:// www.epa.gov/iris/) and the International Agency for Research on Cancer's Program on the Evaluation of Cancer Risks to Humans (http://monographs.iarc.fr/); carcinogenic probability for any cancer (not limited to NHL), was defined as a continuous variable ranging between 0 and 1 (algorithm for variabledefinition is included as footnote to table 1).

Another component of each pesticide effect's prior distribution was a value for the residual variance, which captures effects above and beyond those accounted for by the "group" effects of the second-level covariates, and determines the degree of shrinkage of a likelihood estimate toward its prior mean.<sup>312</sup> This residual variance was defined as a value relating to a range of probable values for the true effect parameter. We assumed, with 95% certainty, that the rate ratio for each pesticide, after adjusting for the second-level covariates, would fall within a 10-fold range around its prior mean (for example, between 0.5 and 5.0), by defining the prior residual variance as 0.35 (nme: for a 10-fold range, residual variance = ((ln(10))/ 3.92)<sup>3</sup>  $\equiv$  0.35), assuming normality).

Because our prior covariates were crudely defined, and because there is little information on factors that would be expected to affect the magnitude of the effect of pesticides on NHL incidence, we also performed a hierarchical regression analysis of multiple pesticides using an intercept-only model. In which all pesticide effects were assumed to arise from a common prior distribution, with a prior residual variance of 0,35. In other words, this modelling strategy assumed that there was no a priori reason to believe that any specific pesticide was more likely to be associated with NHL incidence than any other pesticide in the model.

#### Number of pesticides used

We conducted analyses to estimate NHL incidence associated with the number of pesticides used, out of the total number of

		-
T. 1.1. 1	e and have been also been also and the database of the second second second second second second second second	100
l'able l	Second-level matrix for hierarchical regression analysis, showing values of "prior covariates" for each	1
	of interest*†	
Desticide	of interest" T	

Pesticides	Insecticides	Organo- chlorines	Organo- phospates	Carbamates	Phenoxy-acetic acids	Triazines	Amides	Benzoic acids	Carcinogeni probability
Insecticides		-	5			10	1		
Aldrin	1	1	0	0	0	0	0	0	0.6
Bufencarb	1	0	0	1	0	0	0	0	0.3
Carbaryl	1	0	0	1	0	0	0	0	0.3
Carbofuran	1	õ	0	1	0	õ	õ	0	0.3
Chlordane	1	1	Ó	Ó	õ	0	0	õ	0.8
Copper aceloarsenite"	1	ò	õ	0	õ	õ	ō	õ	1.0
	4	0	1	0	0	0	0	0	0.3
Coumaphos	1	1	ò		0	0	0	ő	
DDT	1			0					0.8
Diazinon	1	0	1	0	0	0	0	0	0.3
Dichlorvos	1	0	1	0	0	0	0	0	0.8
Dieldrin	1	1	0	0	0	0	0	0	0.6
Dimethoate	1	0	1	0	0	0	0	0	0.3
Ethoprop	1	0	1	0	0	0	0	0	0.3
amphur	1	0	1	0	0	0	0	0	0.3
Fly, lice, tick spray	1	0	0	0	0	0	0	0	0.3
Fonofos	1	ō	ī	0	0	0	0	0	0.3
Heptachlor	1	1	0	0	0	õ	õ	0	0.8
lead arsenate"	1	ò	0	0	0	0	õ	0	1.0
Lindane	1	1	0	0	0	0	0	0	0.3
	1		1				0		
Malathion	1	0		0	0	0		0	0.3
Methoxychlor	1	1	0	0	0	0	0	0	0.3
Nicoline	1	0	0	0	0	0	0	0	0.3
Phorate	1	0	1	0	0	0	0	0	0.3
Pyrethrins	1	0	0	0	0	0	0	0	0.3
Rotenone	1	0	0	0	0	0	0	0	0.3
Tetrachlorvinphos	1	0	1	0	0	0	0	0	0.3
Toxaphene	1	1	0	0	0	0	0	0	0.8
Terbufos	1	0	1	0	0	0	0	0	0.3
Herbicides									
Alachlor	0	0	0	0	0	0	1	0	0.3
Atrazine	0	0	0	0	0	1	0	0	0.3
Bentazon	0	õ	Ö	0	0	0	0	0	0.1
Butylate	õ	õ	ō	ĩ	0	0	ō	õ	0.3
Chloramben	0	õ	0	ò	0	õ	õ	1	0.3
Cyanazine	ő	0	0	0	0	1	0	ó	0.3
2,4-D	0	0	0	0	1	0	0	õ	0.5
							0		
Dicamba	0	0	0	0	0	0		1	0.3
EPTC	0	0	0	1	0	0	0	0	0.3
Glyphosate	0	0	0	0	0	0	0	0	0.3
Linuron	0	0	0	0	0	0	0	0	0.5
MCPA	0	0	0	0	1	0	0	0	0.3
Metolachlor	0	0	0	0	0	0	1	0	0.5
Metribuzin	0	0	0	0	0	0	0	0	0.3
Paragual	0	0	0	0	0	0	0	0	0.5
Propachlor	Ö	õ	õ	0	Ő	0	1	õ	0.3
Sodium chlorate	Ö	Ö	õ	õ	õ	õ	Ó	õ	0.3
2,4,5-T	õ	Ö	0	0	1	õ	õ	0	0.5
Trifluralin	0	0	0	0	0	ö	ő	0	0.5

hans or homogeneous and me do the Amegiated Asia monotonic dysem, assignment of carcinogeneous double for an any to be double human carcinogeneous and the dosessments (0.8 = probable human carcinogeneous assignment of the dosessments) and the dosessments are assignment of the dosessments and the dose human carcinogeneous assignment of the dosessments are assignment of the dosessments and the dose human carcinogeneous assignment of the dosessments are assignment of the dosessment are assignment of the dosessment are assignment of the dosessments are assignment of the dosessments are assignment of the dosessment are assignment of the dosessments are assignment of the dosessment are assignment are assignment of t and possible human carcinogen in other assessment; 0.6 = probable human carcinogen in one assessment and unclassifiable in the other; 0.5 = possible human carcinogen in both assessments, or possible human carcinogen in one assessment and not assessed by the other group; 0.3 = not assessed by IARC or US EPA IRIS, or deemed unclassifiable in one or both assessments; 0.1 = evidence for non-carcinogenicity in either assessment. †Used the IARC assessment for arsenic and arsenic compounds.

86 pesticides reported in all three of the pooled studies (many of these 86 pesticides were not included in the multivariable analysis of the set of 47 specific pesticides because of their infrequent use). The number of pesticides was coded using indicator variables (1 pesticide, 2-4 pesticides, 5 or more pesticides). Similar analyses were conducted for the number of insecticides and herbicides used. For those pesticides showing positive associations with NHL in the hierarchical regression analysis of 47 specific pesticides (nine pesticides total, see table 3), we conducted a similar analysis of the number of pesticides used, restricted to these "potentially carcinogenic" pesticides. In addition to logistic regression analyses, we evaluated the effect of the number of pesticides used by hierarchical regression with an intercept-only model, in which all pesticide effects (those indicating number of pesticides, as well as the 47 specific pesticides) were assumed to have been sampled from a common prior distribution with an unknown mean and a residual variance of 0.35.

### Combined pesticide exposures

We explored the risk associated with combined pesticide exposures, defined as two pesticides used by the same person, but not necessarily at the same time. For any two pesticides for which more than 75 persons reported use of both (representing the 5% most common of all possible combinations of the 47 pesticides), and at least 20 persons reported use of each of the two individual pesticides not in combination, we evaluated potential superadditivity of pesticide effects on NHL (the appendix contains a list of the pesticide combinations evaluated). Individual and joint effects were first estimated

	Pooled study			Included in an pesticides			
Characteristics	Cases (n=870)	Controls (n=2569)	OR (95% CL)‡	Cases (n=650)	Controls (n=1933)	OR (95% CL)	
Study site		1. 1. 1. 1. I.					
lowa/Minnesota	520 (60.9%)	1039 (40,4%)	1.0	436 (67.1%)	895 (46.3%)	1.0	
Kansas	153 (17.6%)	862 (33.6%)	0.3 (0.3 10 0.4)§	101 (15.5%)	596 (30.8%)	0.3 (0.3 to 0.4)	
Nebraska	187 (21.5%)	668 (26.0%)	0.5 (0.4 to 0.7)§	113 (17.4%)	442 (22.9%)	0.5 (0.4 to 0.7	
Respondent status			and the second second				
Selfrespondent	545 (62.6%)	1413 (55.0%)	1.0	449 (69.1%)	1166 (60.3%)	1.0	
Proxy respondent	325 (37.4%)	1156 (45.0%)	0.7 (0.6 to 0.9)§	201 (30,9%)	767 (39.7%)	0.7 (0.6 to 0.8)	
Age (years)	and the second	and sound	1		and the second		
<40	53 (6.1%)	280 (11.0%)	0.7 (0.5 to 1.0)§	40 (6.2%)	211 (10.9%)	0.7 (0.5 to 1.1)	
40-59	196 (22.6%)	493 (19.3%)	1.5 (1.1 10 1.9)5	160 (24.6%)	388 (20.1%)	1.6 11.2 10 2.1	
60-79	478 (55.1%)	1261 (49.4%)	1.4 (1.1 10 1.7)8	355 (54.6%)	969 (50.1%)	1.4 (1.1 to 1.8	
≥80	141 (16.2%)	521 (20,4%)	1.0	95 (14.6%)	365 (18.9%)	1.0	
Educational level	in the second	and featured	114	1. 1. 1. 1. 1. 1. 1. 1. 1. 1. 1. 1. 1. 1	and their ref	1.4	
Less than high school graduation	387 (45.2%)	1126 (44.7%)	1.0	276 (43.0%)	806 (42.4%)	1.0	
High school graduation or GED¶	226 (26.4%)	629 (25.0%)	1.0 (0.9 to 1.3)	171 (26.6%)	467 (24.6%)	1.1 (0.9 to 1.3	
Some college or vocational school	151 (17.6%)	457 (18.1%)	1.0 (0.8 to 1.2)	122 (19.0%)	368 (19.4%)	1.0 (0.8 to 1.2	
College graduate or more	93 (10.9%)	308 (12.2%)	1.0 (0.7 to 1.1)	73 (11.4%)	261 (13.7%)	0.8 (0.6 to 1.1	
Ever lived or worked on a farm as an a		200112:2:01	1.0 10.7 10 1.17	in the read	rou liou al	0.0 10.010111	
No	243 (28.1%)	780 (30.4%)	1.0	243 (37.5%)	775 (40.1%)	1.0	
Yes	621 (71.9%)	1780 (69.5%)	1.1 (0.9 to 1.3)	405 (62.5%)	1157 (59.9%)	1.1 (0.9 to 1.3	
First degree relative with haematopoiet		1200 102.2401	1.1 10.4 10 1.3)	400 (02:00)	1121 124.410	1.1 10.7 10 1.0	
No	792 (92.5%)	2452 (96.8%)	1.0	594 (92.8%)	1863 (96.7%)	1.0	
Yes	64 (7.5%)	80 (3.2%)		46 (7.2%)	63 (3.3%)	2.3 (1.5 10 3.4	
Histological subtype	04 (7.3%)	00 (3.270)	2.5 (1.8 to 3.5)	40 (1.270)	03 (3.379)	2.3 11.3 10 3,4	
Follicular	243 (28.0%)			196 (30.1%)			
Diffuse	334 (38.5%)			233 (35.9%)			
Small lymphocytic	99 (11.4%)			77 (11.9%)			
Other	192 (22.1%)			144 (22.2%)			

Table 2 Characteristics of subjects in the study population\* and those subjects included in analyses of multiple pesticidest

Pooled study population limited to males and following exclusions. Any observation with a missing value for any of the 47 multiple pesticides was not included in analyses.

Odds ratios (OR) and 95% confidence limits (CL).

§Odds ratios for the matching factors are not interpretable for their relation with NHL, but are presented for comparison to odds ratios for the subgroup

included in analyses of multiple pesticides. ¶GED, General Equivalency Diploma.

using logistic regression in models including variables for the joint exposure and two individual exposures, the 45 other specific pesticides, age, and study site. Where the OR for the joint effect was 1.3 or higher, positive interaction on the additive scale was evaluated using the interaction contrast ratio (ICR = OR<sub>bint</sub> explane - OR<sub>individual</sub> espirate #1 - OR<sub>individual</sub> espirate #2 + 1).<sup>24</sup> ICR values above 0.5 were considered indicative of superadditivity, and these pesticide combinations were further analysed using hierarchical regression with an intercept-only model, in which all pesticide effects (those indicating joint and individual exposures to the two pesticides, as well as the other 45 specific pesticides) were assumed to have been sampled from a common prior distribution with an unknown mean and a residual variance of 0.35.

#### RESULTS

Table 2 shows characteristics of men in the pooled studies. In the control population, which was representative of this part of the midwestern United States, approximately 70% of the men had lived or worked on a farm as an adult. There was a 10% increased NHL incidence associated with living or working on a farm as an adult; this increase is similar in magnitude to meta-analyses of farming and NHL mortality and morbidity.4 28 Cases were slightly more likely than controls to have been directly interviewed, to be between the ages of 40 and 79, and they were more than twice as likely to have a first degree relative with haematopoietic cancer. The subset of subjects included in analyses of multiple pesticides was less likely than those in the overall study population to be from the Kansas or Nebraska studies, to have lived or worked on a farm as an adult, or to have had a proxy respondent, and they were slightly more likely to be more highly educated: however, the relation of these factors with case status did not differ between the overall study and the subset included in the analyses of multiple pesticides.

Use of most specific pesticides was more frequent among cases than controls; however, most of the odds ratios were not increased in the multivariable models (table 3), primarily due to adjustment for study site, since both the frequency of pesticlde use and case-to-control ratios differed by study site. The results of the hierarchical regression analysis of 47 pesticides were generally similar to, but had somewhat more narrow confidence intervals than results from the logistic regression model. Only a few pesticides were associated with a possible increased NHL incidence (judged by OR ≥1.3 and lower confidence limit ≥0.8), including the organophosphate (OP) insecticides coumaphos, lonolos, and diazinon, the organochlorine insecticides chlordane and dieldrin, the insecticide copper acetoarsenite, and the herbicides atrazine, glyphosate, and sodium chlorate. There was also a significantly decreased risk associated with aldrin exposure. These suggested effects occurred in both the logistic and hierarchical regression analyses. For pesticides that had wider confidence intervals in the logistic regression model, odds ratios from the hierarchical model were generally closer to the null value, based on a priori assumptions about the probable magnitudes of effect. For example, we assumed that the effect of sodium chlorate would be similar to that of other herbicides and other pesticides for which there was a low carcinogenic probability, and that after accounting for these prior covariates, the rate ratio would likely fall within a 10-fold range around its expected value. Based on these assumptions, a fourfold risk associated with the use of sodium chlorate in the logistic regression analysis was adjusted to a 1.8-fold risk using hierarchical regression. Although unstable estimates were adjusted, results of the

Table 3	ffect estimates for use of specific pesticides and NHL incidence, adjusting	
	her pesticides*	

	Exposed [n (%)]	1		Hierarchical regression OR (95% CL)	
Pesticides	Cases (n=650)	Controls (n=1933)	Logistic regression OR (95% CL)†		
Insecticides	Section Section			100000	
Aldrin	47 (7.2%)	115 (5.9%)	0.5 (0.3 10 0.9)	0.6 (0.4 10 1.0)	
Bufencarb‡	6 (0.9%)	12 (0.6%)	1.1 (0.3 to 3.7)	1.0 (0.4 to 2.3)	
Carbaryl	30 (4.6%)	57 (2.9%)	1.0 (0.5 to 1.9)	1.1 (0.6 to 1.9)	
Carbofuran	41 (6.3%)	96 (5.0%)	0.9 (0.5 to 1.6)	1.0 (0.6 to 1.7)	
Chlordone	39 (6.0%)	65 (3.4%)	1.5 (0.8 to 2.6)	1.3 (0.8 to 2.1)	
Copper acetoarsenite	41 (6,3%)	68 (3.5%)	1.4 (0.9 to 2.3)	1.4 (0.9 to 2.1)	
Coumaphos	15 (2.3%)	22 (1.1%)	2.4 (1.0 to 5.8)	1.7 (0.9 to 3.3)	
DDT	98 (15.1%)	226 (11.7%)	1.0 (0.7 to 1.3)	1.0 (0.7 to 1.3)	
Digzinon	40 (6.1%)	62 (3.2%)	1.9 (1.1 to 3.6)	1.7 (1.0 to 2.8)	
Dichlorvos	16 (2.5%)	37 (1.9%)	0.9 (0.4 to 2.0)	0.9 (0.5 to 1.7)	
Dieldrin	21 (3.2%)	39 (2.0%)	1.8 (0.8 to 3.9)	1.4 (0.8 to 2.6)	
Dimethoate‡	5 (0.8%)	11 (0.6%)	1.2 (0.3 to 5.3)	1.2 (0.5 to 2.8	
Ethoprop‡	4 (0.6%)	14 (0.7%)	0.7 (0.2 to 2.9)	0.9 (0.4 10 2.1)	
Famphur	12 (1,8%)	34 (1.8%)	0,7 (0.3 to 1.7)	0.8 (0.4 to 1.5)	
Fly, lice, or tick spray	162 (24.9%)	408 (21.1%)	0.9 (0.7 to 1.1)	0.9 (0.7 10 1.1)	
Fonofos	28 (4.3%)	44 (2.3%)	1.8 (0.9 to 3.5)	1.5 (0.9 to 2.7	
Heptachior	28 (4.3%)	53 (2.7%)	1.1 (0.6 to 2.4)	1.1 (0.6 to 2.0)	
Lead arsenate	9 (1.4%)	25 (1.3%)	0.5 (0.2 to 1.2)	0.6 (0.3 to 1.3)	
Lindone	59 (9.1%)	109 (5.6%)	1.2 (0.7 to 2.0)	1.2 (0.8 to 1.9	
Malathion	53 (8.1%)	100 (5.2%)	1.1 (0.6 to 1.8)	1.1 (0,7 to 1.7)	
Methoxychlor	9 (1.4%)	20 (1.0%)	0.8 (0.3 to 2.1)	0.9 (0.4 to 1.9)	
Nicoline	24 (3.7%)	50 (2.6%)	0.9 (0.5 to 1.6)	1.0 [0.6 to 1.6]	
Phorale	28 (4.3%)	67 (3.5%)	0.8 (0.4 to 1.6)	0.9 (0.5 to 1.5)	
Pyrethrins‡	6 (0.9%)	12 (0.6%)	1.0 (0.3 to 3.2)	1.0 (0.4 to 2.3)	
Rotenone	10 (1.5%)	26 (1.4%)	0.7 (0.3 to 1.7)	0.8 (0.4 to 1.5	
Tetrachlorvinphos‡	3 (0.5%)	11 (0.6%)	0.4 (0.1 to 1.8)	0.8 (0.3 to 1.9)	
Toxaphene	17 (2.6%)	34 (1.8%)	1.1 (0.5 to 2.4)	1.1 (0.6 to 2.0)	
Terbulos	21 (3.2%)	50 (2.6%)	0.8 (0.4 to 1.8)	0.8 (0.5 to 1.6)	
Herbicides					
Alachlor	68 (10.5%)	152 (7.9%)	1.1 (0.7 to 1.8)	1.0 (0.6 to 1.6)	
Atrozine	90 (13.8%)	185 (9.6%)	1.6 (1.1 to 2.5)	1.5 (1.0 to 2.2)	
Bentazon	22 (3.4%)	58 (3.0%)	0.7 (0.3 to 1.5)	0.8 (0.4 to 1.4)	
Butylate	28 (4.3%)	56 (2.9%)	1.2 (0.6 to 2.3)	1.2 (0.7 to 2.0)	
Chloramben	34 (5.2%)	81 (4.2%)	0.9 (0.5 to 1.6)	0.9 (0.5 to 1.5)	
Cyanazine	37 (5.7%)	96 (5.0%)	0.6 (0.3 to 1.0)	0.6 (0.4 to 1.1)	
2,4-D	123 (18,9%)	314 (16.2%)	0.8 (0.6 to 1.1)	0.9 (0.6 to 1.2)	
Dicamba	39 (6.0%)	79 (4.1%)	1.2 (0.6 to 2.3)	1.2 (0.7 to 2.1)	
EPTC + protectant	13 (2.0%)	29 (1.5%)	1.2 (0.5 to 3.1)	1.1 (0.5 to 2.3)	
Glyphosate	36 (5.5%)	61 (3.2%)	2.1 (1.1 to 4.0)	1.6 (0.9 to 2.8)	
Linuron	5 (0.8%)	22 (1.1%)	0.3 (0.1 to 1.2)	0.5 (0.2 to 1.2)	
MCPA	8 (1.2%)	16 (0.8%)	1.0 (0.4 to 2.6)	0.9 (0.4 10 2.0)	
Metolachlor	13 (2.0%)	37 (1.9%)	0.7 (0.3 to 1.6)	0.7 (0.4 to 1.5	
Metribuzen	20 (3.1%)	53 (2.7%)	0.8 (0.4 to 1.7)	0.8 (0.4 to 1.5)	
Paraguatt	2 (0.3%)	15 (0.8%)	0.1 (0.02 to 0.7)	0.5 (0.2 to 1.2)	
Propachlor	20 (3.1%)	50 (2.6%)	1.0 (0.5 to 2.0)	1.0 (0.6 to 1.9)	
Sodium chlorate‡	8 (1.2%)	7 (0.4%)	4.1 (1.3 to 13.6)	1.8 (0.8 to 4.1)	
2,4,5-T	25 (3.9%)	63 (3.3%)	1.0 (0.5 to 1.9)	0.9 (0.5 to 1.6)	
Trifluralin	52 (8.0%)	120 (6.2%)	0.9 (0.5 to 1.6)	0.9 (0.5 to 1.4)	

10dds ratios (OR) and 95% confidence limits (CL).

Criteria for inclusion in the models was a pesticide use frequency of ≥20; however, some pesticide use frequencies are <20 in the multivariable models since observations with missing values were dropped.</p>

hierarchical model including prior covariates and those from the hierarchical intercept-only model were virtually identical (s (results for intercept-only model not shown), indicating that whe prior covariates representing pesticide category and carcinogenic probability were not important determinants of the variability between the observed effects, and that adjustment of estimates primarily occurred because of the a priori restriction on their variance. Indeed, a linear regression analysis of the 47 logistic regression beta coefficients for the pesticides the regressed on the prior covariates found no statistically significant associations (at a significance level of p < 0.05; results

Among the farmers who used pesticides, the number of total pesticides ever used ranged between 1 and 32, but approximately 50% of farmers reported using only one or two pesticides. There was no association between NHL incidence

not shown).

and either the total number of pesticides or herbicides used (see table 4). There was a 40% increased incidence associated with the use of five or more insecticides; however, there was no apparent exposure-response trend. In an analysis of the number of "potentially carcinogenic" pesticides, NHL incidence increased by the number of pesticides used by the subject. Subjects who reported using any five or more "potentially carcinogenic" pesticides were twice as likely to be NHL cases than controls, compared to those using no pesticides. The results for "potentially carcinogenic" pesticides were highly sensitive to removal of certain pesticides from the count, including dieldrin, atrazine, or glyphosate. For example, removal of glyphosate from the count resulted in a lack of trend for increasing number of "potentially carcinogenic" pesticides (1 pesticide: OR = 1.2; 2–4 pesticides: OR = 1.2;  $\geq 5$ pesticides: OR = 1.1).

Number of	Exposed [n (%)]				
pesticides used	Cases Controls (n=650) (n=1933)		Logistic regression OR (95% CL)†	Hierarchical regression OR (95% CL)	
Any pesticide					
Ó	370	1252	1.0	1.0	
1	89 (13.7%)	230 (11.9%)	1.2 (0.8 to 1.8)	1.1 (0.9 to 1.7)	
2-4	87 (13.4%)	221 (11.4%)	1.0 (0.6 to 1.6)	1.0 (0.7 to 1.5)	
≥5	104 (16.0%)	230 (11.9%)	0.8 (0.4 to 1.9)	1.0 (0.5 to 1.8)	
Any insecticid			and the second		
Ó	382	1292	1.0	1.0	
1	114 (17.5%)	281 (14:5%)	1.3 (0.9 to 1.9)	1.2 (0.9 to 1.7)	
2-4	86 (13.2%)	237 (12.3%)	1.0 (0.5 to 1.8)	0.9 (0.6 to 1.4)	
≥5	68 (10.5%)	123 (6.4%)	1.9 (0.6 to 5.7)	1.4 (0.7 to 2.9)	
Any herbicide	1				
Ó	489	1544	1.0	1.0	
1	50 (7.7%)	132 (6.8%)	1.0 (0.6 to 1.9)	1.1 (0.7 to 1.7)	
2-4	52 (8.0%)	132 (6.8%)	0.8 (0.4 to 1.9)	1.0 (0.6 to 1.6)	
≥5	59 (9.1%)	125 (6.5%)	0.8 (0.2 to 3.3)	1.0 (0.5 to 2.2)	
"Potentially co	arcinogenic" pestici	des		the factor and	
0	496	1632	1.0	1.0	
1	74 (11.4%)	168 (8.7%)	1.6 (0.8 to 3.1)	1.1 (0.8 to 1.7)	
2-4	68 (10.5%)	123 (6.4%)	2.7 (0.7 to 10.8)	1.3 (0.7 to 2.3)	
≥5	12 (1.8%)	10 (0.5%)	25.9 (1.5 to 450.2)	2.0 (0.8 to 5.2)	

The analysis of 48 pesticide combinations in relation to NHL incidence revealed few joint effects of 1.3 or higher that were indicative of superadditivity (table 5). Combined exposures to carbofuran and atrazine, diazinon and atrazine, and alachlor and atrazine had estimated joint effects that were more than additive (ICR ≥0.5), even following shrinkage in hierarchical regression analyses. Other joint pesticide effects which seemed indicative of superadditivity in results from logistic regression analyses, such as that for atrazine and dicamba,

were probably misleading due to imprecision of estimates; these results did not hold up following shrinkage in hierarchical regression analyses, according to our prior distribution of complete exchangeability.

#### DISCUSSION

Incidence and mortality rates for NHL have been generally increasing in the United States and in most industrialised countries for several decades, with an 85-100% increase in

	Exposed [n (%	6)]		
Individual and joint pesticide exposures	Cases (n=650)	Controls (n=1933)	Logistic regression OR (95% CL)‡	Hierarchical regression OR (95% CL)
Chlordane and DDT		-		
Neither	543	1687	1.0	1.0
Chlordane only	9 (1.4%)	20 (1.0%)	1.1 (0.4 to 2.7)	1.0 (0.5 to 1.9)
DDT only	68 (10,5%)	181 (9.4%)	0.9 (0.6 to 1.3)	0.9 (0.6 to 1.2)
Both	30 (4.6%)	45 (2.3%)	1.7 (0.7 to 3.2)	1.3 (0.8 to 2.3)
Carbofuran and atrazi	ne		in the second	
Neither	557	1728	1.0	1.0
Carbofuran only	3 (0.5%)	20 (1.0%)	0.2 (0.1 to 1.1)	0.6 (0.3 to 1.3)
Atrazine only	52 (8.0%)	109 (5.6%)	1.4 (0.9 to 2.2)	1.3 (0.9 to 1.9)
Both	38 (5.9%)	76 (3.9%)	1.6 (0.8 to 3.3)	1.5 (0.9 to 2.7)
Diazinon and atrazine			and the second second	
Neither	551	1730	1.0	1.0
Diazinon only	9 (1.4%)	18 (0.9%)	1.2 (0.5 to 3.1)	1.1 (0.5 to 2.3)
Atrazine only	59 (9.1%)	141 (7.3%)	1.5 (1.0 to 2.3)	1.3 (0.9 to 1.9)
Both	31 (4.8%)	44 (2.3%)	3.9 (1.7 to 8.8)	2.3 (1.2 to 4.2)
Alachlor and atrazine				and the second
Neither	545	1695	1.0	1.0
Alachlor only	15 (2.3%)	53 (2.7%)	0.7 (0.3 to 1.3)	0.7 (0.4 to 1.3)
Atrazine only	37 (5.7%)	86 (4.5%)	1.3 (0.8 to 2.1)	1,2 (0.8 to 1.8)
Both	53 (8.2%)	99 (5.1%)	2.1 (1.1 to 3.9)	1.6 (1.0 to 2.7)
Atrazine and dicamba				
Neither	552	1729	1.0	1.0
Atrazine only	59 (9.1%)	125 (6.5%)	1.5 (1.0 to 2.4)	1.4 (0.9 to 2.0)
Dicamba only	8 (1.2%)	19 (1.0%)	0.9 (0.3 to 2.6)	1.0 (0.5 to 2.0)
Both	31 (4.8%)	60 (3.1%)	2.1 (1.0 to 4.7)	1.6 (0.9 to 2.9)

\*Effects of combined pesticide exposures were estimated in models including terms for the joint exposure, two Individual exposures, the use of each other pesticide listed in table 2, age, and study site. †Pesticide combinations considered are listed in the appendix. Odds ratios (OR) and 95% confidence limits (CL).

mottality among whites and non-whites from the late 1940s to the late 1980s," a time period relevant for this study. This increase may be partially attributed to improved diagnosis and in later years to AIDS related lymphomas, but cannot be completely explained by these factors." Environmental factors such as pesticides could play a role in this persistent increase. since their use became more widespread during this time period."" Several actiological mechanisms of pesticides in relation to NHL have been proposed, including genotoxicity and immunotoxicity," increased cell proliferation," and chromosomal aberrations." In our analysis of multiple pesticides in farming, we found only a small number of the pesticides to be risk factors for NHL, with the highest Increased risks among subjects exposed to five or more of these "potentially carcinogenic" pesticides, or those with certain combined pesticide exposures.

The large number of exposed subjects in this pooled analysis allowed adjustment for the use of other pesticides, and hierarchical regression modelling resulted in estimates that were in some instances more stable than those from logistic regression models. However, the effect estimates from the logistic and hierarchical analyses were quite similar overall, with a few standout exceptions. The hierarchical results are more conservative than those from the logistic regressions, given the uninformed nature of the prior distributions we specified, particularly in analyses of the number of pesticides used and combined pesticide exposures. For example, in the hierarchical regression analysis of the number of pesticides used, we assumed that the use of any five or more pesticides was no more likely to be associated with NHL than use of any one pesticide. A less conservative prior distribution could have been specified in which a higher probability would be placed on a positive association for the greater number of pesticides used. However, the uninformed nature of these priors seemed appropriate in a largely exploratory analysis of multiple exposures for which there is little prior knowledge about how pesticide exposures interact in relation to the risk of NHL. Both analyses showed increasing odds ratios with the number of "potentially carcinogenic" pesticides used, but the relative risks in the upper category were substantially different-25.9 for the logistic regression and 2.0 for the hierarchical analysis-probably indicating inappropriate use of logistic regression for these sparse data.

Adjustment for multiple pesticides suggested that there were lew instances of substantial confounding of pesticide effects by other pesticides. Nevertheless, some previous findings in our data appear to be due to confounding by correlated pesticide exposures. In particular, a previously reported positive association for carbaryl<sup>10</sup> was not replicated in the adjusted analyses. Further analysis here revealed that carbaryl and diazinon use were highly associated (p < 0.001), and previously reparted associations of different carbaryl measures with NHL were eliminated by adjustment for diazinon, including carbaryl use, personal handling of carbaryl, and use longer than 10 years. In the previous analysis, estimates were adjusted for groups of pesticides, including a group for organophosphate insecticides," but adjustment for specific pesticides here gave different results, Similarly, previous observations of increased NHL risk associated with use of the OF insecticides dimethoate and tetrachlorvinphos12 were negligible on inclusion of other OP Insecticides in the model. These findings underscore the importance of considering correlated pesticide exposures.

Our observation of increased risk associated with the use of certain OP insecticides, including coumaphos, diazinon, and hunofos, is consistent with previous analyses of the pooled data, <sup>13,6</sup> and also corroborates findings of other studies.<sup>5,10</sup> OP insecticides are known to cause cytogenetic damage, and could thereby contribute to NHL aetiology.<sup>37</sup> There are data from in vitro, animal, and human studies that show effects of several OP insecticides on the immune system.<sup>10-60</sup> indicating another potential mechanism. OP compounds may impair immune function through pathways involving cholinergic stimulation,<sup>44</sup> or inhibition of serine esterases found in monocytes, natural killer cells, and cytotoxic T lymphocytes,<sup>44</sup> but it is unknown whether such immune effects might be chemical specific or related to general OP toxicity. Our data do not indicate an aetiological mechanism for NHL common to all OP insecticides, since increased NHL incidence was associated only with certain OPs evaluated.

We observed a possible effect of the organochlorine insecticides chlordane and dieldrin. There is some evidence that chlordane is immunotoxic, causing decreased lymphocyte function in vitro.<sup>41</sup> The concentration of chlordane in adipose tissue was higher among NFL cases than controls in a small case-control study in Sweden.<sup>44</sup> but a larger study in the United States found no such association.<sup>46</sup> Although these chemicals have been banned in the United States, their continued use in some developing countries, and bioaccumulation of their chemical residues in the food chain.<sup>46</sup> justify further research on health effects.

Use of the herbicide atrazine was associated with increased risk of NHL. Increased risk was observed in each of the three ponled studies separately, but a previous analysis of the Nebraska study data found that the risk was diminished on adjustment for use of OP insecticides and 2,4-D.20 There have been few other epidemiological studies of atrazine in relation to NHL In a cohort of triazine herbicide manufacturing workers, there was an excess number of deaths from NHL (n = 3)among a group of men with definite or probable exposure; however, some of the cases worked in triazine related jobs for short time periods, thus clouding interpretation." A recent NHL study where cases were further distinguished by presence or absence of the t(14;18) chromosomal translocation found that the risk of NHL associated with atrazine use was solely observed among t(14;18) positive cases, suggesting a cytogenetic mechanism.14 However, there is only very limited evidence for genotoxicity of atrazine, although there are no studies in humans." A small number of studies of atrazine on immune function in rodents and in vitro suggest a decreased lymphocyte count and cytokine production following exposure; however, these effects were not always dose dependent or statistically significant.107 48 49 In our data, there was an indication of superadditive effects of atrazine in combination with carbofuran, diazinon, or alachlor. This is a factor to consider in future studies of this widely used pesticide.

Glyphosate, commercially sold as Roundup, is a commonly used herbicide in the United States, both on crops and on non-cropland areas.<sup>30</sup> An association of glyphosate with NHL was observed in another case-control study, but the estimate was based on only four exposed cases.<sup>31</sup> A recent study across a large region of Canada found an increased risk of NHL associated with glyphosate use that increased by the number of days used per year.<sup>4</sup> These Jew suggestive findings provide some impetus for further investigation into the potential health effects of glyphosate, even though one review concluded that the active ingredient is non-carcinogenic and non-genotoxic.<sup>30</sup>

Much attention in NHL research has focused on the herbicide 2,4-D as a potential risk factor, and several studies have observed positive associations with 2,4-D exposure." Whereas an indicated effect of 2,4-D exposure on NHL was reported in NCI's Nebraska and Kansas studies,\*" this analysis of the pooled data found no association with having ever used 2,4-D. The null association does not result from adjustment for other pesticides, missing data, or from the hierarchical regression modelling approach, but is rather due to pooling data from the Iowa and Minnesota study, in which no association of 2,4-D with NHL incidence was observed, with data from the Nebraska and Kansas studies. The literature on the relation between 2,4-D and NHL is not consistent.41 TI Some recent studies have reported excess. risk among

manufacturers<sup>11</sup> and farmers,<sup>8</sup> while others have not.<sup>31</sup> The study in Nebraska,<sup>4</sup> however, observed that NHL risk increased by number of days per year of 2,4-D use, which we were unable to duplicate in the pooled analysis because of lack of such data from the other two studies. It is possible that a more refined metric incorporating frequency of use better captures relevant exposure. Some recent studies may shed light on potential mechanisms of 2,4-D in relation to NHL. A study of 10 farmers who applied 2,4-D and MCPA observed a significant reduction of several immune parameters, including CD4, CD8, natural killer cells, and activated CD8 cells (expressing the surface antigen HLA-DR), and a reduction in lymphoproliferative response.<sup>44</sup> Furthermore, a study of professional 2,4-D applicators in Kansas observed an increase in the lymphocyte replication index following application.<sup>76</sup>

This pooled study of multiple agricultural pesticides provided an opportunity to estimate the effect of each specific pesticide and certain pesticide combinations on NHL incidence, adjusted for the use of other pesticides. Overall, few pesticides and pesticide combinations were associated with increased NHL risk; this has several implications. First, it is consistent with results from bioassays where only a few of the pesticides tested have caused cancer in laboratory animals." Although epidemiological data on cancer risks from exposure to specific pesticides are scant, it also suggests that while some pesticides may present a cancer risk to humans, many, maybe even most, pesticides do not. Second, the fact that there were few associations suggests that the positive results we observed are not likely to be due to a systematic recall bias for pesticide exposures, or selection bias for the subgroup included in the analyses of multiple pesticides. Third, although some of the positive results could be due to chance, the hierarchical regression analysis placed some restriction on the variance of estimates, theoretically decreasing the chances of obtaining false positive results. On the other hand, it is possible that the assumptions for the hierarchical regression are too restrictive and that this has increased the number of false negatives.

Certain limitations of our data hinder the inferences we can make regarding specific pesticides in their association with NHL. Our exposure metric of having ever used a pesticide is rather crude, offering no distinctions based on use by the number of years or the number of days per year. Further exploration of observed associations by more refined exposure metrics is warranted. In addition, this analysis provides no information on the timing of pesticide use in relation to disease onset or in conjunction with the timing of other pesticides used. This has particular relevance in our analysis of "combined pesticide exposures", in which two pesticides may or may not have been used at the same time or even during the same year. Lastly, if a study subject had a missing value for any one of the 47 pesticides evaluated, that person was excluded from analyses, resulting in analyses on a limited subset (about 75%) of the pooled study population. Although we have no way to evaluate potential bias due to missing data, some assurances are provided by the fact that cases and controls were equally likely to be included in analyses, and that there were similarities between the entire group of study subjects and subjects included our analyses, in terms of NHL status in relation to demographic factors (table 2). If simultaneous analysis of multiple exposures is to become standard, statistical techniques to impute values for subjects with "don't know" or missing responses should be further developed in order to prevent biased results.

Despite limitations of our study, certain inferences are possible. Our results indicate increased NHL incidence by number of pesticides used, only for the subgroup of "potentially carcinogenic" pesticides, suggesting that specific chemicals, not pesticides, insecticides, or herbicides, as groups, should be examined as potential risk factors for NHL. In addition, argument against an analysis approach focused on classes or groups of pesticide is provided by the fact that our prior covariates of pesticide classes and groups in the hierarchical regression model were not important predictors of the magnitude of observed pesticide effects. A chemical specific approach to evaluating pesticides as risk factors for NHL should facilitate interpretation of epidemiological studies for regulatory purposes. However, the importance of additionally considering multiple correlated exposures is clear.

### APPENDIX

Table A1 shows the pesticide combinations considered in analyses of joint and individual exposures.

Insecticides	Insecticide and herbicide	Herbicides
DDT and chlordane DDT and lindane DDT and malathion DDT and fly, lice, or tick spray DDT and aldrin Lindane and malathion Lindane and aldrin Malathion and aldrin	Aldrin and alachlor Aldrin and alrazine Aldrin and alrazine Aldrin and 2,4-D Aldrin and rifluralin Carbofuran and alachlor Carbofuran and alachlor Carbofuran and 2,4-D DDT and alachlor DDT and alachlor DDT and alrazine DDT and alrazine DDT and trifluralin Diazino and alrazine Fly, lice, or tick spray and alachlor Fly, lice, or tick spray and trifluralin Lindane and alachlor Lindane and alachlor Lindane and z,4-D Lindane and trifluralin Malothion and alachlor Malothion and alachlor	Alachlor and atrazine Alachlor and chloramben Alachlor and cyanazine Alachlor and cyanazine Alachlor and 2.4-D Alachlor and dicamba Alachlor and trifluralin Atrazine and glyphosate Atrazine and dicamba Atrazine and dicamba Atrazine and dicamba Atrazine and dicamba Atrazine and trifluralin Cyanazine and 2,4-D Cyanazine and 2,4-D Cyanazine and 1rifluralin 2,4-D and trifluralin

# 

### Authors' affiliations

A J De Roos, S H Zahm, K P Cantor, A Blair, Division of Cancer Epidemiology and Genetics, National Concer Institute, USA D D Weisenburger, University of Nebraska Medical Center, Omaha, NE, USA

F F Holmes, Kansas University Medical Center, Kansas City, KS, USA L F Burmeister, University of Iowa Callege of Medicine, Iowa City, IA, USA

#### REFERENCES

- Blair A, Dasemeci M, Heineman EF. Cancer and other causes of death among male and female farmers from twenty-three states. Am J Ind Med 1993.23.729-42.
- a Blair A, Zahm SH. Agricultural exposures and concer. Environ Health Perspect 1995;103(suppl 8):205-8
- Keller-Byrne JE, Khuder SA, Schaub EA, et al. A meta-analysis of 3 non-Hodgkin's lymphoma among farmers in the central United States. Am J Ind Med 1997 31:442–4.
   4 Khuder SA, Schaub EA, Keller Byrne JE. Meta-analyses of non-Hodgkin's
- lymphoina and farming. Scand J Work Environ Health 1998;24:255–61.

- 1998;24:255-61.
  Zahm SH, Weisenburger DD, Bobbitt PA, et al. A case-control study of non-Hodgkin's lymphoma and the herbicide 2,4-dichlorophenoxyacetic acid (2,4-D) in eastern Nebraska. Epidemiology 1990;1:349-56.
  Hardell L, Eriksson M, Lenner P, et al. Malignant lymphoma and exposure to chemicals, especially organic solvents, chloraphenols and phenoxy acids, a case-control study. Br J Cancer 1981;43:169-76.
  Hoar SK, Blair A, Holmes FF, et al. Agricultural herbicide use and risk of lymphoma and soft-lissue sarcoma. JAMA, 1986;256:1141-7.
  McDuffie HH, Pohwa P, McLaughlin JR, et al. Non-Hodgkin's lymphoma and specific pesticide exposure in men. cross-Canada study of nesticides and health. Concer. Exidemiol Biomarkera Prev. posticides and health. Cancer Epidemial Biomarkers Prev 2001;10:1155-63.
- 9 Woods JS, Polissar L, Severson RK, et al. Soft tissue sarcoma and non-Hodgkin's lymphoma in relation to phenoxyherbicide and chlorinated phenol exposure in western Washington. J Nall Cancer Inst 1987;**78**:899–910.
- 10 Wigle DT, Semenciw RM, Wilkins K, et al. Mortality study of Canadian male form operators: non-Hodgkin's lymphoma mortality and agricultural practices in Saskatchewan. J Natl Cancer Inst 1990;82:575-82
- Cantor KP, Blair A, Everett G, et al. Pesticides and other agricultural risk factors for non-Hodgkin's lymphoma among men in Iowa and Minnesola. Cancer Res 1992;52:2447-55
- 12 Waddell BL, John SH, Baris D, et al. Agricultural use of organophasphate pesticides and the risk of non-Hodgkin's lymphoma among male farmers (United States). Cancer Causes Control 2001:12:509-17
- 13 Zheng T, Zahm SH, Cantor KP, et al. Agricultural exposure to carbamate pesticides and risk of non-Hodgkin lymphoma. J Occup Environ Med 2001;43:641-9.
- 14 Schroeder JC, Olshan AF, Baric R, et al. Agricultural risk factors for I(14:18) subtypes of non-Hodgkin's lymphoma. Epidemiology 2001;12:701–9.
- 15 Greenland S. Hierarchical regression for epidemiologic analyses of
- multiple exposures. Environ Health Perspect 1994;102(suppl 8);33–9
   Witte JS, Greenland S, Haile RW, et al. Hierarchical regression analysis applied to a study of multiple dietary exposures and breast cancer. Epidemiology 1994;5:612–21.
   Steenland K, Bray I, Greenland S, et al. Empirical Bayes adjustments for
- multiple results in hypothesis generating or surveillance studies. Cancer Epidemial Biamarkers Prev 2000;9:875–903.
- Baris D, Zahm SH, Contor KP, et al. Agricultural use of DDT and risk of non-Hodgkin's lymphoma: pooled analysis of three case-control studies in the United States. Occup Environ Med 1998;55:522–7.
   Blair A, Cantor KP, Zahm SH. Non-Hodgkin's lymphoma and agricultural use of the insecticide lindane. Am J Ind Med 1998;33:82–7.
- 20 Hoar Zahm SK, Weisenburger DD, Contor KP, et al. Role of the
- herbicide atrazine in the development of non-Hodgkin's lymphama. Scand J Work Environ Health 1993;**19**:108–14. 21
- Greenland S. Introduction to regression models. In: Rolhman K, Greenland S. eds. Modern epidemiology. Philadelphia: Lippincoll-Raven-Publishers, 1998;359–99.
- 22 Greenland S. Principles of multilevel modelling. Int J Epidemial 2000;29:158-67
- Wite JS, Greenland S, Kim LL, et al. Multilevel modeling in epidemiology with GUMMIX. Epidemiology 2000;11:584–8.
   Greenland S, Rothman KJ. Concepts of interaction. In: Rothman K, Greenland S, eds. Modern epidemiology. Philadelphia, Lippincott-Raven public and page 100.
- Publishers, 1998;329-42.
   Blair A, Zahm SH, Pearce NE, et al. Clues to concer etiology from studies of formers. Scand J Work Environ Health 1992;18:209-15.

- Devesa SS, Fears T. Non-Hodgkin's lymphoma time trends. United States: and international data. Cancer Res 1992;52:5432s–40s
   Hartge P, Devesa SS. Quantification of the impact of known risk factors
- on lime trends in non-Hodgkin's lymphoma incidence. Cancer Res
- Statistics of the second second
- non-Hodgkin's lymphoma. Semin Hematol 1993;30:286-96
- 30 Wilkinson CF. Introduction and overview. In: Baker SR, Wilkinson CF, eds. The effect of pesticides on human health. Princeton, NJ: Princeton Scientific Publishing Co. Inc., 1990:5–33.
  31 Zahm SH, Blair A. Pesticides and non-Hodgkin's lymphoma. Cancer Res.
- 992:52 54855-85
- Zohm SH, Ward MH, Blair A. Pesticides and concer. Occup Med 1997;12:269-89
- Figgs LW, Holland NT, Rothmonn N, et al. Increased lymphocyte replicative index following 2,4-dichlorophenoxyacetic acid herbicide exposure. Cancer Causes Control 2000;11:373–80.
   Nanni O, Amadori D, Lugaresi C, et al. Chronic lymphocytic leukaemias and non-Hodgkin's lymphomas by histological type in farming-animal breeding workers: a population case control study based on a priori mereumpolities. Over Environ Med 1900;52:552. exposure matrices, Occup Environ Med 1996;53:652-7
- 35 Lieberman AD, Craven MR, Lewis HA, et al. Genotoxicity from domestic use of organophosphate pesticides. J Occup Environ Med 1998;40:954–7.
- 36 Vial T, Nicolas B, Descotes J. Clinical immunotoxicity of pesticides. Toxical Environ Health 1990;48:215-29
- 37 Vos JG, Krajne El. Immunotoxicity of pesticides. Dev Taxicol Environ Sci 1983:11:229-40.
- 38 Esa AH, Warr GA, Newcombe DS. Immunotaxicity of organophaspharus compounds. Modulation of cell-mediated Immune responses by inhibition of monocyte accessory functions. Clim Immunol Immunopathol 1988;49:41–52.
- 39 Lee TP, Moscati R, Park BH. Effects of pesticides on human leukocyte functions. Res Commun Chem Pathal Pharmacol 1979,23:597-609.
- 40 Hermanawicz A, Kossman S. Neutrophil function and infectious disease in workers occupationally exposed to phosphoorganic pesticides; role of mononuclear-derived chemotactic factor for neutrophils. Clin Immunol Immunopathal 1984,33:13-22.
- 41 Casale GP, Cohen SD, DiCapua RA. The effects of organophosphate-induced cholinergic stimulation on the antibady response to sheep erythracytes in inbred mice. Taxical Appl Pharmacol 1983;68:198-205.
- Newcombe DS, Immune surveillance, organophasphorus exposure, and lymphomagenesis, Lancet 1992;339:539–41
   McConnachie PR, Zaholsky AC, Immune alterations in humans exposed to the termilicide technical chlordane. Arch Environ Health 1992;47:295-301
- Hardell L. Uljegren G, Lindstrom G, et al. Polychlorinated biphenyls, chlordanes, and the etiology of non-Hodgkin's lymphoma. Epidemiology 1997:8:689
- 45 Cantor KP, Strickland PT, Brock JW, et al. Risk of Non-Hodgkin's lymphoma and prediagnostic serum organochlorines: ss-hexachlorocyclohexane, chlordane/heptachlor-related compounds, dieldrin, and hexachlorabenzene. Environ Health Perspect 2003;111:179-84
- 46 Nigg HNWCF, Beier RC, Corter O, et al. Exposure to pesticides. In: Baker SR, Wilkinson CF, eds. The effect of pesticides on human health. Princeton, NJ: Princeton Scientific Publishing Co. Inc., 1990;35–130.
- Sathiakumar N, Delzell E, Cole P, Mortality among workers at two trazine herbicide manufacturing plants. Am J Ind Med 1996:29:143-51
- IARC. Atrazine . IARC Monagr Eval Carcinog Risks Hum 1999;73:59-113.
- 49 Hooghe RJ, Devos S, Hooghe-Peters EL. Effects of selected herbicides on cytokine production in vitro. Life 5ei 2000;66:2519–25.
   50 Williams GM, Kroes R, Munro IC. Safety evaluation and risk assessment of the herbicide Roundup and its active ingredient, glyphosate, for humans. Regul Toxicol Pharmacol 2000;31:117–65.
- Hardell L, Eriksson M. A case-control study of non-Hadgkin lymphoma and exposure to pesticides. Cancer 1999;85:1353-40.
  Dich J, Zahm SH, Hanberg A, et al. Pesticides and cancer. Cancer Causes Control 1997;8:420-43.
  Burns CJ, Beard KK, Cartmill JB. Martality in chemical workers
- potentially exposed to 2.4. dichlarophenoisyacetic acid (2.4.D) 1945–94. an update. Occup Environ Med 2001;58:24–30.
- Faustini A, Settimi L, Pacifici R, et al. Immunological changes among
- Farmers exposed to phenoxy herbicides: preliminary observations. Occup Environ Med 1996;53:S83–5.
  55 Blair A, Axelson O, Franklin C, et al. Carcinogenic effects of pesticides. In: Baker SR, Wilkinson CF, eds. The effect of pesticides on human health. Princeton, NJ: Princeton Scientific Publishing Co. Inc., 1990:201-60



Int. J. Cancer: 123, 1657-1663 (2008) © 2008 Wiley-Liss, Inc.

# Pesticide exposure as risk factor for non-Hodgkin lymphoma including histopathological subgroup analysis

### Mikael Eriksson1", Lennart Hardell<sup>2</sup>, Michael Carlberg<sup>2</sup> and Mans Akerman<sup>3</sup>

<sup>1</sup>Department of Oncology, University Hospital, Lund, Sweden <sup>2</sup>Department of Oncology, University Hospital, Orehro, Sweden <sup>3</sup>Department of Pathology, University Hospital, Lund, Sweden

We report a population based case-control study of exposure to pesticides as risk factor for non-Hodgkin lymphoma (NHL). Male and female subjects aged 18-74 years living in Sweden were included during December 1, 1999, to April 30, 2002. Controls were selected from the national population registry. Exposure to different agents was assessed by questionnaire. In total 910 (91%) cases and 1016 (92%) controls participated. Exposure to herbicides gave odds ratio (OR) 1.72, 95% confidence interval (CI) 1.18-2.51. Regarding phenoxyacetic acids highest risk was calculated for MCPA: OR 2.81, 95% CI 1.27-6.22, all these cases had a latency period >10 years. Exposure to glyphosate gave OR 2.02, 95% CI 1.10-3.71 and with >10 years latency period OR 2.26, 95% CI 1.10-4.40. Insecticides overall gave OR 1.28, 95% CI 0.96-1.72 and impregnating agents OR 1.57, 95% CI 1.07-2.30. Results are also presented for different entities of NHL. In conclusion our study confirmed an association between exposure to phenoxyacetic acids and NHL and the association with glyphosate was considerably strengthened. © 2008 Wiley-Liss, Inc.

Key words: phenoxyacetic acids; MCPA; glyphosate; insecticides; impreganting agents; non-Hodgkin lymphoma


Non-Hodgkin lymphoma (NHL) is a heterogeneous group of lymphoid malignancies, where new classification systems based on immunolistochemistry, cytogenetics and evolving knowledge in clinical presentation and course has lead to modern classification systems.<sup>1</sup> Today, it is therefore more adequate to discuss NHL as many different diseases, which share some features but also differ in several aspects.

Interest in the etiology of NHL has been strengthened by an observed substantial increase in the incidence of the disease from the 1960's to the 1980's as reported from most countries with reliable cancer registries. However, this increase has clearly leveled off in many countries since the early 1990's, *i.e.*, in Sweden, Denmark and the USA.<sup>2</sup> The established risk factors for development of NHL include different immunosuppressive states, *e.g.*, human immunodeficiency virus (HIV), autoimmune diseases as Sjögren's syndrome and systemic lupus erythematosus (SLE), immunodepressants used after organ transplantation and some inherited conditions, for review see *e.g.*, Ref. 3. However, these causes may only explain a minority of cases, with a possible exception for HIV-related increases among younger persons in certain areas.<sup>4</sup>

It has been shown that Epstein-Barr virus (EBV) plays an essential role in the pathogenesis of lymphomas after organ transplantation.<sup>5</sup> A relation between lymphoma and elevated EBV-titers has been reported in a cohort.<sup>6</sup> Normally, EBV-production is held back by active cellular and humoral immune mechanisms. In immunodeficiency states this balance is disrupted and EBV-infected B-cells begin to proliferate,<sup>2</sup>

During the last decades, research on the etiology of NHL has been directed towards other potential causes such as pesticides, which may explain the impressive increase in the incidence. Today, it is also reasonable to consider the leveling off in incidence as a probable consequence of a reduced carcinogenic influence related to NHL. Furthermore, our emerging knowledge concerning the spectrum of NHL subgroups makes it reasonable to investigate causative agents for these different types of disease.

In 1981, we published results from a case-control study from Sweden, indicating statistically significant increased odds ratios



for NHL and Hodgkin lymphoma (HL) in persons who had been exposed to phenoxyacetic herbicides or impregnating chlorophenols.<sup>8</sup> Our study was initiated by a case report.<sup>9</sup> Some of these chemicals were contaminated by dioxins, of which 2,3,7,8-tetrachlorodibenzo-*p*-dioxin (TCDD) has been recognised as a complete carcinogen by IARC.<sup>10</sup> Furthermore, these and several other related chemicals are immunotoxic.<sup>11-15</sup> Our results have been confirmed in some other studies, regarding phenoxyacetic herbicides from *e.g.*, Kansas<sup>16</sup> and Nebraska.<sup>17</sup>

Furthermore, in 1999 we reported a new case-control study performed to evaluate more recent exposure to pesticides and other chemicals, and we could thereby confirm our earlier findings regarding a relation with phenoxyacetic herbicides that was related to latency period.<sup>18</sup>

In that study, however, some newer compounds that are widely used today, such as the herbicide glyphosate, were still not very common. During the 1970's certain chemicals, e.g., the phenoxy herbicide 2,4,5-trichlorophenoxyacetic acid (2,4,5-T), chlorophenols, and the insecticide dichlorodiphenyltrichloroethane (DDT), were prohibited due to health concerns. Later also the phenoxy herbicide 2,4-dichlorophenoxyacetic acid (2,4-D) was banned in Sweden. Reporting of these agents is therefore nowadays much less likely. It is also probable that the risk pattern has been influenced by protective measures during the last decades.

To further evaluate the relation between exposure to pesticides and other chemicals, focusing also on newer types of compounds, we have performed a new case-control study in Sweden. In our study we have also evaluated exposures in relation to different histopathological subtypes according to the most recent classification.<sup>1</sup>

#### Material and methods

The study covered 4 out of 7 health service regions in Sweden, associated with the University Hospitals in Lund, Linköping, Örebro and Umeå, and was approved by the ethics committees. Data were collected during December 1, 1999, to April 30, 2002, which was the time period for diagnosis of the cases. Regarding recruitment of cases and controls collaboration was established with another research group, which at the same time performed a parallel study on NHL in Sweden and Denmark.

#### Cases

All consecutive patients aged 18-74 years with newly diagnosed NHL, identified through physicians treating lymphoma and through pathologists diagnosing the disease, were approached if their physician did not judge this as less appropriate by ethical rea-

Grant sponsor: FAS; Grant number: 2001-0224; Grant sponsors: Canceroch Allergifonden, Nyckelfonden, Örebro University Hospital Cancer Fund \*Correspondence to: Department of Oncology. University Hospital

SE-221 85 Lund, Sweden. E-mail: mikael.erikason@med.lu.æ Received 4 November 2007: Accepted after revision 20 February 2008

DOI 10.1002/ijc.23589 Published online 11 July 2008 in Wiley InterScience (www.interscience.

Published online 11 July 2008 in wiley interscience (www.interscience. wiley.com).

### 1658

ERIKSSON ET AL

sons. This was done regardless of whether the person had accepted in participate in the parallel study with which we collaborated in the recruitment procedure. If they accepted to participate they were included as potential cases, and went through the data assessment procedure described below. No cases were excluded because of specific conditions potentially associated with NHL, but no cases with e.g., HIV or postransplantation NHL occurred. All the diagnostic pathological specimens were scrutinised by 1 out of 5 Swedish expert lymphoma reference pathologists, if they had not been initially judged by one of these 5. About 70% of all included cases were reviewed, whereas the remaining had been previously classified by one of the reference pathologists. If there was a disagreement from the original report the sample was reviewed by a panel of these pathologists. Therefore, some potential cases could later be excluded if a NHL diagnosis was not verified, and in those occasions all collected exposure information was disregarded. The pathologists also subdivided all NHL cases according to the WHO classification." to enable etiological analyses also for the different diagnostic NHL entities. Since all lymphoma treating clinics and all lymphoma pathologists in the involved regions were covered by the study, it may well be regarded as population based. although the possibility of some individuals not reported through the case ascertainment system used.

#### Controls

From the population registry covering whole Sweden, randomly chosen controls living in the same health service regions as the cases were recruited during several occasions within the study period. The controls were frequency-matched in 10 years age and sex groups to mirror the age and sex distribution of the included cases, and to increase efficacy in the adjusted analyses. If they accepted to participate, they were included as controls.

#### Assessment of exposure

All subjects who accepted to participate received a comprehensive questionnaire, which was sent out shortly after the subjects had been telephone interviewed by the other research group we had collaboration with as stated earlier. Their interview, however, did not focus on work environment or chemical exposure, but rather dealt with other life style factors and diseases. Our questionnaire included a total work history with in depth questions regarding exposure to pesticides, organic solvents and several other chemicals. For all pesticides not only numbers of years and numbers of days per year, but also approximate length of exposure per day were questioned. Since most work with pesticides was performed in an individualized manner, no job-exposure matrix was judged to be applicable. Furthermore, the questionnaire also included questions on e.g., smoking habits, medications, leisure time activities and proximity from home to certain industrial installations, but data on these factors are not included in this article

Specially trained interviewers scrutinized the answers and collected additional exposure information by phone if important data were lacking, incomplete or unclear. These interviewers were blinded with regard to case/control status. All exposures during the same calendar year as the diagnosis and the year before were disregarded in the cases. Correspondingly, the year of enrolment and the year before were disregarded for the controls. As in our previous lymphoma studies we used a minimum criterion of one full day exposure to be categorized as exposed.<sup>8,18</sup>

#### Statistical methods

Unconditional logistic regression analysis (Stata/SE 8.2 for Windows; StataCorp, College Station, TX) was used to calculate tridds ratios (OR) and 95% confidence intervals (CI). Adjustment was made for age, sex and year of diagnosis (cases) or enrolment (controls). In the univariate analysis, different pesticides were analyzed separately and the unexposed category consisted of subjects that were unexposed to all included pesticides. When analyzing TABLE 1 - NON-HODORIN LYMPHOMA CASES DIVIDED ON HISTOPATHOLOGICAL SUBTYPES ACCORDING TO WHO CLASSIFICATION.

WHO diagnosis	Number of cases
B-cell lymphomas, total	819
Lymphocytic lymphoma/B-CLL (SLL/CLL)	195
Follicular, grade 1-III (FL)	165
Diffuse large B-cell lymphoma (DLBCL)	239
Other specified B-cell lymphoma	131
Unspecified B-cell lymphoma	89
T-cell lymphomas	53
Unspecified non-Hodgkin lymphoma	38
Total	910

subgroups of NHL all controls were used in the separate analyses. In the dose-response calculations made for agents with at least 20 exposed subjects, median number of days of exposure among controls was used as cut-off. Latency period calculations and multivariate analyses included agents with statistically significant increased OR, or with an OR > 1.50 and at least 10 exposed subjects.

#### Results.

In total, 1.163 cases were reported from the participating clinics. Of these, 46 could not participate because of medical conditions. 88 died before they could be interviewed. Since these were primarily excluded by the reporting physicians we had no information on e.g., final WHO categories on these cases. Three NHL cases were not diagnosed during the study period, 1 lived outside the study area and 30 were excluded not being NHL (HL 20, acute lymphoblastic leukaemia 1, other malignancy 7 and unclear diagnosis 2). Of the finally included 995 cases with NHL, 910 (91%) accepted to purticipate and answered the questionnaire. Of these, 819 were B-cell, 53 T-cell and 38 unspecified lymphomas, Table I.

Among the 1,108 initially enrolled controls 92 did not respond to the mail questionnaire, resulting in 1,016 (92%) controls to be included in the analyses.

The medium and median age in cases was 60 and 62 years, and in controls it was 58 and 60 years, respectively. Of the cases, 534 were males and 376 females, and of the controls the corresponding numbers were 592 and 424.

This report presents exposure data regarding different types of pesticides.

#### Herbicides

Exposure to herbicides gave for all NHL OR 1.72 (95% CI 1.18-2.51), Table II. Exposure to phenoxyacetic acids yielded OR 2.04 (95% CI 1.24-3.36). This group was further subdivided in 3 categories; (i) 4-chloro-2-methyl phenoxyacetic acid (MCPA), which is still on the market and not known to be contaminated by dioxins: (ii) 2,4,5-T and/or 2,4-D which often were used together and were potentially contaminated with different dioxin isomers; (iii) other types. MCPA seemed to give the most pronounced increase in OR. Exposure to other herbicides, regardless if they also had been exposed to phenoxyacetic acids or not, also gave a statistically significant OR 1.82 (95% CI 1.08-3.06). In this category the dominating agent was glyphosate, which was reported by 29 cases and 18 controls, which produced OR 2.02 (95% CI 1.10-3.71). If both phenoxyacetic acids and glyphosate were excluded, exposure to other herbicides (37 different agents reported, but no one by more than 6 subjects at most) gave a nonsignificant OR of 1,22 (95 % CI 0,63-2.39).

Dose-response analyses regarding herbicides in total and glyphosate yielded an increased OR in the higher exposed group, Table II. For phenoxyacetic acids, however, no such association was demonstrated.

Regarding phenoxy herbicides and glyphosate an analysis was made taken the latency period for exposure into account. For the latency period 1–10 years no exposed cases were found for MCPA and 2.4,5-T and/or 2.4-D. Regarding glyphosate OR 1.11 (95% CI 0.24–5.08) was obtained. Latency period >10 years yielded for MCPA OR 2.81 (95% CI 1.27–6.22), for 2,4,5-T and/or 2,4,-D OR 1.72 (95% CI 0.98–3.19), and for glyphosate OR 2.26 (95% CI 1.16–4.40).

When different NHL entities were analysed separately, the OR for the subtype small lymphocytic lymphoma/chronic lymphocytic leukaemia (SLL/CLL) was increased for both phenoxy herbicides and, especially, glyphosate, Table III. The entity diffuse large Bcell lymphoma (DLBCL) was significantly associated with exposure to phenoxyacetic acids, but not to other herbicides. On the other hand, the group follicular lymphoma was not clearly associated with phenoxyacetic acids, and only nonsignificantly with

TABLE II ~ EXPOSURE TO VARIOUS HERBICIDES

Agents	Cases/controls	OR	CI
Herbicides, total	74/51	1.72	1.18-2.51
<20 days	36/27	1.58	0.95-2.65
>20 days	38/24	1.87	1.10-3.18
Phenoxyacetic acids	47/26	2.04	1.24-3.36
<45 days	32/13	2.83	1.47-5.47
>45 days	15/13	1.27	0.59-2.70
MCPA	21/9	2.81	1.27-6.22
<32 days	15/5	3.76	1.35-10.5
>32 days	6/4	1.66	0.46-5.96
2,4,5-T and/or 2,4-D	33/21	1.61	0.87-2.97
<29 days	21/11	2.08	0.99-4.38
>29 days	12/10	1.33	0.57-3.13
Other	7/7	1.21	0.42-3.48
Herbicides except phenoxyacetic acids	38/26	1.82	1.08-3.06
<24 days	20/13	1.91	0.93-3.89
>24 days	18/13	1.73	0.84-3.60
Glyphosate	29/18	2.02	1.10-3.71
<10 days	12/9	1.69	0.70-4.07
>10 days	17/9	2.36	1.04-5.37
Other herbicides	18/18	1.22	0.63-2.39
<32 days	12/9	1.64	0.68-3.96
>32 days	6/9	0.80	0.28-2.29

Number of exposed cases/controls, odds ratios (OR) and 95% confidence intervals (CI). Agents with more than 20 exposed subjects were also divided in two groups based on median number of days among exposed controls. Adjustment was made for age, sex and year of diagnosis or enrolment. glyphosate. The category "other specified B-cell lymphoma" (e.g., mantle cell lymphoma, marginal zone lymphoma) was significantly associated with exposure to phenoxyacetic acids, and an increased risk was also indicated for glyphosate. T-cell lymphomas seemed to be associated with all types of herbicides, but no statistically significant ORs were found due to relatively few exposed subjects. The least numerous categories ("unspecified NHL") yielded high and statistically significant ORs for phenoxy herbicides and glyphosate.

#### Insecticides

In our study no overall increased OR was demonstrated for exposure to insecticides, OR 1.28 (95% CI 0.96–1.72), Table IV. The most reported insecticide DDT yielded OR 1.46 (95% CI 0.94–2.28). Increased risk was shown for mercurial seed dressing, OR 2.03 (95% CI 0.97–4.28).

In the dose-response analysis, OR 1.47 (95% Cl 0.99–2.16) was found for the high category of insecticide exposure, Table IV. Similar trends were found for DDT and mercurial seed dressing.

Different NHL entities were analysed separately, Table V. Hereby, certain exposures seemed to be associated with subtypes of NHL. Thus, the group follicular lymphoma was associated with DDT, OR 2.14 (95% CI 1.05–4.40) and mercurial seed dressing, OR 3.61 (95% CI 1.20–10.9). Furthermore, exposure to DDT increased the risk also for T-cell lymphoma, OR 2.88 (95% CI 1.05–7.95).

#### Fungicides and rodenticides

Exposure to fungicides was not a risk factor in our study, neither in total, OR 1,11 (95% CI 0.56–2.23), Table IV, nor for different subtypes of NHL, Table VI. Furthermore, there were no single substances among 24 reported that significantly differed between cases and controls. Also for rodenticides no increased risk was found, Table IV.

#### Impregnating agents

Exposure to impregnating agents yielded a statistically significant OR 1.57 (95% CI 1.07-2.30), Table IV. In a dose-response calculation OR increased further in the high exposure group. Creosote showed a statistically significant OR for high exposure, OR 3.33 (95% CI 1.20-9.27).

Table VI presents results for different NHL entities. An increased risk for SLL/CLL was associated with exposure to impregnating agents in total, and most pronounced for creosote,

TABLE III - EXPOSURE TO VARIOUS HERBICIDES DIVIDED ACCORDING TO DIFFERENT LYMPHOMA ENTITIES

Lymphoma entities	Herbicides, total	Phenoxyacetic acids (ph)	MCPA	2.4.5-T and/or 2.4-D	Herbicides except ph	Giyphosate	Other
B-cell lymphomas, total $(n = 819)$	1.68 1.14-2.48	1.99 1.20-3.32	2.59 1.14-5.91	1.69 0.94-3.01	1.72 1.003–2.94	1.87	1.14 0.57-2.31
Lymphocytic lymphoma/B-CLL (n = 195) (SLL/CLL)	2.27 1.28-4.01	2.11 0.995-4.47	2.57 0.74-8.97	1.93 0.85-4.41	2,56 1.17-5.60	3,35 1,42–7,89	1.39 0.45-4.31
Follicular, grade J–III (n = 165) (FL)	1.78 0.88-3.59	1.26 0.42-3.75	-1	1.21 0.35-4.22	2.32 0.96-5.60	1.89 0.62-5.79	1.48 0.42-5.23
Diffuse large B-cell lymphoma (n = 239) (DLBCL)	1.44 0.81–2.59	2.16 1.08–4.33	3.94 1.48–10.5	1.65 0.71-3.82	1.20 0.51–2.83	1.22 0.44–3.35	1.00 0.33–3.03
Other specified B-cell lymphoma (n = 131)	1.62 0.82-3.19	2,60 1,20-5,64	3,20 0.95-10.7	2.21 0.90-5.44	1.38 0.51-3.73	1.63 0.53-4.96	1.15
Unspecified B-cell lymphoma (n = 89)	1.09	1.14 0.33-3.95	1.35	0.88 0.20-3.92	1.52 0.44-5.27	1.47 0.33-6.61	0.71 0.09-5.53
T-cell lymphomas $(n = 53)$	1.64 0.55-4.90	1.62 0.36-7.25	2.40 0.29-20.0	1.02 0.13-7.95	1.57 0.35-6.99	2.29 0.51-10.4	2.24 0.49-10.3
Unspecified non-Hodgkin lymphoma (n = 38)	2.86 1.001-8.18	3.75 1.16–12.1	9.31 2.11-41.2	3.21 0.85-12.1	5.29 1.60–17.5	5.63 1.44–22.0	1.88 0.23–15.4

Odds ratios (OR) and 95% confidence intervals (CI). Adjustment was made for age, sex and year of diagnosis or enrolment. No exposed cases 1659

1660

ERIKSSON LT AL.

OR 2.91 (95% CI 1.01-8.33). Regarding follicular lymphomas and DLBCL, increased risks were also noted after creosote exposure, and for the latter subtype this was also the case for all impregnating agents together. T-cell lymphomas were also associated with impregnating agents, and it seemed to be specifically chlorophenols. In the group of patients whose lymphomas were not possible to classify histopathologically, increased risks were indicated for all types of impregnating agents.

TABLE IV - EXPOSURE	TO	VARIOUS	OTHER:	PESTICIDES
---------------------	----	---------	--------	------------

Agonts	Cases/controls	OR	C1
Insecticides, total	112/101	1.28	0.96-1.72
<40 days	44/51	1.03	0.68 - 1.57
>40 days	65/50	1.47	0.99-2.16
DDT	50/37	1.46	0.94-2.28
<37 days	20/19	1.17	0.62-2.22
>37 days	30/18	1.76	0.97-3.20
Mercurial seed dressing	21/11	2,03	0.97-4.28
$\leq 12 \text{ days}$	7/6	1.27	0.42-3.83
>12 days	14/5	2.93	1.04-8.25
Pyretrine	15/10	1.74	0.78-3.91
<25 days	8/5	1.86	0.60-5.75
>25 days	6/5	1,36	0.41-4.51
Permetrine	9/9	1.23	0.48 - 3.14
Other insecticides	28/26	1.25	0.72-2.16
<33 days	9/14	0.79	0.34-1.85
>33 days	18/12	1.67	0.79-3.51
Fungicides	16/18	1.11	0.56-2.23
≤37 days	9/9	1.29	0.51-3.31
>37 days	7/9	0.94	0.35-2.57
Impregnating agents	70/51	1.57	1.07-2.30
<45 days	27/25	1.23	0.71-2.16
>45 days	43/24	2.04	1.21-3.42
Chlorophenols	40/36	1.24	0.77 - 1.98
$\leq$ 33 days	23/18	1.46	0.78 - 2.74
>33 days	17/17	1.08	0.54-2.15
Arsenic	7/5	1.63	0.51-5.20
Creosote	19/10	2.10	0.96-4.58
≤39 days	4/5	0.87	0.23-3.29
>39 days	15/5	3.33	1.20-9.27
Tar	8/5	1.84	0.59-5.69
Other impregnating agents	27/20	1.55	0.85-2.81
≤7 days	4/10	0.44	0.14-1.42
>7 days	22/10	2.55	1.19-5.47
Rodenticides	5/4	1.67	0.44-6.29

Number of exposed cases/controls, odds ratios (OR) and 95% confidence intervals (CI). Agents with more than 20 exposed subjects were also divided in two groups based on median number of days among exposed controls. In some subjects, number of days was not known (excluded in dose-response calculations). Adjustment was made for age, sex and year of diagnosis or enrolment.

#### Multivariate analysis

Since mixed exposure to several pesticides was more a rule than an exception, and all single agents were analyzed withour adjusting for other exposure, a multivariate analysis was made to elucidate the relative importance of different pesticides. Criteria for agents to be included in this analysis are defined in Statistical Methods above. As seen in Table VII increased ORs were found but in general lower than in the univariate analysis.

#### Discussion

This was a population based case-control study on NHL, which is a strength of the investigation. Only living cases and controls were included, which was of advantage in comparison with interviewing next-of-kins. The study covered all new cases of NHL during a specified time. Pathologists in Sweden that were experts in lymphoma diagnosis confirmed all diagnoses. Thus, a main advantage compared with the earlier studies was the possibility to study the different NHL entities, classified according to the recently developed WHO classification system. The histopathological subgroups may well be regarded as separate in etiology and pathogenesis, as well as they are known to be different regarding course, prognosis and best treatment.

The frequency matching on age groups, gender and health service regions increased the efficacy of the study and ensured exposure conditions for the controls representative for the population in the included geographical areas. We achieved a high response rate among cases and controls, which is another advantage. A motivating introduction letter that was sent out with the questionnaire and with reminders if needed may explain this.

Exposures were assessed by questionnaires with information supplemented over the phone. Thereby use of different pesticides could be checked by information in *e.g.*, receipts and bookkeeping. However, no registries exist in Sweden on such individual use, which is a weakness in the assessment of exposure. Exposure to pesticides may be difficult to assess, and some misclassification regarding quantity of exposure has probably occurred, but such misclassification would most probably be nondependent of case/ control status, and therefore only weaken any true risks. Use of protective equipment was not asked for which might have been a disadvantage of the study. However, such use would dilute the exposure and thus bias the result towards unity.

We have earlier published the results from 2 Swedish case-control studies on lymphomas, the first one on NHL and HL<sup>8,19</sup> and later on NHL.<sup>18</sup> These studies showed an increased risk for lymphomas as a result of exposure to herbicides belonging to the class phenoxyacetic acids. In the first study we also found correlation with chlorophenols and organic solvents. Several other studies,

Lymphoma entities	Insecticides, total	DDT	Mercurial seed dressing	Pyretrine	Other
B-cell lymphomas, total $(n = 819)$	1.19 0.88-1.61	1.32	1.81 0.84-3.93	1.68	1.08
Lymphocytic lymphoma/B-CLL ( $n = 195$ ) (SLL/CLL)	1,46 0,91-2,35	1,39 0,69-2,83	0.75 0.16-3.47	2.40	1.57
Follicular, grade I–III ( $n = 165$ ) (FL)	1.37 0.79-2.38	2.14 1.05-4.40	3.61 1.20-10.9	2.60 0.79-8.51	0.28
Diffuse large B-cell lymphoma $(n = 239)$ (DLBCL)	1.23 0.78-1.93	1.24 0.61-2.49	2.20 0.79-6.12	1.25	1.31 0.58-2.97
Other specified B-cell lymphoma ( $n = 131$ )	1.32 0.77-2.27	1.33 0.57-3.10	2.39 0.73-7.81	1.49 0.32-6.94	1.42 0.53-3.80
Unspecified B-cell lymphoma ( $n = 89$ )	0.42 0.15-1.18	0.23 0.03-1.75	-1-5	3	0.42
T-cell lymphomas $(n = 53)$	1.61 0.72-3.60	2.88	2.08 0.25-17.1	2.20	1,59 0.36-7.02
Unspecified non-Hodgkin lymphoma ( $n = 38$ )	1.91 0.79-4.62	2.39	5.43 1.34-22.0	3.14 0.37-26.3	4.70

TABLE V - EXPOSURE TO VARIOUS INSECTICIDES DIVIDED ACCORDING TO DIFFERENT LYMPHOMA ENTITIES.

Odds ratios (OR) and 95% confidence intervals (CI). Adjustment was made for age, sex and year of diagnosis or enrolment. No exposed cases,

Lýmphoma entíties	Fungicides	Impregnating agents, total	Chlorophenols	Creosote	Other
B-cell lymphomas, total ( $n \approx 819$ )	1.01	1.41 0.95-2.11	1.12 0.69-1.84	2.09	1.51 0.82-2.78
Lymphocytic lymphoma/B-CLL ( $n = 105$ )	1.33	1.71 0.94-3.11	1.35 0.64-2.85	2.91	2.23 0.97-5.13
Follicular, grade I–III ( $n = 165$ )		1.49 0.70-3.19	0.91 0.31-2.66	2.56	1.80
Diffuse large B-cell lymphoma ( $n = 239$ )	1.26	1.70	1.40 0.70-2.78	1.75	1.51 0.62-3.67
Other specified B-cell lymphoma $(n = 131)$	1.56	1.24 0.58-2.63	0.95	2.58 0.78-8.55	1.09 0.31-3.78
Unspecified B-cell lymphoma $(n = 89)$	- Invertige	0.41 0.10-1.75	0.54 0.12-2.32	ana Tana	0.54
T-cell lymphomas $(n = 53)$	1.10	3,26	2.39 0.78-7.28	2	2.07
Unspecified non-Hodgkin lymphoma $(n = 38)$	3.73 0.77-18.0	2.52 0.88-7.19	2.02 0.56-7.31	4.94 0.97-25.2	1.40 0.17-11.2

PESTICIDE EXPOSURE AS RISK FACTOR FOR NON-HODGKIN LYMPHOMA

Odds ratios (OR) and 95% confidence intervals (C1) Adjustment was made for age, sex, and year of diagnosis or enrolment. No exposed cases.

TABLE VII - MULTIVARIATE	ANAL YSES	INCLUDING	AGENTS	ACCORDING
TO SPECE	FIED CRUE	RIA. SEE TES	CT	

Agent	L	nivariate	Multivariate		
- Contraction -	DR	CI	GR.	C)	
MCPA	2.81	1.27-6.22	1.88	0.77-4.63	
2,4,5-T and/or 2,4-D	1.61	0.87-2.97	1.24	0.68-2.26	
Glyphosate	2.02	1.10-3.71	1.51	0.77-2.94	
Mercurial seed dressing.	2.03	0.97-4.28	1.58	0.74-3.40	
Arsenic	1.63	0.51-5.20	1.17	0.34-4.02	
Creosote	2.10	0.96-4.58	1.70	0.73-3.98	
Tar	1.84	0,59-5.69	1.39	0.43-4.48	

Odds ratios (OR) and 95% confidence intervals (CI). Adjustment was made for age, sex and year of diagnosis or enrolment.

hut not all, from different research groups have supported our results, as reviewed, <sup>20</sup> and also confirmed later, e.g., Ref. 21.

Furthermore, other groups have demonstrated associations between NHL and other classes of pesticides, especially different types of insecticides, e.g., organophosphates,<sup>22</sup> carbamate,<sup>25</sup> lindane<sup>24</sup> and chlordane,<sup>25</sup> but also other groups of herbicides as atrazine,<sup>26</sup> Some case-control studies have found associations between several classes of pesticides, e.g., Ref. 27 or merged groups of pesticides as in one recent study,<sup>28</sup> which demonstrate a significantly increased risk for NHL associated with exposure to "nonarsenic pesticides." These authors discuss the fact that several pesticides are chemically related and may exert their effects on humans through a similar mechanism of action, which may explain the wide range of pesticides that have been related to NHL over time in different countries and with different exposure conditions.

Several factors urged for a third Swedish study on the relation between pesticides, other chemicals and NHL, and the present study also used a somewhat changed methodology, which also may be of interest.

Thus, the use of phenoxyacetic herbicides, which earlier were dominating both as weed killers in agriculture and against hard wood in forestry, have substantially decreased during the last decades, 2.4.5-T, which was contaminated by TCDD, was prohibited in Sweden 1977, and 2.4-D was withdrawn from the market in 1990. MCPA, even if still used, has been largely substituted by other agents, among which glyphosate has been clearly dominating. This change of herbicide practice along with successively strengthened protection instructions has prompted our new study, reflecting also later years of exposure.

Furthermore, the changing trend of the incidence of NHL in many countries with reliable cancer registries, e.g., Sweden, with a substantial and steady increase during the 1960's through 1980's but a leveling off or even slight decrease after that, makes it important to find etiological factors contributing to this shift in trend. Chlorinated compounds in the environment, which have been regulated during the 1970's and 1980's, may at least partly explain this trend, as discussed by us.<sup>2</sup> Phenoxyacetic herbicides with potential contaminating dioxins are examples of such substances. However, the prohibition of common environmental pollutants as polychlorinated biphenyls (PCB) and the following decline in the environment is probably more important to explain the leveling off of the incidence.<sup>2</sup>

1661

In contrast to our 2 former case–control studies on NHL, this study included both genders and only consecutive living cases and living controls. In our earlier studies we have only studied male lymphoma cases, making the results of this study more representative for the whole population. To facilitate comparisons with our earlier results we also made additional analyses of herbicide exposure by gender. Only few women were exposed and separate analyses for both sexes still yielded an increased risk for NHL. Thus, in the total material herbicide exposure gave OR = 1.72, 95% CI 1.18-2.51 (n = 74 cases, 51 controls), whereas for men only OR = 1.71, 95% CI = 1.15-2.55 (n = 68 cases, 47 controls) and for women only OR = 1.82, 95% CI = 0.51-6.53 (n = 6 cases, 4 controls) were calculated.

In our study lymphocytic lymphoma/B-CLL was significantly associated with herbicides with highest OR for glyphosate but also creosote. Follicular lymphoma was significantly associated with DDT and mercurial seed dressing, diffuse large B-cell lymphoma with MCPA, and T-cell lymphoma with DDT and impregnating agents overall. Unspecified NHL was significantly associated with MCPA, glyphosate and mercurial seed dressing. It should be noted that several ORs were increased for herbicides; insecticides and impregnating agents but the calculations were hampered by low numbers of exposed cases and controls.

Our earlier results of exposure to phenoxyacetic herbicides as a risk factor for NHL were confirmed in our study. As in our previous lymphoma studies exposure to MCPA seemed to yield the highest OR among the different phenoxyacetic acids. This is of interest because MCPA is known not to be contaminated by dioxins, as 2.4-D and 2.4.5-T. At the same time MCPA is the only phenoxyacetic acid still in wider use in Sweden and many other countries.

Glyphosate is a broad-spectrum herbicide, which inhibits the formation of amino acids in plants.<sup>29</sup> The US Environmental Protection Agency<sup>30</sup> and the World Health Organization<sup>31</sup> have concluded that glyphosate is not mutagenic or carcinogenic. Since then, however, some experimental studies indicate genetoxic, hormonal and enzymatic effect in mammals, as reviewed.<sup>32</sup> Of particular interest is that glyphosate treatment of human lymphocytes in vitro resulted in increased sister chromatid exchanges.<sup>33</sup> chromosomal aberrations and oxidative stress.<sup>34,35</sup>

1662

ERIKSSON ET AL.

Glyphosate was associated with a statistically significant increased OR for lymphoma in our study, and the result was strengthened by a tendency to dose-response effect as shriwn in Table II. In our former study<sup>18</sup> very few subjects were exposed to glyphosate, but a nonsignificant OR of 2.3 was found. Furthermore, a meta-analysis combining that study with an investigation on hairy-cell leukaemia, a rare NHL variant, showed an OR for glyphosate of 3.04 (95% CI 1.08-8.52).36 Recent findings from other groups also associate glyphosate with different B-cell malignancies such as lymphomas and myeloma.

Glyphosate has succeeded MCPA as one of the most used herbicides in agriculture, and many individuals that used MCPA earlier are now also exposed to glyphosate. This probably explain, why the multivariate analysis does not show any significant ORs for these compounds.

Exposure to insecticides was associated with a slightly increased OR, Table IV. In some other studies on the relation hetween pesticides and NHL, insecticides seem to be of some importance as causative agents.<sup>27,37,38</sup> Especially, different organophosphates were indicated as risk factors in those studies, with a Canadian study<sup>37</sup> showing statistical significant ORs for malathion and diazinon. In our study, only few subjects were exposed to different organophosphates, but we found a nonsignificant OR of 2.81 (95% CI 0.54-14.7) for malathion based on 5 exposed cases and 2 controls, not shown in Table.

The organochlorine DDT has shown suggestive but rarely signifi-cant association with NHL in some studies. 579,38-40 Our study showed a moderately but not significant increased OR for exposure to DDT.

Fungicides were not associated with the risk for NHL in our study, but few subjects were exposed to a wide range of different agents. In some earlier studies increased risks have also been noted for this group of pesticides. 16,18

Exposure to impregnating agents produced a significant OR with a dose-response relation, Table IV. The highest risk was found for high exposure to creosote, which gave a significant OR. This finding was in contrast to our previous results on NHL,18 hut another Swedish study also found an association between creosote and NHL.<sup>41</sup> Chlorophenols have been the most common group of impregnating agents in Sweden, but were banned in 1977. In our first NHL study, reflecting exposures mainly during the time these substances were used, we found a strong association with NHL. As in the present study, however, no association was found in our second study on NHL.

In conclusion, this study, which mirrors pesticide exposure during later years than in our previous studies, confirmed results of an association between exposure to phenoxyacetic herbicides and NHL. Furthermore, our earlier indication of an association between glyphosate and NHL has been considerably strengthened.

#### Acknowledgements

Ms. Irene Larsson participated in the data collection and Mr. Matz Eriksson performed interviews. We thank ovtologist Ms. Edneia Tani and pathologists Dr. Christer Sundström, Dr. Göran Roos, Dr. Anna Porwit-MacDonald and Dr. Ake Ost for extensive review of the tomor material.

#### References

- Jaffe ES, Harris NL, Stein H, Vardiman JW, World Health Organiza-U. tion classification of tumours. Pathology and genetics Tumours of haematopoetic and lymphoid tissues. Lyon: IARC Press, 2001
- Hardell L. Eriksson M. Is the decline of the increasing incidence of non-Hodgkin lymphoma in Sweden and other countries a result of cancer preventive measures? Environ Health Perspect 2003;111: 3.1 1704-6.
- Hardell L, Axelson O. Environmental and occupational aspects on the 3. etiology of non-Hodgkin's lymphoma. Oncol Res 1998;10:1-5.
- Pluda JM, Venzon DJ, Tosato G, Lietzau J, Wyvill K, Nelson DL, 4. Jaffe ES, Karp JE, Broder S, Yarchoan R, Parameters affecting the de-velopment of non-Hodgkin's lymphoma in patients with severe human immunodeficiency virus infection receiving antiretroviral ther-apy 1 Clin Oncol 1993;11:1099–107.
- Patton DF, Wilkowski CW, Hanson CA, Shapiro R, Gajl-Peczalska KJ, Filipovich AH, McClain KL, Epstein-Bart virus-determined clon-5. ality in posttransplant lymphoproliferative disease. Transplantation 1990:49:1080-4.
- δ. Lehtinen T. Lumio J. Dillner J. Hakama M, Knekt P, Lehtinen M, Teppo L. Leinikki P. Increased risk of malignant lymphoma indicated by elevated Epstein-Barr virus antibodies—a prospective study. Cancer Causes Control 1993;4:187–93.
- Potter M. Pathogenetic mechanisms in B-cell non-Hodgkin's lympho-mas in humans. Cancer Res 1992;52:5522S-5528S.
- Handell L, Eriksson M, Lenner P, Lundgren E. Malignant lymphoma 8. and exposure to chemicals, especially organic solvents, chlorophenols and phenoxy acids: a case-control study. Br J Cancer 1981:43:169-76.
- Hantell L. Malignant lymphoma of histiocytic type and exposure to 9 phenoxyacetic acids or chlorophenois. Lancet 1979:1:55-6.
- International Agency for Research on Cancer. Polychlorinated dibenzo-para-dioxins. IARC Monogr Eval Carcinog Risks Hum 1997;69:333-343. 10.
- Vos JG. Moore JA, Zinkl JG. Effect of 2.3.7,8-tetrachlorodibenzo-p-41. dioxin on the immune system of laboratory animals. Environ Health Perspect 1973:5:149-62
- Exon JH, Talcou PA, Koller LD. Effect of lead, polychlorinated 12. biphenyls, and cyclophosphamide on rat natural killer cells, interleukin 2 and antibody synthesis. Fundam Appl Toxicol 1985;5:158-64
- 13
- Lu YC, We YC Clinical indings and immunological aboremalities in Yu-Cheng patients. Environ Health Perspect 1985;59:17–29. Kerkvliet NL Brauner JA. Mechanisms of 1,2,3,4,6,7,8-heptachlorodi-benzo-p-dioxin (HpCDD)-induced humoral immune suppression: evi-14. dence of primary defect in T-cell regulation. Toxicol Appl Pharmacol 1987:87:18-31.
- 15. Faustini A, Settimi L, Pacifici R, Fano V, Zuccaro P, Forastiere F. Immunological changes among farmers exposed to phenoxy,

herbicides: preliminary observations. Occup Environ Med 1996:53: 583-5

- Hoar SK, Blair A, Holmes FF, Boysen CD, Robel RJ, Houver R, Frammeni JF, Jr, Agricultural herbicide use and risk of lymphoma and soft-tissue sarcoma, JAMA 1986;256:1141-7. 16:
- Zahm SH, Weisenburger DD, Babbitt PA, Saal RC, Vaught JB, Can-tor KP, Blair A, A case-control study of non-Hodgkin's lymphoma and the herbicide 2,4-dichlorophenoxyacetic acid (2,4-D) in eastern 17 Nebraska. Epidemiology 1990;1:349-56.
- Hardell L. Eriksson M. A case-control study of non-Hodgkin lym-18. phoma and exposure to pesticides. Cancer 1999;85:1353-60.
- 19. Hardell L. Eriksson M. Degerman A. Exposure to phenoxyacetic acids, chlorophenols, or organic solvents in relation to histopathology, stage, and anatomical localization of non-Hodgkin's lymphoma, Canver Res 1994;54:2386-9,
- 20. Hardell L, Eriksson M, Axelson O, Flesch-Janys D, Epidemiological studies on cancer and exposure to dioxins and related compounds. In: Scheeter A. Gasiewicz T, eds. Dioxins and health. Hoboken, NJ: John Wiley & Sons, 2003, p 729-64
- Miligi L, Costantini AS, Veraldi A, Benvenuti A, Vineis P, Cancer 21. and pesticides: an overview and some results of the Italian multicenter case-control study on hematolymphopoietic malignancies. Ann N Y Acad Sci 2006;1075:366-77
- Waddell BL, Zahm SH, Baris D, Weisenburger DD, Holmes F, Bur-meister LF, Cantor KP, Blair A, Agricultural use of organophos-phate pesticides and the risk of non-Hodgkin's lymphoma among male farmers (United States), Cancer Causes Control 2001;12:509-22
- 23. Zheng T, Zahm SH, Cantor KP. Weisenburger DD, Zhang Y, Blair A. Agricultural exposure to carbamate pesticides and risk of non-Hodg-kin lymphoma. J Occup Environ Med 2001;43:641-9. Purdue MP, Hoppin JA, Blair A. Dosemeci M, Alavanja MC. Occupa-
- tinnal exposure to organochlorine insecticides and career incidence in the agricultural health study. Int J Cancer 2007;120:642-9.
- Colt JS, Davis S. Severson RK, Lynch CF. Cozen W, Camann D, Engels EA, Blair A, Hartge P. Residential insecticide use and risk of non-Hodgkin's lymphoma. Cancer Epidemiol Biomarkers Prev 2006;15:251-7.
- Rusiecki JA, De Roos A, Lee WJ. Dosemeci M. Lubin JH. Hoppin JA, Blair A, Alavanja MC. Cancer incidence among pesticide applicators exposed to atrazine in the Agricultural Health Study. J Natl Can-26cer Inst 2004:96:1375-82
- Fritschi L. Banke G, Hughes AM, Kncker A, Turner J, Vajdie CM, Grillich A, Milliken S, Kaldor J, Armstrong BK, Occupational expo-37. sure to pesticides and risk of non-Hodgkin's lymphoma. Am J Epidemiol 2005;162:849-57.

#### PESTICIDE EXPOSURE AS RISK FACTOR FOR NON-HODGKIN LYMPHOMA

- van Balen E, Font R, Cavalle N, Font L, Garcia-Villanueva M, Benavente Y, Brennan P, de Sanjose S. Exposure to non-arsenic pesticides is associated with lymphoma among farmers in Spain. Occup Environ Med 2006;63:663-8.
   Steinrucken HC, Amrhein N. The herbicide glyphosate is a potent in-
- Steinrucken HC, Amrhein N. The herbicide glyphosate is a potent inhibitor of 5-enolpyruvyl-shikimic acid-3-phosphate synthase. Biochem Biophys Res Commun 1980;94:1207–12.
- US EPA. U.S. Environmental Protection Agency Registration Eligibility Decision (RED) Glyphosate. EPA-R-93-014. Washington DC: US Environmental Protection Agency, 1993.
- World Health Organization. International programme on chemical safety. Glyphosate. Environmental health criteria 159. Geneva: WHO, 1994.
- De Roos AJ, Blair A, Rusiecki JA, Hoppin JA, Svec M, Dosemeci M, Sandler DP, Alavanja MC. Cancer incidence among glyphosateexposed pesticide applicators in the Agricultural Health Study. Environ Health Perspect 2005;113:49–54.
- Bolognesi C, Bonatti S, Degan P, Gallerani E, Peluso M, Rabboni R, Roggieri P, Abbondandolo A. Genotoxic activity of glyphosate and its technical formulation Roundup. J Agric Food Chem 1997;45:1957–62.
   Lioi MB, Scarfi MR, Santoro A, Barbieri R, Zeni O, Di Berardino D,
- Lioi MB, Scarfi MR, Santoro A, Barbieri R, Zeni O, Di Berardino D, Ursini MV. Genotoxicity and oxidative stress induced by pesticide exposure in bovine lymphocyte cultures in vitro. Mutat Res 1998; 403:13–20.
- Lioi MB, Scarfi MR, Santoro A, Barbieri R, Zeni O, Salvemini F, Di Berardino D, Ursini MV. Cytogenetic damage and induction of pro-

oxidant state in human lymphocytes exposed in vitro to gliphosate, vinclozolin, atrazine, and DPX-E9636. Environ Mol Mutagen 1998;32:39-46.

- Hardell L, Eriksson M, Nordstrom M. Exposure to pesticides as risk factor for non-Hodgkin's lymphoma and hairy cell leukemia: pooled analysis of two Swedish case-control studies. Leuk Lymphoma 2002; 43:1043–9.
- McDuffie HH, Pahwa P, McLaughlin JR, Spinelli JJ, Fincham S, Dosman JA, Robson D, Skinnider LF, Choi NW. Non-Hodgkin's lymphoma and specific pesticide exposures in men: cross-Canada study of pesticides and health. Cancer Epidemiol Biomarkers Prev 2001;10: 1155-63.
- De Roos AJ, Zahm SH, Cantor KP, Weisenburger DD, Holmes FF, Burmeister LF, Blair A. Integrative assessment of multiple pesticides as risk factors for non-Hodgkin's lymphoma among men. Occup Environ Med 2003;60:E11.
- Tatham L, Tolbert P, Kjeldsberg C. Occupational risk factors for subgroups of non-Hodgkin's lymphoma. Epidemiology 1997;8:551–8.
- Rothman N, Cantor KP, Blair A, Bush D, Brock JW, Helzlsouer K, Zahm SH, Needham LL, Pearson GR, Hoover RN, Comstock GW, Strickland PT. A nested case-control study of non-Hodgkin lymphoma and serum organochlorine residues. Lancet 1997;350:240–4.
- Persson B, Dahlander AM, Fredriksson M, Brage HN, Ohlson CG, Axelson O. Malignant lymphomas and occupational exposures. Br J Ind Med 1989;46:516-20.

1663

Workplace

# ORIGINAL ARTICLE

# Lymphoma risk and occupational exposure to pesticides: results of the Epilymph study

Pierluigi Cocco,<sup>1</sup> Giannina Satta,<sup>1</sup> Stefania Dubois,<sup>1</sup> Claudia Pili,<sup>1</sup> Michela Pilleri,<sup>1</sup> Mariagrazia Zucca,<sup>2</sup> Andrea Martine 't Mannetje,<sup>3</sup> Nikolaus Becker,<sup>4</sup> Yolanda Benavente,<sup>5</sup> Silvia de Sanjosé,<sup>5,13</sup> Lenka Foretova,<sup>6</sup> Anthony Staines,<sup>7</sup> Marc Maynadié,<sup>8</sup> Alexandra Nieters,<sup>9</sup> Paul Brennan,<sup>10</sup> Lucia Miligi,<sup>11</sup> Maria Grazia Ennas,<sup>2</sup> Paolo Boffetta<sup>12,14</sup>

For numbered affiliations see end of article

# Correspondence to

Professor Pierluigi Cocco, Department of Public Health, Occupational Health Section, University of Cagliari, Asse Didattica – Policlinico Universitario, SS 554, km 4,500, 09042 Monserratra (Cagliari), Italy; coccop@medicina.unica.it

Accepted 30 September 2012

EXHIB	IT	14-	32
WIT: 1	ell	a	
DATE:	9	122	In
Maureen	Polla	rd, RM	R

# ABSTRACT

**Objectives** We investigated the role of occupational exposure to specific groups of agrochemicals in the aetiology of lymphoma overall, B cell lymphoma and its most prevalent subtypes.

**Methods** In 1998–2003, 2348 incident lymphoma cases and 2462 controls were recruited to the EPILYMPH, case-control study in six European countries. A detailed occupational history was collected in cases and controls. Job modules were applied for farm work including specific questions on type of crop, farm size, pests being treated, type and schedule of pesticide use. In each study centre, industrial hygienists and occupational experts assessed exposure to specific groups of pesticides and individual compounds with the aid of agronomists. We calculated the OR and its 95% Cl associated with lymphoma and the most prevalent lymphoma subtypes with unconditional logistic regression, adjusting for age, gender, education and centre.

**Results** Risk of lymphoma overall, and B cell lymphoma was not elevated, and risk of chronic lymphocytic leukaemia (CLL) was elevated amongst those ever exposed to inorganic (OR=1.6, 95% Cl 1.0 to 2.5) and organic pesticides (OR=1.5, 95% Cl 1.0 to 2.1). CLL risk was highest amongst those ever exposed to organophosphates (OR=2.7, 95% Cl 1.2 to 6.0). Restricting the analysis to subjects most likely exposed, no association was observed between pesticide use and risk of B cell lymphoma.

**Conclusions** Our results provide limited support to the hypothesis of an increase in risk of specific lymphoma subtypes associated with exposure to pesticides.

## INTRODUCTION

Among hundreds of agents and groups of agents examined in 85 years of International Agency for Research on Cancer (IARC) Monographs (volumes 1–99)<sup>3</sup> pesticides account for two dozens; only a few of those are still in use worldwide, some are obsolete but still in use in developing countries, and most have been banned or abandoned for some decades. Only arsenic and arsenical pesticides are group 1 human carcinogens, while occupational exposure in the spraying and application of non-arsenical insecticides overall is included in group 2A, because of limited evidence from epidemiological studies. Group 2A also includes two

# What this paper adds

- Inconsistent opinions exist about the evidence linking occupational exposure to pesticides with lymphoma risk.
- The complex array of chemicals comprised in the pesticide definition and the heterogeneity of the pathological diagnoses included in the lymphoma or non-Hodgkin's lymphoma definitions might contribute to the controversy.
- We used the WHO classification of lymphoma to identify specific lymphoma entities, and state of the art retrospective exposure assessment for occupational exposure to chemical classes of pesticides and specific agrochemicals in a population-based case-control study.
- Our results provide limited evidence of an increase in risk of chronic lymphocytic leukaemia associated with exposure to organophosphates, and no association for other lymphoma subtypes.

active ingredients, namely the fungicide captafol. which uses have been restricted in the USA and most world countries from 1999,2 and ethylene dibromide, which is used as a grain fumigant. As for the rest, the insufficient evidence from human studies is coupled with the sufficient, limited or unavailable evidence from experimental animal studies. Nowadays, thousands of chemicals are available to farmers to treat plant diseases and protect their crops; their use changes year by year, across countries and within each country, and by type of crop and type of disease being treated: the difficulty of conducting epidemiological studies of the long term effects of agrochemicals is reflected in the poor information on their human carcinogenicity and the absence of evaluation by international scientific and regulatory agencies.

Reviews of the scientific literature reported inconsistent opinions about the association between occupational exposure to pesticides and non-Hodgkin's lymphoma (NHL).<sup>3,4</sup> In fact, while several meta-analyses have come to positive conclusions on NHL risk,<sup>5-10</sup> particularly for prolonged exposures,<sup>11-12</sup> or for exposure in the years

BcCopynight Article author (on their employer) 2012. Produced by BMJ Publishing Group Ltd under licence. 1

# Workplace

relatively close to the diagnosis,<sup>14</sup> risk has been shown to vary by gender,<sup>15</sup> or specific jobs,<sup>16</sup> and by specific chemicals.<sup>17</sup> Besides, the causal link is not always recognised,<sup>18</sup> and negative studies have also been published.<sup>19–24</sup> In some instances, interpretation of findings is limited by imprecise definition of either exposure or disease entity<sup>22</sup> or a small study size.<sup>23</sup> Geographical variation in NHL mortality has also been reported in relation to the prevalent type of crop, and therefore the pesticide used:<sup>25–28</sup> for instance, NHL mortality in the female population was elevated in an area of Minnesota where wheat, corn and soy crops were prevalent.<sup>38</sup>

### METHODS

The EPILYMPH study, a multicentre case-control study on environmental exposures and lymphoid neoplasms, was conducted in Czech Republic, France, Germany, Italy, Ireland and Spain from 1998 to 2004. Details about the study have been described elsewhere.29 Briefly, cases were all consecutive adult patients first diagnosed with lymphoma during the study period, resident in the referral area of the participating centres. The diagnosis was classified according to the 2001 WHO classification of lymphoma, 30 and slides of about 20% of cases from each centre were reviewed centrally by a panel of pathologists, coordinated by MM. Controls from Germany and Italy were randomly selected by sampling from the general population, matched to cases on gender, 5-year age-group, and residence area. The rest of the centres used matched hospital controls, with eligibility criteria limited to diagnoses other than cancer, infectious diseases and immunodeficient diseases. Approval by the relevant Ethics Committees was obtained in all centres. Informed consent was obtained for the 2348 lymphoma cases and 2462 controls who participated to the study. Overall, the participation rate was 88% in cases, 81% in hospital controls and 52% in population controls.

Trained interviewers conducted in person interviews with cases and controls, using the same structured questionnaire translated into the local language. Questions sought information on sociodemographic factors, lifestyle, health history and a list of all full time jobs held for 1 year or longer. Industrial hygienists in each participating centre coded the occupations and industries using the 5-digit 1968 International Labour Office International Standard Classification of Occupations<sup>31</sup> and the 4-digit codes of the 1996 European Statistical Classification of Economic Activities, revision 1 (NACE, rev. 1).32 Study subjects who reported having worked in agriculture were given a job-specific module inquiring in detail into the following: detailed description of the tasks; kind of the crops and size of the cultivated area; type of pests being treated; pesticides used, and procedures of crop treatment; use of personal protective equipment; re-entry after treatment; frequency of the treatment in days/year.

### Occupational exposure assessment

With the support of a local agronomist, and the support of a crop-exposure matrix, created by LM, to supplement the available information, industrial hygienists and occupational experts in each participating centre reviewed the general questionnaires and job modules to assess exposure to pesticides classified into inorganic (mainly sulphur and arsenic salts) and organic (carbamates, organophosphates, organochlorines, triazines and triazoles, phenoxyacids, and chlorophenols). Exposure was classified according to the following exposure metrics:

confidence, representing the industrial hygienist's degree of certainty that the worker had been truly exposed to the

8

agent, based upon two criteria: 1. a summary evaluation of the probability of the given exposure (1= possible, but not probable; 2=probable; and 3=certain); and 2. the proportion of workers exposed in the given job ( $1 \le 40\%$ ; 2=40-90%;  $3 \ge 90\%$ );

intensity of exposure, expressed in relation to the circumstances of use (personal preparation of the pesticide mixture, use of hand pump or tractor, size of the area being treated, re-entry after treatment) and use of personal protective equipment. Semiquantitative estimates of exposure were derived from the publicly available EUROPOEM programme.<sup>38</sup> and then categorised on a 4-point scale (0=unexposed; 1=low; 2=medium; 3=high);

frequency of exposure, expressed in annual days of pesticide use reported in the questionnaire or estimated based on the type of plant disease and the size of the crop or the livestock being treated (low $\leq$  50 days/year; medium 51–100 days/year; high $\geq$ 101 days/year).

A cumulative exposure score was calculated for each pesticide group as follows:  $C_i = S(y_i \times f_i/3)^{\times j}$  where C is the cumulative exposure score; i the study subject; j the jth job in the work history of study subject i; y the duration of exposure (in years); x the exposure intensity level f the exposure frequency level.

Cumulative exposure scores for each pesticide group were then categorised by rertiles of their distribution among the exposed (cases and controls combined).

Consistency in the occupational coding and exposure assessments was optimised through several meetings of the industrial hygienists.

### Statistical methods

We assessed risk of B cell lymphoma, and its most prevalent subtypes, diffuse large B cell lymphoma (DLBCL) and chronic lymphocytic leukaemia (CLL), associated with ever exposure to inorganic and organic pesticides (all types), and the organic pesticide groups listed in table 1. The analysis was led by PC, supported by G5, SD, MP and TN, both on all exposed subjects, and after restriction to subjects whose exposure was assessed with high confidence. Linear trends in all exposure metrics were also estimated. The OR was calculated using unconditional logistic regression, adjusted for age, gender, education and centre. Two-tailed 95% Cl for the OR were estimated using the Wald statistics ( $e^{0} \pm (z_{w2} \times se_{0})$ ), Subjects unexposed to any pesticide comprised the reference category used for all the analyses. Trends in the ORs were assessed using the Wald test for trend.

### Role of the funding sources

The private and public institutions that sponsored this study did not influence or intervene in the study design; in the collection, analysis, and interpretation of data; in the writing of the report; and in the decision to submit the paper for publication.

#### RESULTS

Details on the study size, number of cases and controls by participating centre, and their frequency distribution by selected variables of interest in the occupational analyses were reported elsewhere.<sup>54</sup> Table 1 shows the frequency distribution of exposure to pesticide groups for which exposure was assessed in the EPILYMPH study, by country. In a footnote, the active ingredients within each group are reported, selected among those reported by study subjects or suggested by the collaborating agronomists. Overall, the prevalence of exposure to pesticides in our study was low, with only 3.7% of participants exposed to inorganic pesticides and 6.4% exposed to organic pesticides.

Decup Environ Allief 2012;0:1-7 doi:10.1136/cemed-2012-100845

N T	2.4	18	82	i Ni C	3

Table 1	Prevalence of exposed to the individual	pesticide groups by country	in the EPILYMPH study
---------	---	-----------------------------	-----------------------

Pesticide groups*	Spain N=1222	France N=574	Germany N=1413	Italy N=598	Ireland N=409	Czech republic N=594	Total N=4810
Inorganic pesticides	88 (7.2)	14 (2.4)	28 (2.0)	31 (5.2)	14 (3.4)	6 (1.0)	181 (3.8)
Arsenicals	30 (2.4)	0 (0.0)	9 (0.6)	0 (0.0)	3 (0.7)	D (0.0)	42 (0.9)
Organic pesticides	127 (10.4)	38 (6.7)	86 (6.1)	48 (8.2)	38 (9.4)	5 (0.8)	342 (7.1)
Carbamates	3 (0.2)	4 (0.7)	11 (0.8)	15 (2.5)	2 (0.5)	0 (0.0)	35 (0.7)
Organophosphates	7 (0.6)	4 (0.7)	11 (0.8)	16 (2.7)	14 (3.4)	1 (0.2)	53 (1.1)
Organochlorines	22 (1.8)	8 (1.4)	22 (1.6)	13 (2,2)	5 (1.0)	0 (0.0)	70 (1.5)
Triazines and triazoles	0 (0.0)	3 (0.5)	2 (0.1)	13 (2.2)	0 (0.0)	2 (0.3)	20 (0.4)
Phenoxyacids	2 (0.2)	4 (0.7)	10 (0.7)	5 (0.8)	4 (1.0)	0 (0.0)	25 (0.5)
Chlorophenois	46 (3.7)	9 (0.9)	31 (2.0)	19 (3.0)	10 (2.0)	0 (0.0)	115 (2.4)

For each country, the total number of participants is provided upon which the percentage of exposed (in brackets) is calculated.

\*Note: Inorganic pesticides include: sulphur, arsenic, fluorine, zinc, mercury derivatives and other; arsenicals include: ammonium, calcium, sodium and potassium arsenate; organic pesticides include carbamates (aldicarb, carbaryl, mancozeb, methomyl, propoxur and other), organophosphates (acephate, diazinon, dimethoate, glyphosate, malathion, parathion and other), organochlorines (aldrin, DDT, chlordane, endrin, lindane, metoxychlor, endosulfan and other), triazines and triazoles (atrazine, propazine, terbutryn and other), phenoxyacids (2,4 dichlorophenoxyacetic acid, 2,4,5 T, methylchloro-phenoxyacetic acid, mecoprop and other), chlorophenols (2 chlorophenol, pentachlorofenol and other).

and it was lowest for triazines and triazoles and phenoxy acids. The prevalence of exposed was highest in Spain and lowest in the Czech Republic. The prevalence of exposure to the specific groups of pesticides varied by country. Use of inorganic pesticides was widespread, but it mainly consisted of copper sulphide or other sulphur compounds as reported by study subjects, indicated by the agronomist or by the crop-exposure matrix. Arsenicals were mainly used in Spain and, to a smaller extent, in Ireland. Among organic pesticides, chlorophenols were most frequently represented, and their prevalence was highest in Spain, Italy and Germany. Organophosphates were the most prevalent group of organic pesticides in Ireland. The most variegate pattern of pesticide use was described in Italy.

Table 2 shows risk of lymphoma overall, B cell lymphoma, DLBCL and CLL, amongst those ever exposed to each type of pesticide considered in this study. No excess risk of lymphoma (all types), B cell lymphoma and DLBCL was observed in assoclation with ever exposure to inorganic or organic pesticide, nor to any of the organic pesticide groups assessed in this study. Risk of CLL was significantly associated with ever exposure to

Table 2	Risk of lymphoma and	major subtypes associated	with ever exposure to	pesticide groups in th	e Epilymph study
---------	----------------------	---------------------------	-----------------------	------------------------	------------------

	Lymphoma	(all type	s)	B cell lym	ohoma		Diffuse larg	e B cell	lymphoma	Chronic lyn	nphocyti	c leukaemia
Pesticide group	Cas/cont	OR	95% CI	Cai/cont	DR	95% CI	Cas/cont	OR	95% CI	Cas/cont	OR	95% CI
Inorganic pesticides												
Any confidence level	100/81	1.3	0.9 to 1.7	81/81	1.2	0.8 to 1.6	13/81	0.7	0.4 to 1.3	28/81	1.6	1.0 to 2.5
High confidence	57/46	1.3	0.9 to 2.0	42/46	1.1	0.7 to 1.8	7/46	0.7	0.3 to 1.6	15/46	1.6	0.8 to 2.9
Arsenicals												
Any confidence level	18/24	0.8	0.4 to 1.4	14/24	0.7	0.4 to 1.3	2/24	0.4	0.1 to 1.6	6/24	1.1	0.4 to 2.7
High confidence	4/5	0.8	0.2 to 3.1	2/5	0.5	0.1 to 2.6	0/5	0.0	-	0/5	0.0	-
Organic pesticides												
Any confidence level	180/162	1.2	0.9 to 1.4	148/162	1.2	0.9 to 1.5	28/162	0.8	0.5 to 1.2	45/162	1.5	1.0 to 2.1
High confidence	101/91	1,1	0.8 to 1.5	79/91	1.1	0.8 to 1.5	13/91	0.7	0.4 to 1.2	23/91	1.4	0,8 to 2.2
Carbamates and thiocarba	imates											
Any confidence level	16/19	0.9	0.5 to 1.7	9/19	0.7	0.3 to 1.5	1/19	D.2	0.0 to 1.8	3/19	1.1	0,3 to 3.8
High confidence	4/8	0.5	0.2 to 1.7	3/8	0.5	0.1 to 2.0	0/8	0.0	2	1/8	0.9	0.1 to 7.2
Organophosphates												
Any confidence level	32/21	1.6	0.9 to 2.8	23/21	1.4	0.8 to 2.6	5/21	1.1	0.4 to 2,9	9/21	2.7	1.2 to 5.0
High confidence	11/7	1.6	0.6 to 4.2	7/7	1.4	0.5 to 3.9	1/7	0.6	0,1 to 5,3	1/7	0,9	0.1 to 7,7
Organochlorines												
Any confidence level	33/37	0.9	0.6 to 1.5	27/37	0.9	0.5 to 1.4	5/37	0.6	0.2 to 1.6	10/37	1.2	0.6 to 2.5
High confidence	12/12	1.0	0.5 to 2.3	11/12	1.1	0.5 to 2.6	2/12	0.7	0.2 to 3.3	5/12	1.9	0.6 to 5.6
Triazines and triazoles												
Any confidence level	8/12	0,7	0.3 to 1.7	6/12	0.7	0.2 to 1.7	2/12	0.8	0.2 to 3.4	2/12	0.9	0.2 to 4.1
High confidence	5/6	0.9	0.3 to 2.8	3/6	0.6	0.2 to 2.5	1/6	0.8	0.1 to 6.4	1/6	0.8	0.1 to 6.9
Phenoxy acids												
Any confidence level	14/11	1.3	0.6 to 2.9	12/11	1.4	0.6 to 3.1	4/11	1.7	0.5 to 5.2	2/11	0.9	0.2 to 4.1
High confidence	5/5	1.0	0.3 to 3.6	4/5	1.1	0.3 to 4.1	2/5	1.9	0.4 to 9.9	D/5	0.0	-
Chlorophenols												
Any confidence level	59/56	1.1	0.8 to 1.6	49/56	1.1	0.7 to 1.6	13/56	1.1	0.5 to 2.0	13/56	1.1	0.6 to 2.2
High confidence	32/27	1.2	0.7 to 2.1	25/27	1.1	0.6 to 2.0	6/27	1.0	0.4 to 2.5	5/27	1.0	0.4 to 2.6

Results are presented for all confidence levels combined and limited to study subjects with high confidence of exposure.

Occup Environ Med 2012;0:1-7 doi:10.1136/aemed-2012-100845

# Workplace

Table 3 Chr	nic lymphocytic leukaemia	risk and intensity of exposure t	o pesticide groups (all levels of confidence)
-------------	---------------------------	----------------------------------	---

Unexpos				Low			Medium			High		
Pesticide groups	Ca/co	OR	95% CI	Ca/co	DR	95% CI	Ca/co	DR	95% GI	Ca/co	OR	95% CI
Inorganic pesticides	362/2262	1.0	-	14/33	2.2	1.1 to 4.2	10/34	1.2	0.6 to 2.5	3/11	1.2	0.3 to 4.3
Organic pesticides	362/2262	1.0	-	21/81	1.4	0.8 to 2.3	18/55	1.6	0.9 to 2.8	8/26	1.2	0.5 to 3.0
Carbamates *	362/2262	1.0	-	0/10	-	-	3/9	1.8	0.5 to 5.9			
Organophosphates*	362/2262	1.0	141	5/13	2.7	0.9 to 7.8	4/8	2,6	0.7 to 9.2			
Organochlorines*	362/2262	1.0	-	5/15	1.8	0.6 to 5.0	5/20	1.0	0.4 to 2.8			
Phenoxy acids*	352/2252	1.0	-	0/7	-	-	2/4	2.4	0.4 to 13.8			
Chlorophenols	362/2282	1.0	1.4	7/27	1.Z	0.5 to 2.6	5/18	1.4	0.4 to 3.9	1/11	0,5	0.1 to 4.2

\*Medium and high intensity categories combined.

organic pesticides and particularly to organophosphates (OR=2.6, 95% CI 1.2 to 6.0). An elevated risk of CLL was also associated with ever exposure to inorganic pesticides (OR=1.6, 95% CI 1.0 to 2.5), but not with arsenical pesticides. Because of the a priori hypothesis of an association, we cite the moderate excess risk of B cell lymphoma associated with ever exposure to phenoxyacids (OR=1.4, 95% CI 0.6 to 3.1). No excess risk was observed in association with ever exposure to the other pesticide groups. The results did not change when exploring risk for NHL, thus excluding CLL and multiple myeloma, but including T-cell lymphomas. Further adjustment for ever exposure to solvents or contact with livestock did not virtually change the risk estimates.

Table 3 shows risk of CLL by intensity of exposure. The excess risk associated with ever exposure to inorganic pesticides was limited to the lowest category of intensity of exposure. Risk for medium-high intensity of exposure to organophosphates showed a 2.6-fold excess (CI 95% 0.7 to 9.2), matching, that observed for the low intensity category; however, the CI was wide at either level, and there was no trend in risk (Wald test for trend=0.14; p=0.44).

Risk of B cell lymphoma associated with ever exposure to organophosphates did not vary according to whether exposure started before 1980 or from 1980 onwards and it did not increase by cumulative exposure tertiles (Wald test for trend p=0.09). Instead, CLL risk was highest when exposure started from 1980 onwards (OR=4.0, 95% CI 0.9 to 16.6), and it increased significantly by increasing cumulative exposure tertile (Wald test for trend p=0.02).

Only a few individual agrochemicals were represented by a sizable number of study subjects, and the exposed cases of DLBCL, CLL and even B cell lymphoma overall were too few for any meaningful inference to be drawn. Exposure to the three most frequently identified individual organophosphate pesticides, namely dimethoate and parathion, among the most

Table 4	Risk of B	cell lymphoma	a and occupational exposure	to
selected	specific ac	tive ingredients	ts of pesticides	

	B cell Lymphoma							
Pesticide	Ca/Co	OR	95% CI					
Mancozeb	2/4	0.6	0.1 ta 3.5					
Methomy	D/4	-						
Denethoate	3/2	1.8	0.3 to 10.6					
Glyphosate	4/2	8.1	0.6 to 17.1					
TOD	3/3	1.2	0.2 to 5.9					
Endosulfan	0/4	-						
2,4-dicholorophenol	2/4	0,6	0.1 to 3.5					
Methylchloro phenoxyacetic acid	4/0	20						

DOT, dichloro-diphenyl-trichloro-ethane.

commonly used agricultural insecticides, and glyphosate, an organophosphorous herbicide, was more prevalent among B cell lymphoma cases, while exposure to 2,4 dichlorophenoxyacetic acid (2,4 D) was not (table 4). Four cases and no controls had been exposed to methylchloro-phenoxyacetic acid (MCPA) (p=0.13); these were one case of diffuse large B cell lymphoma, one case of follicular lymphoma and two cases of unspecified non-Hodgkin's lymphoma. Three cases and one control to other phenoxy herbicides (p=0.28) not shown in the tables.

When limiting the analysis to the only study subjects whose exposure was assessed with a high degree of confidence, numbers became smaller and CIs wider. The excess risk of CLL associated with exposure to organophosphates and that of B cell lymphoma associated with exposure to phenoxyacids were no longer observed. Risk was not significantly elevated for the B cell lymphomas overall among study subjects with high confidence of exposure to organophosphates, and CLL risk was moderately increased among study subjects with high confidence of exposure to organochlorines. Overall, these results were not interpretable because of the small number of cases and the mity of the exposed.

### DISCUSSION

Our results provide limited support to the hypothesis of an association between occupational exposure to organophosphorous pesticides and risk of CLL. We did not find evidence of an association with lymphoma overall, B cell lymphoma as a group of different subtype entities and DLBCL. The low prevalence of exposed in our community based study did not allow to explore the association with other less prevalent lymphoma subgroups, nor to detect unquestionable associations with specific agrochemicals. Also, we were unable to confirm the repeatedly reported association between exposure to phenoxyacids and lymphoma. It is worth reporting, however, that while we did not observe any indication of a higher prevalence of exposure to 2,4 D among cases in respect to controls, four B cell lymphoma cases and no controls were identified as exposed to MCPA.

Organophosphate insecticides were introduced for agricultural use in Europe mainly in the early 1970s, when insect resistance to organochlorines became manifest. Their use was associated with an almost twofold increase in risk of NHL in a Nebraska case-control study;<sup>35</sup> women appeared to be at greater risk.<sup>15</sup> Similar findings were reported in Italy and China,<sup>36 37</sup> An increase in NHL risk was also reported in Australia for exposures defined as substantial, although no increasing trend in risk was observed with Frequency, intensity level, probability, duration and period of exposure.<sup>30</sup> Specific organophosphates were investigated in several studies. Malathion, one the most frequently used organophosphorous insecticide, showed an association in a Canadian case-control study,<sup>30</sup> and in another study conducted

Occup Environ Med 2012;0:1-7 doi:10.1136/oemed-2012-100845

In Iewa and Minnesota.<sup>40</sup> Diazinon and dichlorvos also showed an association in the Minnesota study.<sup>40</sup> The positive association with exposure to diazinon was confirmed, but limited to lymphocytic lymphoma, in one study.<sup>41</sup> while results of the US Agricultural Health Study were negative for malathion.<sup>42</sup> Studies were negative for phorate,<sup>43</sup> and positive for terbufos, scoring the fourth in the US sales of organophosphates, although again no trend was observed by exposure metrics.<sup>44</sup> Selected lymphoma subtypes, such as multiple myeloma<sup>45</sup> and hairy cell leukaemia<sup>46</sup> were reported in association with exposure to glyphosate. The four B cell lymphoma cases exposed to glyphosate in our study included one case each of DLBCL, CLL, multiple myeloma and unspecified B cell lymphoma.

2,4 D is the best known phenoxy acid. Its association with NHL risk was first reported in Sweden<sup>47</sup> and thereafter confirmed in the US,48 with a sixfold increase among farmers using it for more than 20 days/year, and significant increases in risk for direct use and lack of use of personal protective equipment. Further positive results were reported in case-control studies, 55 49 50 while a Danish follow-up study 51 was negative for an association, and a multicentre mortality study of 19000 European workers exposed to phenoxy acids and chlorophenois<sup>52-54</sup> confirmed the association in presence of concurrent exposure to 2,2,4,4 tetrachlorodibenzodioxin, a frequent contaminant of phenoxy herbicides and chlorophenols, but not when tetrachlorodibenzodioxin exposure was excluded. Recent updates of historical cohorts of phenoxyacids manufacturers and trichlorophenol manufacturers provided negative or conflicting findings.<sup>38-57</sup> On the other hand, a dose-related increase in NHL mortality by semiquantitative indicators of exposure to pentachlorophenol was observed in a cohort of woodworkers in British Columbia, Canada<sup>58</sup> and two out of three NHL cases in a small cohort of Swedish woodworkers exposed to phenoxyacid herbicides belonged to the highest exposure subgroup.56 Although the most recent case-control studies, with a more accurate exposure assessment, tend to confirm the association of NHL risk with phenoxy herbleides, and particularly 2,4D; 4-chlor-2-MCPA, and 4-chlor-2-methyl phenoxypropionic acid (MCPP or meclor-pop), <sup>14</sup> <sup>35</sup> <sup>44-46</sup> <sup>60</sup> <sup>61</sup> reviews still underline the uncertainties and inconsistency in the results.63 A specific effect of 2,4D on the haemolymphopoietic tissue was supported by the observation of an increase of the lymphocyte proliferation index in workers exposed to the herbicide.63

Our results did not find an association with phenoxyacid herbicides and chlorophenols, and provide only limited support to an increase in risk associated with exposure to organophosphate insociacides and herbicides. We did not observe an association with exposure to carbamates and thiocarbamates, urganochlorines, and triazines and triazoles.

Use of carbamates in general, and carbaryl in particular, was associated with an increase in NHL risk in Italy.<sup>36</sup> Canada<sup>39</sup> and the USA<sup>40</sup> and the association was inconsistent by exposure metric in the US Agricultural Health Study,<sup>64</sup> while, in this large survey, NHL risk showed an increasing trend with increasing exposure to butilate, a thiocarbamate,<sup>65</sup> and sevin was the only tarbamate associated with a dose-related increase in NHL risk in a Chinese study,<sup>66</sup> We did not find an association between exposure to carbamates and risk of lymphoma or its most prevalent subtypes.

A first suggestion of an increasing NHL risk among exposed to organochlorine insecticides, namely chlordane, toxafene, aldrin, lindane and DDT, came from several international casecontrol studies, where concurrent exposure to numerous other pesticides also occurred <sup>36 39 40</sup> Multiple myeloma, <sup>67</sup> CLL<sup>30</sup> and hairy cell leukaemia<sup>60</sup> were more frequently associated. However, detailed analyses of US case-control studies found out that the positive association with exposure to DDT or lindane disappeared after adjusting for exposure to organophosphates and phenoxyacids.<sup>69 70</sup> Positive findings have been more recently published on lindane,<sup>71 72</sup> but they keep being inconclusive for the entire class of organochlorines.<sup>80</sup>

Suggestions of a positive association between triazine herbicides and NHL risk provided limited evidence because of multiple concurrent exposures and the small study size,<sup>66</sup> <sup>72</sup>/<sub>26</sub> besides, the pooled analysis of three case-control studies<sup>76</sup> and the analysis of the repeatedly cited US Agricultural Health Study<sup>75 76</sup> did not support the hypothesis of a role of atrazine and cyanazine. Less relevant in this regard seems to be the increased risk associated with exposure to metribuzin in one study, as all lymphopoietic malignancies were considered altogether and the CI included unity.<sup>77</sup>

Our study presented the advantage of a very detailed exposure assessment, coupled with an up-to-date pathological definition of disease entities. Such conditions represent substantial improvements in the assessment of occupational exposures and in lessening exposure and disease misclassification in population-based studies, which would help in revealing true associations. While this differentiates our effort from most previous population-based case-control studies, loss of statistical power is the unavoidable consequence of the gain in specificity. In fact, the overall prevalence of exposed was small, with 3.8% participants exposed to inorganic pesticides and 7.1% exposed to organic pesticides, and when restricting the analysis to study subject with high confidence exposure to pesticides in general, or when investigating individual chemicals, numbers were further reduced and the CI of the risk estimates widened. For the same reason, no analysis on the effects of specific combined pesticide exposures was conducted. On the other hand, since biological effects are likely to vary by individual chemicals in a chemical class or functional class, when exploring associations with such classes results may be diluted, thereby missing true effects related to individual chemicals.

The use of hospital controls in several centres contributing to this multinational effort, and the low response rare in the two centres where controls were population-based, may have introduced selection bias, further limiting the interpretation of our study results.

We included age, gender, education, and centre as covariates in our regression models to adjust our risk estimates, as a set of core factors potentially relevant in subgroup analyses. We selected education as a surrogate for lifestyle factors potentially. acting as confounders of the association between pesticide exposure and risk of B cell lymphoma. In turn, lifestyle might surrogate exposure to endotoxin, a component of the outer membrane of Gram-negative bacteria, a common contaminant associated with poverty, crowding, pets, household cleanliness. and the rural environment.78 79 However, the endotoxin role in lymphomagenesis remains to be investigated. Other potential confounders would include occupational exposure to solvents and livestock, and household use of insecticides. We did not observe any change in the risk estimates for B cell lymphoma and CLL associated with ever exposure to organophosphates after adjusting by ever exposure to solvents or contact with livestock. Information on household insecticide use was selfreported by the study subjects; however, the low prevalence of occupationally exposed in our population based study, and the poor ability of study subjects to identify the chemical class of

# Case 3:16-mdn0277412m/cm bDocumentr6511-501 Fileds120/28/127 bmRage 65 of 82

# Workplace

the household insecticides, did not allow the use of such information. We cannot exclude that bias might have resulted, although it seems unlikely that it would have acted only on the specific association between occupational exposure to organophosphates and CLL.

Caution is therefore required in interpreting our findings. Among pesticides considered in the IARC Monographs for their potential human carchogenicity,1 subjects in our study mentioned having used assenicals, DDT, chlorophenols and phenoxyacids. In most instances, the use of these chemicals date to early periods in the work histories of study subjects, while the limited evidence of an association with CLL risk was related to still popular organophosphorous insecticides and phenoxy herbicides that did not undergo specific IARC evaluations thus far. The lack of consistent dose response trends with all the exposure metrics might support chance as the explanation for the observed associations, or it might imply some mechanism different from a direct intervention in the carcinogenic process. For instance, dimethoate was shown to have the lowest cytotoxic and genotoxic potential in cultured cells, compared to other three organophosphates and the organochlorine endosulfan;<sup>31</sup> however, its administration in experimental female mice caused a decrease in total immunoglobulins and IgM and in the number of plaque forming cells;83 the same effects were observed over three generations following repeated administration of low doses dimethoate in outbred Wistar rats.<sup>82</sup> Functional activity of Th1 lymphocytes, immune reactions associated with these cells, and interferon-y production were impaired after subacute malathion intoxication in albino rats,68 while thymic atrophy and reduction in splenic germinal centret followed methylparathion administration in rabbits.<sup>84</sup> Such immunosuppressive effects do not seem related to acetylcholinesterase inhibition, the typical toxicological mechanism of organophosphate poisoning, and cover a large number of pesticides, including organochlorines, organophosphates, carbamates and pyrethroids, 05 00 It is unclear whether the typically toxicological criterion of dose-response in establishing causal association would apply also in mechanisms involving the immune system.

In conclusion, our analysis of a large European data set provides no support to a role of occupational exposure to several specific agrochemicals in the aetiology of B cell lymphoma, and limited support in the aetiology of CLL. Further multicentre studies in international settings coupling state of the art exposure assessment in farm work and availability of detailed pathological diagnoses with a larger study size might provide the proper setting to further test the hypothesis.

#### Author affiliations

- <sup>1</sup>Department of Public Health, Clinical and Molecular Medicine, Occupational Health Section, University of Caglia<sup>()</sup>, Monserato, Italy
- <sup>2</sup>Department of Biomedical Sciences, University of Caglian, Monserrato, Italy <sup>3</sup>Centria for Public Health Research, Massey University, Wellington, New Zealand
- <sup>1</sup>German Cencer Research Center, Heidelberg, Germany
- "Unit of Infections and Cancer, Cancer Epidemiology Research Program, Catalan Institute of Oncology, Hospitalet de Dobregat, Spain
- <sup>6</sup>Department of Concer Epidemiology and Genetics, Masaryk Memorial Cancer Institute, Brno, Czech Republic
- <sup>2</sup>School nº Nursing and Human Sciences, Dublin City University, Dublin, Ireland <sup>1</sup>Dijon University Hospital, Dijon, France
- <sup>9</sup>Centre of Chronic Immunodeficiency, University of Freiburg, Freiburg, Germany <sup>10</sup>International Agency for Research on Cancer, Lyon, France
- <sup>11</sup>ISPO Cancer Prevention and Ressouch Institute, Florence, Italy
- <sup>12</sup>The Tisch Cancer Institute and Institute for Translational Epidemiology, Mount Sinal School of Medicine, New York, New York, USA
- <sup>19</sup>Centro de Investigación Biomédica en Red de Epidemiología y Salud Pública (C(BERESP), Spain
- <sup>In</sup>International Prevention Research Institute, Lyon, France

Funding (1) European Commission, 5th Framework Programme, Quality of Life (QLK4-GT-2000-00422); (2) European Commission, 6th Framework Programme, FP6-2003-FD00-2-B (contract No. 023103); (3) the Spanish Ministry of Health (grant: No. 04-0091, RICESP 09-10); (4) the German Federal Office (ar Radiation Protection (grants No. StSch426) and StSch4420); (5) La Fondation de France; (6) the Italian Ministry for Education, University and Research (PRIN 2007 prot. 2007/WEJLZB and PRIN 2009 prot. 2009/ZELR2); (7) the Italian Association for Cancer Research (IG 2011)/11855).

Compating interests None.

Patient consent Distained

Ethics approval Local Ethics Committees in each of the six study centres.

Provenance and poer review Not commissioned; externally peer reviewed.

#### REFERENCES

- International Agency for Research on Cancer IAOC Monographs on the ovaluation of the carcinogenic risk to humans, http://monographs.tarc.h/ENG\* Monographs/PDFs/index.php (accessed 5 Jan 2012).
- National Toxicology Program. *Heport on carpmagens*, 12th edu. Washington, DC-National bacalogy Program, Department of Health and Human Services, 2011 http://ntp.niehs.nih.gov/ntp/noc/bwelfth/profiles/Captafol.pdf (accessed 12 Apr 2012).
- Clapp RW, Jacobs MM, Lnechler EL, Environmental and accurational causes of cancer; new evidence 2005–2007. *Rev Environ Health* 2008;23:1–37.
- Alexander DD, Mark HJ, Adami HD, et al. The non-Hodgkin symphometrial review of the epidemiologic interstore. Int J Cancer 2007;120(Suppl 12):1–39.
- Dich J, Zahm SH, Hanberg A, et al. Penticides and cancer. Cancer Causes Control 1997;8:420–43.
- Keller-Byrne JE, Khuder SA, Schaub EA, et al. A meta-analysis of non-Hodgkin's lymphoma among farmers in the control United States. Am J Ind Med 1997;31:402–4.
- Grufich AE, Vajdic CM. The epidemiology of non-Hodgkin lymphoma. Pathology 2005;37:409–19.
- Bassil KL, Vakil C, Sanbrin M, et al. Cancer health effects of pesticides: systematic review. Can Law Physician 2007;53:1704–11.
- Ferri GM, Lopopolo M, Speranza G, et al. Exposure to posteriores and ren-Hodgkin lymphome. A meta-analysis of observational studies. G Ital Med Lev Ergon 2007,29 (Suppl 3):517–19.
- Blair A, Freeman LB. Epidemiologic studies in agricultural populations' noservations and future directions. J Agramadicine 2009;14:125–31.
- Zahm SH. Mortality study of pesticide applicators and other employees of a lawa care service company. J Occup Environ Med 1997, 39:1055–67.
- van Balen E, Font R, Cavallé N, et al. Exposure to non-arsenic pesticiden is associated with lymphoma among farmers in Spain. Occup Environ Med 2005;63:863–8.
- Merhi M, Havnil H, Cahuzac E, et al. Occupational exposure to posticides and risk of homatopoietic cancers: ronta-analysis of case-control studies. Cancer Causes Control 2007;18:1209–26.
- Handall L Erksson M. A case-control study of non-Hodgkin lymphoma and exposure to pesticides. *Cancer* 1999;85:1253–60.
- Zahm SH, Weisenburger DD, Saal RC. et al. The role of agricultural pectroide use in the development of non-Hodgkn's lymphoma in women. Arch Environ Health 1983;48:353–8.
- Hansen ES, Hasle H, Lander F A cohort study on cancer incidence among Danish gardeners. Am J Init Med 1092;21:551–60.
- Milligi L, Dostantini AS, Bolejack V, et al. Non-Hodgkin's lymphomu, leukema, and exposures in agriculture, results from the Italian multicenter case-control study Am J Ind Med 2003;44(527–35).
- Dreiher J, Kordysh E, Non-Hodgkin lymphoma and pesticide exposure 25 years of research. Acta Hammitol 2006;116:153–64.
- Poarce NE, Sheppard RA, Smith AH, *at al*, Non-Hodgkin's lymphoma and fairning: an expanded case-control study. Int J Caecer 1987;39:155–51.
- Wiktand K, Dich J, Holm LE, Risk of malignant lymphoma in Swedish pesticade applicas. Br J Cancer 1987;56:505–8.
- Wiktund K, Lindefors BM, Holm UE, Risk of malignant lymphoms in Swedish agricultural and forestry workers. Br J Ind Med 1988;45:19-24.
- Viel JF, Richardson ST, Lymphoma, multiple myeloma and leuxaemia among French farment in relation to pesticide exposure. Soc Sci Med 1993;37:771–7.
- Assennato G, Tha G, Macinegrossa L, et al. Hemo-lymphopoietic tumors in agriculture. Ease-control study in an epidemiologic area of southern Bail. B trai Moo Law Eigen 1997;19:25–9.
- Fleming LE, Been JA, Rudelph M, et al. Cancer incidence in a column of licensed posticide applicators in Planda. J Decup Environ Med 1999;41:279–88.
- Morrison HJ, Semencky RM, Wikins K, et al. Non-Hodgkin's lymphome and aglicultural practices in the ptairie provinces of Canada. Scano J. Work Environ Health (1994):20:42–7.
- Torchin P, Lepore AR, Cormo G, et al. Mortality study on a cohort of Italian licensed pesticide mets. Sci Intel Levinon 1994;149:183–91.

# Case 3:16-md 02741 Mcm Document 651-501 Filed 10/28/17 bm Page 66 of 82

# Workplace

- Wikland K, Dich J. Cancer take among make farmers in Sweden. Eur J Cancer Fev 1995;4:81–90.
- Schreinemachers DM, Dreason JP, Gurry VF. Cancer mortality in agricultural imgions of Minneseta. Unvion Health Perspect 1999;107:205–11.
- 79 Besson H, Brennan P, Becker N, et al. Tobacco smoking, alcohol dimiking and non-Hodgkin's lymphome. a European multicenter case-control study (Epilymph). Im J Cancer 2005;119:901–8.
- Jaffe ES, Harris NL, Stein H, et al. World Health Organization classification of nimours. Pathology and genetics of tumours of hemotopoietic and lymphoid tissues. Lyon, France: International Agency For Research on Cancer, 2001.
- International Labour Office. The Revised International Standard Classification of Occupations (ISCO-68). Geneva, Switzerland: ILD, 1968.
- Statistical Office of the European Communities. Statistical classification of economic activities in the European Community NACE New 1, 1996. Lineerbourg: European 2006.
- Van Hammen JJ, EUROPOEM, a predictive accupational exposure database for registration purposes of pesticides. Appl Occup Environ Hyg. 2001;16:246–50.
- 74 Cocce P. 1 Mannetje A, Fadda D. et al. Occupational exposure to solvents and risk of lymphama subtypes: results from the Epilymph case-control study. Occup Environ Med. 2010;67:341–7.
- Weisenburger DD, Environmental epidemiology of non-Hodgkin's lymphoma in existern Nethraska, Am J Ind Med 1990;18:303–5.
- 35. Nanni O, Amadori D, Lugaresi C. et al. Chronic lymphocytic leukaemias and non-Nodgkin's lymphomas by histological type in farming-animal breading workers: a population case-control study based on a priori exposure matrices. Dcrup Environ Med 1996;53:652–7.
- Xu CG, Zheng SP Huang J, et al. A case-control study for assessing the relation between the incidence of malignant lymphomas and environmental factors in Sichuan powince. Zhonghua Liu Xing Bing Xuo Za Zh 2003;24:875–8. (in Chinese, English abstract).
- Fritschi L, Ilenke G, Hughes AM, et al. Occupational exposure m presides and itsk of non-Hodgkin's lyophoma. Am J Epidemiol 2005;162:849–57.
- McDuffie HH, Pahwa P. McLaughlin JR, et al. Non-Hodgkin's lymphoma and specific pesticide exposures in men: cross-Canada study of pesticides and health. *Cancer Epidemiol Biomarking Prov* 2001;10:1155–63.
- Gantor KP, Blair A, Everett G, et al. Pesticides and other agricultural risk factors for non-Hodgkin's lymphisma among men in Iewa and Minnesota. *Cancor Res* 1992;52:2447–55.
- Waddell BL, Zahm SH, Bans D, et al. Agricultural use of arganophosphate posticides and the risk of non-Hodgkin's lymphoma among male farmers (United States). Cancur Causes Control 2001;12:509–17.
- Bonner MR, Coble J, Ban A. at al. Malathium exposure and the incidence of concer in the agricultural health study. Am J Epidemiol 2007;166:1023–34.
- Mahajan R, Benner MR, Hoppin JA, at al. Phonate exposure and incidence of cancer in the agricultural health study. Environ Houlth Parspect 2006;114;1205-9.
- 44 Bonner MR, Williams BA, Rusincki JA, et al. Desupational exposum to unbulos and the incidence of cancer in the Agricultural Health Study. *Cancer Causes Control* 2010;21 B71–7.
- Do Roos AJ, Blair A, Rusiocki JA, et al. Concet incidence among glyphosate-exposed particide applicators in the Agricultural Health Study. Environ Health Hispect 2005;113:49–54.
- Hardell L, Eriksson M, Nordstrom M. Exposure to posticides as risk factor for non-Hodgkin's lymphoma and harry cell leukamin: pooled applysis of two Swedian case-control studies. *Leuk Lymphoma* 2002;43:1043–9.
- Hardeli L, Eriksson M, Lenner P, et al. Malignant lymphoma and exposure to clorinicals, especially organic solvents, chlorophenols and phenaxy acids; a case-control study. Br J Cancer 1981;43:169–70.
- Hoar SK, Blair A, Holmes FF of al. Agricultural horbicide use and risk of lymphoma and soft-rissue sancoma. JAMA 1988;256:1141–7.
- 49 Zahm SH, Weisenburger DD, Babbitt FA, et al. A case-control study of non-flodgkn's lymphoma and the herbicide Z.4-dichlotophenoxyacetic acid (Z,4-II) in castern Nebraska, Epidemiology 1990;1:349–55.
- Wigle DT, Semenciw RM, Wilkins K, et al. Mortality study of Canadian male farm operators: non-Hodgkin's lymphoma mortality and agricultural practices in Saskatchewari. J Natl Cancer Inst 1990;82:575–82.
- Lynge E. A follow-up study of cancer incidence among workers in manufacture of phenoxy herbicides in Denmark. Br J Cancer 1985;52:259–70.
- Saracci R, Kogovinas M, Bertazzi PA, et al. Cancer mortality in workers exposed to chlorophenoxy herbicides and chlorophenols. Lancet 1991;338:1027–32.
- Kogevinas M, Becher H, Benn T, et al. Cancer mortality in workers exposed to phenexy herbicides, chlorophenols, and dioxins. An expanded and updated international celent study. Am J Epidemiol 1997;145:1061–75.
- Lynge E. Cancer incidence in Danish phenoxy herbicide workers, 1947–1993. Environ Health Perspect 1998;106 (Suppl 2):583–8.
- Boers D, Portengen L, Bueno-de-Mesquita (18, et al. Cause-specific mortality of Dutich chlorophenoxy herbicide manufacturing workers. *Decap Environ Med* 2010;67:24–81.
- Collins JJ, Bodner K, Aylward LL, et al. Mortality rates among trichlorophenol workers with exposure to 2,3,7,8-tetrachlorodibenzo-p-dioxin. Am J Epidemial 2009;170:501–6.

Occup Environ Med 2012;0:1-7 doi:10.1136/demed-2012-1008/

- Burns CJ, Beard KK, Gartmill JB. Mertality in chemical workers parentially exposed to 2,4-dichlorophenowyacetic acid (2,4-0) 1985–98: an update. Decup Environ Med 2081;58:24–30.
- Demers PA, Davies HW, Freiken MD, et al. Cancer and ancupational exposure to pentachlorophonol and totrachlorophenol (Canada). Cancer Causes Control 2006;17:749–58.
- Thöm A, Gustavsson F, Sadigh J, et al. Mortality and cauces needence aroung Swedish lumberjacks exposed to phenoxy herbicides. Occup Environ Med 2000;57:718–20.
- McDuffie HH, Pahwa P, Robson D, et al. Insect repollents, phenoxyherbicide exposure, and non-Hadgkin's tymphema. *Decup Environ Med* 2005;47:808–16.
- Mills PK, Yang R, Riordan D. Lymphohematopoietic cancers in the United Farm Workers of America (UFW), 1988–2001. Cancer Causes Control 2005;16: 823–30.
- Garabrant DH, Philbert MA, Review of 2,4-dichlorephenoxyacetic and (2,4-0) epidemiology and toxicology. Crit Hey Toxicol 2002;32:233–57.
- Figgs LW. Holland NT. Rothman N. et al. Increased lymphocytin replicative rules: following 2.4-dichlorophenoxyacetic acid herbicide exposure. *Cancer Causes Control* 2000;11:373–80.
- Mahajan R, Blair A, Coble J, et al. Carboryl exposure and incident cancer in the Agricultural Health Study. Int J Cancer 2007;121:1799–805.
- Lynch SM, Matajan R, Beane Freeman LE, et al. Cancer incidence among pesticide applicators exposed to butylate in the Agricultural Health Study (AHS), Environ Res 2009;109:860–8.
- Zheng T, Zahm SH, Cantor KP et al. Agocultural exposure to carbamate pertodes and risk of non-Hodykin lymptoma. J Occup Lowing Mod 2001;43:547–9.
- Narmi O, Falcini F, Buinti E, et al. Multiple myelema and work in agriculture: resolts of a case-control study in Foli), Raly, Cancer Cataos Control 1998;9:277–183.
- Orsi L. Delabre L. Monnereau A, *int al*. Occupational exposure to pesticides and lymphoid neoplasms among men. results of a Trench case-control study. Decup Environ Mod 2009;66:291–8.
- Baris D, Jahm SH, Carter KP, M al. Agricultural use of DDT and teck of non-floogkin's lymphoma: pooled analysis of these case-control studies in the United States, Decay Environ Med 1998;55:522–7.
- Blair A, Cantor KP, Zahro SH, Nan-Hodgkin's lymphoma and agricultural use of the insecticide lindane. Am J Ind Med 1998;33:82–7.
- Rafesson V. Risk of non-Hadgkin's lymphoma and exposure to hearthlarocyclohexane, a nested case-control study. Eur J Cinem 2005;42:2781–5.
- Purdue MP, Hoppin JA, Blair A, et al. Occupational exposure to organochionan insecticides and cancer incidence in the Agricultural Health Study. Int J Cancer 2007;120:542–9.
- 73. ManLemman PA, Deizell E, Sathiskumar N, et al. Mortality among trading benacidemanufacturing workers. J Toxinol Environ Health A 2003;66:501–17.
- Sathiakumar N, Delzell E. Cole P. Mortality among workers at two triazineherbicide manufacturing plants. Am J Ind Med 1995;29:143–51.
- Lynch SM, Roslecki JA, Blar A, et al. Cancer incidence among posticide applicators reposed to cyanazine in the agricultural health study. *Environ Hankh Perspect* 2006;114:1248–52.
- 75 Freeman LE, Rustecki JA, Hoppin JA, et al. Atrazine and cancer incidence among pesticide applicators in the agricultural health study (1994–2007). Environ Health Perspect 2011;119:1253–9.
- Delancey JD, Alavanja MC, Coble J, et al. Docupational exposure to metributin and the incidence of cancer in the Agricultural Health Study. Ann Epidemial 2009;19:388–95.
- Thorne PS, Duchaine C. Airborne batteria and endotaxin. In Huist E.J. Clawford RL, Garland JL, Lipson DA, Mills AL, Stezenbach LD, eds. Manual of environmental microbiology. 3rd edn. Washington, DC: ASM Press, 2007;985–1004.
- Thorne PS, Cohn RD, May D, et al. Predictors of Endotoxin Levels in U.S. Housing. Environ Hawith Perspect 2009;117:783–71.
- 20 Jamil K, Shaik AP, Mahboob M, et al. Lifect of organophosphonic and organachtorine posticides (monochrotophos, chlorgyriphos, dimethoate, and undasulfan) on human lymphocytes in-vitra. Drug Chem Toxical 2004;27:133–44.
- Aly NM, el-Gendy KS. Effect of denethoste on the immune system of female mice. J Envirun Sci Health B 2000;35:77–86.
- Institionis L. Siroki D. Dési I. Immunotoxicity study of ropeated small doese of dimethodate and methylparathion administered to rate over three generations. *Hum Exp Taxicpl* 1995;14:879–83.
- Zabrodskiii PE Germanchuk VG, Maedych VG, Inhibition of function of Ticell subpopulations and decrease in cytokine production during subscute poisoning with various toxicants. Bull Exp Biol Med 2008;146:234–5.
- B4. Street JC. Sharma RP Alteration of induced cellular and humoral immune responses by pesticides and chemicals of environmental concern: quantitative studies of immunosuppression by DDI. Arador 1254, carbaryl, carbofuran, and methylparathion. *Toxicol Appl Pharmacol* 1975;32:587–602.
- 85 Thomas PT. Pesticide-induced immunotoxicity; are great lakes residents at risk? Environ Health Perspect 1995;103(Supplement 9):55–61.
- RE Rodgers KE, Immunotoxicity of posticides. In: Kneger R, ed. Handbook III pasticide toxicity. Principles. Chapter 36. San Diego, CA: Academic Press, 2001;769–82.

Case 3:16-md=02741b=//@mbDocument=651-5017-ited=10/28/17 bmPage 67 of 82



# Lymphoma risk and occupational exposure to pesticides: results of the Epilymph study

Pierluigi Cocco, Giannina Satta, Stefania Dubois, et al.

Occup Environ Med published online November 1, 2012 doi: 10.1136/oemed-2012-100845

Updated information and services can be found at: http://oem.bmj.com/content/early/2012/10/31/oemed-2012-100845.full.html

These include:

References	This article cites 79 articles, 16 of which can be accessed free at: http://oem.bmj.com/content/early/2012/10/31/oemed-2012-100845.full.html#ref-list-1
P <p< td=""><td>Published online November 1, 2012 in advance of the print journal.</td></p<>	Published online November 1, 2012 in advance of the print journal.
Email alerting service	Receive free email alerts when new articles cite this article. Sign up in the box at the top right corner of the online article.

Notes

Advance online articles have been peer reviewed, accepted for publication, edited and typeset, but have not not yet appeared in the paper journal. Advance online articles are citable and establish publication priority; they are indexed by PubMed from initial publication. Citations to Advance online articles must include the digital object identifier (DOIs) and date of initial publication.

To request permissions go to: http://group.bmj.com/group/rights-licensing/permissions

To order reprints go to: http://journals.bmj.com/cgi/reprintform

To subscribe to BMJ go to: http://group.bmj.com/subscribe/



Supplementary Information

# Non-Hodgkin Lymphoma and Occupational Exposure to Agricultural Pesticide Chemical Groups and Active Ingredients: A Systematic Review and Meta-Analysis

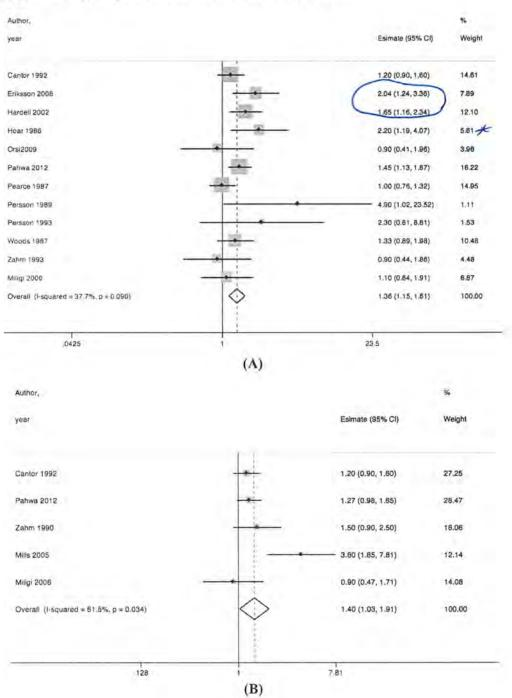
# S1. List of terms included in the PubMed literature search.

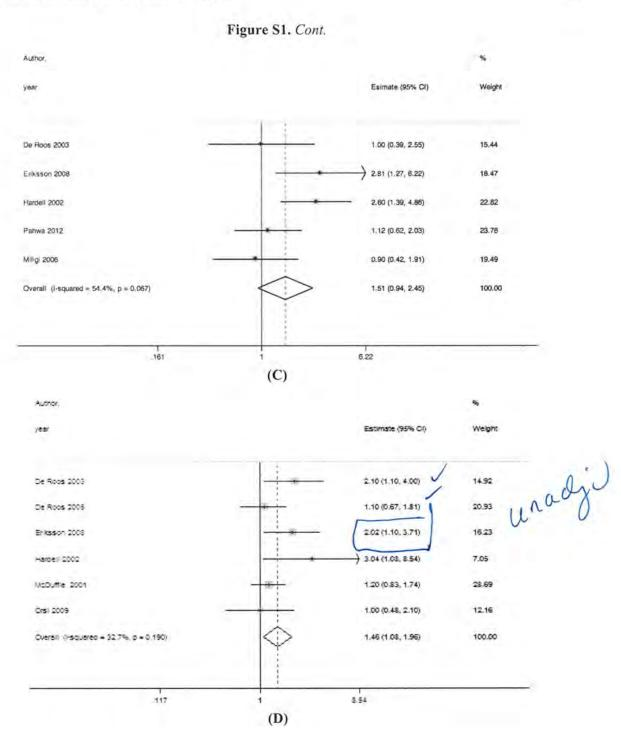
((((((("agricultural workers' diseases/chemically induced"[MAJR] AND "neoplasms"[MeSH Major Topic] AND ("1980/01/01"[PDAT] : "2013/06/31"[PDAT]) AND "humans"[MeSH Terms]) OR (((("occupational exposure"[MeSH Terms] OR occupational exposure[Title/Abstract]) OR "occupational exposure"[MeSH Terms]) OR occupational exposures[Title/Abstract]) AND ("1980/01/01"[PDAT] : "2013/06/31"[PDAT]) AND "humans"[MeSH Terms])) AND ((((((("lymphoma, non-hodgkin"[MeSH Terms] AND "humans" [MeSH Terms] AND english [la]) OR (non-hodgkin [tiab] OR non-hodgkins [tiab]) ("1980/01/01"[PDAT] AND (lymphoma[tiab] OR lymphomas[tiab])) AND "2013/06/31" [PDAT]) AND "humans" [MeSH Terms]) OR "neoplasms" [MeSH Terms]) OR neoplasm[Title/Abstract]) morbidity[Title/Abstract]) OR cancer OR cancer mortality[Title/Abstract]) AND ("1980/01/01"[PDAT] : "2013/06/31"[PDAT]) AND "humans"[MeSH Terms])) AND (((pesticid[tiab] OR pesticidal[tiab] OR pesticidal'[tiab] OR pesticidally[tiab] OR pesticidas[tiab] OR pesticide[tiab] OR pesticide/albumin[tiab] OR pesticide/animal[tiab] OR pesticide/biocide[tiab] OR pesticide/commodity[tiab] OR pesticide/crop[tiab] OR pesticide/environmental[tiab] OR pesticide/fertilizer[tiab] OR pesticide/food[tiab] OR pesticide/fruit[tiab] OR pesticide/fungicide[tiab] OR pesticide/ha[tiab] OR pesticide/herbicide[tiab] OR pesticide/humic[tiab] OR pesticide/heavy[tiab] OR pesticide/matrix[tiab] pesticide/metabolite[tiab] pesticide/m2[tiab] OR OR OR pesticide/metabolites[tiab] OR pesticide/metal[tiab] OR pesticide/mmt[tiab] OR pesticide/neurotoxin/free[tiab] OR pesticide/nitrate[tiab] OR pesticide/oxidation[tiab] OR pesticide/pathogen[tiab] OR pesticide/petroleum[tiab] OR pesticide/polymer[tiab] OR pesticide/product[tiab] pesticide/seed[tiab] pesticide/soil[tiab] OR OR OR pesticide/solvent[tiab] OR pesticide'[tiab] OR pesticide's[tiab] OR pesticideformulating[tiab] pesticiderelated[tiab] pesticides[tiab] pesticides/biocides[tiab] OR OR OR OR pesticides/chemicals[tiab] OR pesticides/commodities[tiab] OR pesticides/consumption[tiab] OR pesticides/contaminants[tiab] OR pesticides/fertilisers[tiab] OR pesticides/fertilizer[tiab] OR pesticides/fertilizers[tiab] OR pesticides/fruit[tiab] OR pesticides/fungicides[tiab] OR pesticides/herbicide[tiab] OR pesticides/herbicides[tiab] OR pesticides/insecticides[tiab] OR pesticides/metabolites[tiab] OR pesticides/metals[tiab] OR pesticides/pesticide[tiab] OR pesticides/petroleum[tiab] OR pesticides/polycyclic[tiab] OR pesticides/sample[tiab] OR pesticides/vasectomy/occupational[tiab] OR pesticides/weedicides[tiab] OR pesticides'[tiab] OR pesticidesatlas[tiab] OR pesticidestargeted[tiab] OR pesticidic[tiab] OR pesticids[tiab])

OR "pesticides" [MeSH Terms] OR pesticides [nm] OR (insecticid[tiab] OR insecticidal[tiab] OR insecticidal/acaricidal[tiab] OR insecticidal/anthelmintic[tiab] OR insecticidal/antifeedant[tiab] OR insecticidal/irritant[tiab] OR insecticidal/larvicidal[tiab] OR insecticidal/narcotic[tiab] OR insecticidal'[tiab] OR insecticidal'b[tiab] OR insecticidally[tiab] OR insecticidation [tiab] OR insecticide[tiab] OR insecticide/acaricide[tiab] OR insecticide/antifeedant[tiab] OR insecticide/ascaricide[tiab] OR insecticide/atrazine[tiab] OR insecticide/fumigant[tiab] OR insecticide/fungicide[tiab] OR insecticide/herbicide[tiab] OR insecticide/kg[tiab] OR insecticide/lipid[tiab] OR insecticide/liter[tiab] OR insecticide/miticide[tiab] OR insecticide/mosquito[tiab] OR insecticide/nematicide[tiab] OR insecticide/nematocide[tiab] insecticide/organophosphrus[tiab] OR OR insecticide/pesticide/herbicide[tiab] OR insecticide/repellant[tiab] OR insecticide/repellent[tiab] OR insecticide'[tiab] OR insecticide's[tiab] OR insecticided[tiab] OR insecticideresistance[tiab] insecticideresistant[tiab] OR OR insecticides[tiab] OR insecticides/acaricides[tiab] OR insecticides/attract[tiab] OR insecticides/larvicides[tiab] OR insecticides/mn[tiab] OR insecticides/pesticides[tiab] OR insecticides/repellents[tiab] OR insecticides'[tiab] OR insecticidetreated[tiab] OR insecticidewise[tiab] OR insecticidial[tiab] OR insecticidic[tiab] OR insecticiding[tiab] OR insecticidity[tiab] OR insecticido[tiab]) OR "insecticides" [MeSH Terms] OR insecticides [nm] OR (herbicidal[tiab] OR herbicidally[tiab] herbicide[tiab] OR herbicide/binding[tiab] OR OR herbicide/dessicant[tiab] OR herbicide/fungicide[tiab] OR herbicide/g[tiab] OR herbicide/humic[tiab] OR herbicide/insect[tiab] OR herbicide/kg[tiab] OR herbicide/mil[tiab] OR herbicide/ml[tiab] OR herbicide/mutation[tiab] OR herbicide/nematicide[tiab] OR herbicide/outcome[tiab] OR herbicide/pesticide[tiab] OR herbicide/substrate[tiab] OR herbicide/therapeutic[tiab] OR herbicide/tio2[tiab] OR herbicide's[tiab] OR herbicided[tiab] OR herbicideh[tiab] OR herbicideh/phytocide[tiab] OR herbicideinduced[tiab] OR herbicides[tiab] OR herbicides/chlorophenols[tiab] OR herbicides/desiccants[tiab] OR herbicides/fungicides[tiab] OR herbicides/pesticides[tiab] OR herbicides'[tiab] OR herbicidetolerant[tiab] OR herbicidies[tiab] OR herbicidin[tiab] OR herbicidins[tiab] OR herbicidovorans[tiab] OR herbicids[tiab]) OR (herbicides[nm] OR herbicidins[nm]) OR (fungicid[tiab] OR fungicidal[tiab] OR fungicidal/bactericidal[tiab] OR fungicidal/fungistatic[tiab] OR fungicidal/parasiticidal[tiab] OR fungicidally[tiab] OR fungicidals[tiab] OR fungicide[tiab] OR fungicide/algicide[tiab] OR fungicide/antioxidant[tiab] OR fungicide/bactericide[tiab] OR fungicide/disinfectant[tiab] OR fungicide/oomyceticide[tiab] OR fungicide/slimicide[tiab] OR fungicide's[tiab] OR fungicideal[tiab] OR fungicideinsensitive[tiab] OR fungicides[tiab] OR fungicides/herbicides[tiab] OR fungicides'[tiab] OR fungicidial[tiab] OR fungicidic[tiab] OR fungicidicus[tiab] OR fungicidin[tiab] OR fungicidine[tiab] OR fungicidity[tiab] OR fungicido[tiab] OR fungicidy[tiab])) AND ("1980/01/01"[PDAT] : "2013/06/31"[PDAT]) AND "humans" [MeSH Terms])) NOT News [Publication Type]) NOT Congresses [Publication Type]) NOT Review[Publication Type]) AND ("1980/01/01"[PDAT] : "2013/06/31"[PDAT]) AND "humans" [MeSH Terms]) NOT "child" [MeSH Terms] AND (("1980/01/01" [PDAT] : "2013/12/31" [PDAT]) AND "humans" [MeSH Terms]))

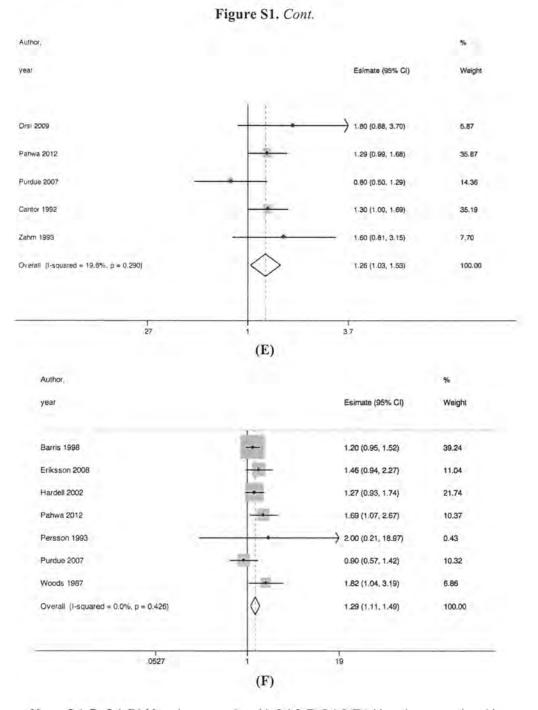
**S**3

Figure S1. Forest plots showing estimates of association between non–Hodgkin lymphoma and occupational, agricultural exposures to (A) phenoxy herbicides, (B) 2,4–D, (C) MCPA, (D) glyphosate, (E) organochlorine insecticides, and (F) DDT.





**S4** 



Notes: 2,4–D, 2,4–Dichlorophenoxyacetic acid; 2,4,5–T, 2,4,5–Trichlorophenoxyacetic acid; DDT, dichlorodiphenyltrichloroethane; MCPA, 2–methyl–4–chlorophenoxyacetic acid.

Chemical	Meta relative risk, 95% CI	$I^2$	Papers contributing
Male only population			
Amide herbicides	1.7, 0.7–3.8	64.0%	[1,2]
Glyphosate	1.7, 1.0–2.9	52.7%	[3-5]
Phenoxy herbicides	1.4, 1.1–1.6	44.1%	[1,2,4,6-8]
2,4–D	1.3, 1.2–1.5	0.0%	[1,6,9]
MCPA	1.5, 0.8–2.7	56.6%	[3,4,6]
Benzoic acid herbicides	1.3, 0.9–1.9	0.0%	[1,2]
Trifluralin	1.0, 0.6–1.5	0.0%	[3,5]
Triazine herbicides	1.5, 0.70-3.4	73.5%	[1,2]
OP insecticides	1.7, 1.3–2.1	39.2%	[6,10]
Diazinon	1.7, 1.2–2.3	0.0%	[5,10]
Malathion	1.8, 1.4–2.2	0.0%	[6,10]
Carbamate insecticides	1.8, 1.3–2.4	0.0%	[5,11]
OC insecticides	1.3, 1.1–1.6	0.0%	[1,6]
DDT	1.3, 1.1–1.5	27.3%	[4,6,8,12]
Aldrin	1.4, 0.2–11.1	92.0%	[3,5]
Chlordane	1.3, 0.9–1.7	0.0%	[3,5,8]
Lindane	1.9, 1.2–2.9	38.0%	[5,13,14]
Male and female population	n		
Phenoxy herbicides	1.6, 1.0–2.5	42.2%	[15–19]
2,4–D	1.8, 0.5-7.5	88.3%	[19,20]
MCPA	1.6, 0.5–4.8	76.0%	[15,19]
OC insecticides	1.2, 0.5–2.5	70.4%	[16,21]
DDT	1.2, 0.8–1.7	18.0%	[15,18,21]

**Table S1.** Results of the sensitivity analysis of the effects of gender on the meta– analytic relative risk estimates of association between non–Hodgkin lymphoma and occupational exposure to agricultural pesticides

Notes: 2,4–D, 2,4–Dichlorophenoxyacetic acid; DDT, dichlorodiphenyltrichloroethane; MCPA, 2–methyl–4–chlorophenoxyacetic acid; NHL, OC, Organochlorine; OP; Organophosphorus.

Chemical	Meta relative risk, 95% CI	$I^2$	Paper contributing	
Glyphosate	1.6, 1.1–2.2	36.6%	[3-5,15,16]	
Organochlorine insecticides	1.3, 1.1–1.6	0.0%	[1,6,16,22]	
Aldrin	1.4, 0.2–11.1	92.0%	[3,5]	
Chlordane	1.3, 0.9–1.7	0.0%	[3,5,8]	
DDT	1.3, 1.1–1.6	0.0%	[4,6,8,12,15,18]	
Lindane	1.9, 1.2–2.9	38.0%	[5,13,14]	

Notes: DDT; dichlorodiphenyltrichloroethane.

**Table S3.** Results of the sensitivity analysis of the effects of diagnosis period on the meta– analytic relative risk estimates of association between non–Hodgkin lymphoma and occupational exposure to agricultural pesticides

Chemical	Meta relative risk, 95% CI	$I^2$	Papers contributing
Diagnosis period 1975–1989			
2,4–D	1.8, 1.0–3.1	76.6%	[1,9,20]
Amide herbicides	1.4, 0.8–2.3	43.2%	[1,2,22]
Glyphosate	2.3, 1.4-4.0	0.0%	[3,4]
MCPA	1.7, 0.7–4.4	63.8%	[3,4]
Phenoxy herbicides	1.4, 1.1–1.7	44.9%	[1,2,4,7,8,17,18,22]
Triazine herbicides	1.4, 0.9–2.2	47.3%	[1,2,23]
Carbamate insecticides	1.6, 1.1–2.4	0.0%	[11,22]
OC insecticides	1.3, 1.0–1.7	0.0%	[1,22]
OP insecticides	1.5, 1.2–1.8	0.0%	[10,22]
Diazinon	1.6, 1.2–2.2	0.0%	[10,20]
Chlordane	1.5, 1.0-2.5	0.0%	[3,8]
Trifluralin	0.9, 0.6–1.3	0.0%	[3,20,22]
Malathion	1.6, 1.3–2.1	0.0%	[10,20]
DDT	1.3, 1.1–1.5	0.0%	[4,8,12,18]
Lindane	2.0, 0.9-4.4	65.0%	[13,14]
Diagnosis period in the 1990s			
2,4–D	1.6, 0.8–3.1	79.3%	[6,19,20]
Glyphosate	1.5, 1.0-2.1	41.1%	[4,5,15,24]
MCPA	1.6, 0.9–2.9	61.9%	[4,6,15,19]
Phenoxy herbicides	1.5, 1.3–1.8	0.5%	[4,6,15,19]
Trifluralin	1.0, 0.6–1.6	0.0%	[5,20]
Aldrin	1.5, 0.2-10.1	90.0%	[5,21]
Chlordane	0.9, 0.6–1.4	42.2%	[5,21]
Diazinon	1.5, 1.0–2.4	0.0%	[5,20]
DDT	1.3, 1.0-1.6	25.4%	[4,6,15,21]
Lindane	1.9, 1.1–3.2	46.6%	[5,14,21]
Malathion	1.9, 1.5-2.5	0.0%	[6,20]
OC insecticides	1.1, 0.7–1.7	66.2%	[6,21]
Diagnosis period in the 2000s			
Glyphosate	1.3, 0.9–2.0	31.8%	[15,16,24]
Phenoxy herbicides	1.4, 0.7–3.2	66.7%	[15,16]
Lindane	2.0, 0.8-5.0	70.6%	[14, 21]
OC insecticides	1.2, 0.5-2.5	70.4%	[16,21]

Notes: 2,4–D, 2,4–Dichlorophenoxyacetic acid; DDT, dichlorodiphenyltrichloroethane; MCPA, 2–methyl–4–chlorophenoxyacetic acid; NHL, OC, Organochlorine; OP; Organophosphorus; <sup>1</sup> The first, second, and third editions of the International classification of diseases for oncology were introduced in 1976, 1990, and 2000, respectively.

Chemical	Meta risk ratio estimate, 95% CI	I <sup>2</sup>	Papers contributing
Only papers that	report results from studies	conducted in Nort	h America
Glyphosate	1.3, 1.0–1.8	26.7%	[3,5,24]
Phenoxy herbicides	1.4, 1.1–1.6	12.9%	[1,2,6,8,22]
2,4–D	1.5, 1.1–2.1	66.5%	[1,6,9,20]
MCPA	1.1, 0.7–1.8	0.0%	[3,6]
DDT	1.3, 1.0–1.7	45.1%	[6,8,12,21]
OC insecticides	1.2, 1.0–1.5	24.7%	[1,6,21,22]
OP insecticides	1.6, 1.3–2.0	15.1%	[6,10,22]
Lindane	1.5, 1.2–1.9	0.0%	[5,13,21]
Only papers that	report results from studies	conducted in the L	United States
2,4–D	1.8, 1.0–3.1	76.6%	[1,6,9,20]
Amide herbicides	1.4, 0.8–2.3	43.2%	[1,2,22]
Glyphosate	1.5, 0.8–2.8	58.5%	[3,24]
Phenoxy herbicides	1.3, 1.0–1.7	27.1%	[1,2,8,22]
Trifluralin	0.9, 0.6–1.3	0.0%	[3,20,22]
Triazine herbicides	1.4, 0.9–2.2	47.3%	[1,2,22]
Aldrin	0.5, 0.4–0.8	0.0%	[3,21]
Carbamate insecticides	1.6, 1.1–2.4	0.0%	[22,23]
Chlordane	1.1, 0.7–2.0	55.0%	[3,8,21]
DDT	1.2, 0.9–1.7	44.8%	[8,12,21]

**Table S4.** Results of the sensitivity analysis of the effects of geographic region on the meta-analytic relative risk estimates of association between non Hodgkin lymphoma and occupational exposure to agricultural pesticides

\_

Chemical	Meta risk ratio estimate, 95% CI	$I^2$	Papers contributing
Only papers that	report results from studies c	onducted in the Ur	nited States
Diazinon	1.6, 1.2–2.2	0.0%	[10,20]
Lindane	1.4, 1.1–1.9	0.0%	[13,21]
Malathion	1.6, 1.3–2.1	0.0%	[10,20]
OC insecticides	1.2, 0.8–1.7	47.5%	[1,21,22]
OP insecticides	1.5, 1.2–1.8	0.0%	[10,22]
Only papers that	t report results from studies	conducted in Euro	pean countries
Glyphosate	1.7, 1.0–3.1	42.8%	[4,15,16]
Phenoxy herbicides	1.6, 1.2–2.1	29.1%	[4,15–19]
MCPA	1.9, 0.9–3.8	64.8%	[4,15,19]
Only papers that	t report results from studies	conducted in Swed	len
Glyphosate	2.2, 1.3–3.8	0.0%	[4,15]
MCPA	2.7, 1.6-4.4	0.0%	[4,15]
Phenoxy herbicides	1.9, 1.4–2.4	0.0%	[4,15,17,18]
DDT	1.3, 1.0–1.7	0.0%	[4,15,18]

MCPA, 2-methyl-4-chlorophenoxyacetic acid; NHL, OC, Organochlorine; OP; Organophosphorus

# Case 3:16-md-02741-VC Document 651-5 Filed 10/28/17 Page 78 of 82

# Int. J. Environ. Res. Public Health 2014, 11

**Table S5.** Results of the sensitivity analysis of the effects of control source on the meta– analytic relative risk estimates of association between non–Hodgkin lymphoma and occupational exposure to agricultural pesticides, with contributing estimates restricted to those from population–based case–control studies.

Chemical	Meta risk ratio estimate, 95% CI	I <sup>2</sup>	Papers contributing	
HERBICIDES				
Amide herbicides	1.4, 0.8–2.3	43.2%	[1,2,22]	
Glyphosate	1.7, 1.2–2.6	39.0%	[3,4,5,15]	
Phenoxy herbicides	1.5, 1.2–1.7	20.7%	[1,2,4,6,8,15,17-19,22]	
Triazine herbicides	1.4, 0.9–2.2	47.3%	[1,2,22]	
INSECTICIDES				
Organochlorine insecticides	1.2, 1.0–1.5	24.7%	[1,6,21,22]	
Organophosphate insecticides	1.6, 1.4–1.8	0.0%	[1,6,10,22]	

S11

**Table S6.** Results of the sensitivity analysis of the effects of paper contributing on the meta– analytic relative risk estimates of association between non–Hodgkin lymphoma and occupational exposure to agricultural pesticides.

Chemical Meta estimate, 95% CI		I <sup>2</sup>	Change	Papers contributing
HERBICIDES				
Alachlor	0.9, 0.6–1.5	69.7%	Use Cantor 1992 [1] instead of De Roos 2003 [3]	[1,25]
Glyphosate	1.3, 1.0–1.7	18.2%	Use Cantor 1992 [1] instead of De Roos 2003 [3]	[1,24]
2,4–D	1.3, 0.8-2.1	82.5%	Use De Roos 2003 [3] instead of Cantor 1992 [1] and Zahm 1990 [9]	[3,6,19,20]
Carbamate herbicides	1.2, 0.5-2.6	24.8%	Use Cantor 1992 [1] and Hoar 1986 [2] instead of Zheng 2001 [11]	[1,2,16,22]
Trifluralin	1.1, 0.7–1.8	40.0%	Use Cantor 1992 [1] and Hoar 1986 [2] instead of De Roos 2003[3]	[1,2,5,20,22]
INSECTICIDES				
OP insecticides	1.7, 1.4–2.0	0.0%	Use Cantor 1992 [1] instead of Waddell 2001 [10]	[1,6,16,22]
Diazinon	1.5, 1.1–2.1	0.0%	Use Cantor 1992 [1] instead of Waddell 2001 [10]	[1,3,5,20]
Diazinon	1.7, 1.2–2.4	0.0%	Use De Roos 2003 [3] instead of Cantor 1992 [1] and instead of Waddell 2001 [10]	[3,5,20]
Dimethoate	1.2, 0.7–2.0	0.0%	Use De Roos 2003 [3] instead of Waddell 2001 [10]	[3,5]
Malathion	1.7, 1.3–2.2	13.5%	Use Cantor 1992 [1] (use of malathion on animals) instead of Waddell 2001 [10] or De Roos 2003 [3]	[1,6,20]
Malathion	1.8, 1.4–2.4	0.0%	Use Cantor 1992 [1] (use of malathion on crops) instead of Waddell 2001 [10] or De Roos 2003 [3]	[1,6,20]
Malathion	1.6, 1.2–2.3	37.2%	Use De Roos 2003 [3] instead of Waddell 2001 [10] and Cantor 1992 [1]	[3,6,20]
Carbaryl	1.9, 1.3-2.9	0.0%	Use Cantor 1992 [1] instead of Zheng 2001 [11]	[1,5]
Carbaryl	1.5, 0.7-3.1	64.7%	Use De Roos 2003 [3] instead of Cantor 1992 [1] or Zheng 2001 [11]	[3,5]
Carbofuran	1.1, 0.7–1.8	0.0%	Use Cantor 1992 [1] instead of Zheng 2001 [11]	[1,5]

Table S6. Cont.

Chemical	Meta estimate, 95% CI	$\mathbf{I}^2$	Change	Papers contributing
Carbofuran	1.1, 0.6–2.0	23.0%	Use De Roos 2003 [3] instead of Cantor 1992 [1] or Zheng 2001 [11]	[3,5]
DDT	1.3, 1.1–1. 5	0.0%	Use Cantor 1992 [1] (use of DDT on animals) instead of Baris 1998 [12]	[1,4,6,8,15,18,21]
DDT	1.3, 1.2–1.6	9.1%	Use Cantor 1992 [1] (use of DDT on crops) instead of Baris 1998 [12]	[1,4,6,8,15,18,21]
Methoxychlor	1.0, 0.8–1.4	0.0%	Use Cantor 1992 [1] instead of De Roos 2003 [3]	[1,5]
Aldrin	1.3, 0.5-2.9	80.2%	Use Cantor 1992 [1] instead of De Roos 2003 [3]	[1,5,21]
Chlordane	1.2, 0.8–1.7	48.7%	Use Cantor 1992 [1] (Use of chlordane on animals) instead of De Roos 2003 [3]	[1,5,8,21]
Chlordane	1.1, 0.8–1.7	42.1%	Use Cantor 1992 [1] (Use of chlordane on crops) instead of De Roos 2003 [3]	[1,5,8,21]
Dieldrin	1.0, 0.4-2.2	50.8%	Use Cantor 1992 [1] instead of De Roos 2003[3]	[1,21]
Heptachlor	1.0, 0.7–1.7	20.5%	Use Cantor 1992 [1] instead of De Roos 2003[3]	[1,21]
Lindane	1.62, 1.16–2.27	30.6%	Use Cantor 1992 [1] (use of lindane on animals) instead of Blair 1998 [13] and De Roos 2003 [3]	[1,5,14,21]
Lindane	1.85, 1.27–2.69	23.30 %	Use Cantor 1992 [1] (use of lindane on crops) instead of Blair 1998 [13]and De Roos 2003 [3]	[1,5,14,21]
Lindane	1.62, 1.08–2.41	39.20 %	Use De Roos 2003 [3] instead of Cantor 1992 [1] or Blair 1998 [13]	[3,5,14,21]
Toxaphene	1.25, 0.72–2.19	23.50 %	Use Cantor 1992 [1] (use of toxaphene on animals) instead of De Roos 2003 [3]	[1,20,21]
Toxaphene	1.50, 0.96–2.33	0.00%	Use Cantor 1992 [1] (use of toxaphene on crops) instead of De Roos 2003 [3]	[1,20,21]

2,4–D, 2,4–Dichlorophenoxyacetic Notes: NHL, OC, Organochlorine; OP; Organophosphorus. S13

# References

- Cantor, K.P.; Blair, A.; Everett, G.; Gibson, R.; Burmeister, L.F.; Brown, L.M.; Schuman, L.; Dick, F.R. Pesticides and other agricultural risk factors for non-Hodgkin's lymphoma among men in Iowa and Minnesota. *Cancer Res.* 1992, 52, 2447–2455.
- Hoar, S.K.; Blair, A.; Holmes, F.F.; Boysen, C.D.; Robel, R.J.; Hoover, R.; Fraumeni, J.F., Jr. Agricultural herbicide use and risk of lymphoma and soft-tissue sarcoma. JAMA 1986, 256, 1141-1147.
- De Roos, A.J.; Zahm, S.H.; Cantor, K.P.; Weisenburger, D.D.; Holmes, F.F.; Burmeister, L.F.; Blair, A. Integrative assessment of multiple pesticides as risk factors for non-Hodgkin's lymphoma among men. Occup. Environ. Med. 2003, 60, doi:10.1136/oem.60.9.el1.
- Hardell, L.; Eriksson, M.; Nordstrom, M. Exposure to pesticides as risk factor for non-Hodgkin's lymphoma and hairy cell leukemia: Pooled analysis of two Swedish case-control studies. *Leuk. Lymphoma* 2002, 43, 1043–1049.
- McDuffie, H.H.; Pahwa, P.; McLaughlin, J.R.; Spinelli, J.J.; Fincham, S.; Dosman, J.A.; Robson, D.; Skinnider, L.F.; Choi, N.W. Non-Hodgkin's lymphoma and specific pesticide exposures in men: Cross-Canada study of pesticides and health. *Cancer Epidemiol. Biomark. Prev.* 2001, 10, 1155–1163.
- Pahwa, M.; Harris, S.A.; Hohenadel, K.; McLaughlin, J.R.; Spinelli, J.J.; Pahwa, P.; Dosman, J.A.; Blair, A. Pesticide use, immunologic conditions, and risk of non-Hodgkin lymphoma in Canadian men in six provinces. *Int. J. Cancer* 2012, *131*, 2650–2659.
- Pearce, N.E.; Sheppard, R.A.; Smith, A.H.; Teague, C.A. Non-Hodgkin's lymphoma and farming: An expanded case-control study. *Int. J. Cancer* 1987, 39, 155–161.
- Woods, J.S.; Polissar, L.; Severson, R.K.; Heuser, L.S.; Kulander, B.G. Soft tissue sarcoma and non-Hodgkin's lymphoma in relation to phenoxyherbicide and chlorinated phenol exposure in western Washington. J. Natl. Cancer Inst. 1987, 78, 899–910
- Zahm, S.H.; Weisenburger, D.D.; Babbitt, P.A.; Saal, R.C.; Vaught, J.B.; Cantor, K.P.; Blair, A. A case-control study of non-Hodgkin's lymphoma and the herbicide 2,4-dichlorophenoxyacetic acid (2,4-D) in eastern Nebraska. *Epidemiology* 1990, 1, 349–356.
- Waddell, B.L.; Zahm, S.H.; Baris, D.; Weisenburger, D.D.; Holmes, F.; Burmeister, L.F.; Cantor, K.P.; Blair, A. Agricultural use of organophosphate pesticides and the risk of non-Hodgkin's lymphoma among male farmers (United States). *Cancer Cause. Control* 2001, 12, 509–517.
- Zheng, T.; Zahm, S.H.; Cantor, K.P.; Weisenburger, D.D.; Zhang, Y.; Blair, A. Agricultural exposure to carbamate pesticides and risk of non-Hodgkin lymphoma. J. Occup. Environ. Med. 2001, 43, 641-649.
- Baris, D.; Zahm, S.H.; Cantor, K.P.; Blair, A. Agricultural use of DDT and risk of non-Hodgkin's lymphoma: Pooled analysis of three case-control studies in the United States. *Occup. Environ. Med.* 1998, 55, 522–527.
- Blair, A.; Cantor, K.P.; Zahm, S.H. Non-hodgkin's lymphoma and agricultural use of the insecticide lindane. *Amer. J. Ind. Med.* 1998, 33, 82–87.
- Rafnsson, V. Risk of non-Hodgkin's lymphoma and exposure to hexachlorocyclohexane, a nested case-control study. *Eur. J. Cancer* 2006, 42, 2781–2785.

1. X . I. B.

- Eriksson, M.; Hardell, L.; Carlberg, M.; Akerman, M. Pesticide exposure as risk factor for non-Hodgkin lymphoma including histopathological subgroup analysis. *Int. J. Cancer* 2008, *123*, 1657–1663.
- Orsi, L.; Delabre, L.; Monnereau, A.; Delval, P.; Berthou, C.; Fenaux, P.; Marit, G.; Soubeyran, P.; Huguet, F.; Milpied, N.; *et al.* Occupational exposure to pesticides and lymphoid neoplasms among men: Results of a French case-control study. *Occup. Environ. Med.* 2009, *66*, 291–298.
- Persson, B.; Dahlander, A.M.; Fredriksson, M.; Brage, H.N.; Ohlson, C.G.; Axelson, O. Malignant lymphomas and occupational exposures. *Brit. J. Ind. Med.* 1989, 46, 516–520.
- Persson, B.; Fredriksson, M.; Olsen, K.; Boeryd, B.; Axelson, O. Some occupational exposures as risk factors for malignant lymphomas. *Cancer* 1993, 72, 1773–1778.
- Miligi, L.; Costantini, A.S.; Veraldi, A.; Benvenuti, A.; Vineis, P. Cancer and pesticides: An overview and some results of the Italian Multicenter case-control study on hematolymphopoietic malignancies. In *Living in a Chemical World: Framing the Future in Light of the Past*; Blackwell Publishing: Oxford, UK, 2006; Volume 1076, pp. 366–377.
- Mills, P.K.; Yang, R.; Riordan, D. Lymphohematopoietic cancers in the United Farm Workers of America (UFW), 1988–2001. Cancer Cause. Control 2005, 16, 823–830.
- Purdue, M.P.; Hoppin, J.A.; Blair, A.; Dosemeci, M.; Alavanja, M.C. Occupational exposure to organochlorine insecticides and cancer incidence in the Agricultural Health Study. *Int. J. Cancer* 2007, 120, 642–649.
- Zahm, S.H.; Weisenburger, D.D.; Saal, R.C.; Vaught, J.B.; Babbitt, P.A.; Blair, A. The role of agricultural pesticide use in the development of non-Hodgkin's lymphoma in women. *Arch. Environ. Health* 1993, 48, 353–358.
- Zahm, S.H.; Weisenburger, D.D.; Cantor, K.P.; Holmes, F.F.; Blair, A. Role of the herbicide atrazine in the development of non-Hodgkin's lymphoma. *Scand. J. Work Environ. Health* 1993, 19, 108–114.
- De Roos, A.J.; Blair, A.; Rusiecki, J.A.; Hoppin, J.A.; Svec, M.; Dosemeci, M.; Sandler, D.P.; Alavanja, M.C. Cancer incidence among glyphosate-exposed pesticide applicators in the Agricultural Health Study. *Environ. Health Perspect.* 2005, 113, 49-54.
- Lee, W.J.; Hoppin, J.A.; Blair, A.; Lubin, J.H.; Dosemeci, M.; Sandler, D.P.; Alavanja, M.C. Cancer incidence among pesticide applicators exposed to alachlor in the agricultural health study. *Amer. J. Epidemiol.* 2004, 159, 373–380.

© 2014 by the authors; licensee MDPI, Basel, Switzerland. This article is an open access article distributed under the terms and conditions of the Creative Commons Attribution license (http://creativecommons.org/licenses/by/3.0/).